### SUPPLEMENTAL BOARD BOOK OF December 9, 2021



Leo Vasquez III, Chair Paul Braden, Vice-Chair Sharon Thomason, Member Ajay Thomas, Member Brandon Batch, Member Kenny Marchant, Member

#### TEXAS DEPARTMENT OF HOUSING AND COMMUNITY AFFAIRS GOVERNING BOARD MEETING

#### A G E N D A 9:00 AM December 9, 2021

John H. Regan Building, JHR 140 1400 Congress Ave Austin, Texas 78701

CALL TO ORDER ROLL CALL CERTIFICATION OF QUORUM

Leo Vasquez, Chair

Pledge of Allegiance - I pledge allegiance to the flag of the United States of America, and to the republic for which it stands, one nation under God, indivisible, with liberty and justice for all.

Texas Allegiance - Honor the Texas flag; I pledge allegiance to thee, Texas, one state under God, one and indivisible.

Resolution recognizing December 21, 2021, as National Homeless Persons' Memorial Day

#### **CONSENT AGENDA**

Items on the Consent Agenda may be removed at the request of any Board member and considered at another appropriate time on this agenda. Placement on the Consent Agenda does not limit the possibility of any presentation, discussion or approval at this meeting. Under no circumstances does the Consent Agenda alter any requirements under Chapter 551 of the Tex. Gov't Code, Texas Open Meetings Act. Action may be taken on any item on this agenda, regardless of how designated.

	ITEM 1: APP EXECUTIVE	ROVAL OF THE FOLLOWING ITEMS PRESENTED IN THE	BOARD MATERIALS:	
a)	Presentation, discussion, and possible action on Board meeting minutes summary for November 10, 2021		<b>Beau Eccles</b> Board Secretary	
	ASSET MAN			
b)	Presentation, discussion, and possible action regarding a Material Amendment to the Housing Tax Credit Application			Rosalio Banuelos Director of Asset Management
	18018	Columbia Renaissance Square II Senior	Fort Worth	
	20077	Lockwood South	Houston	
	20419	Woodway Village Apartments	Austin	
	20449	EMLI at Pecan Creek	Aubrey	
	BOND FINA	ANCE .		

c) Presentation, discussion, and possible action on Inducement Resolution No. 22-011 for Multifamily Housing Revenue Bonds Regarding Authorization for Filing Applications for Private Activity Bond Authority for The Reserves (#22605) in Seagoville Teresa Morales Director of Multifamily Bonds

This will be an open, public meeting conducted under Tex. Gov't Code, chapter 551, without COVID-19 emergency waivers. There will not be a remote online or telephone option for public participation. The meeting, however, will be streamed online for public viewing. Masks will be available for members of the public who wish to attend this public meeting.

- d) Presentation, discussion, and possible action on Resolution No. 22-012 authorizing the filing of one or more applications for reservation with the Texas Bond Review Board with respect to qualified mortgage bonds, authorizing state debt application, and containing other provisions relating to the subject RULES
- Presentation, discussion, and possible action on an order adopting the amendment of 10 TAC Chapter 1, Subchapter A, General Policies and Procedures, §1.3, Sick Leave Pool; and an order directing its publication in the Texas Register
- f) Presentation, discussion, and possible action on an order adopting the repeal of 10 TAC Chapter 5, Section 8 Housing Choice Voucher Program, §5.801, Project Access Initiative; adopting new 10 TAC Chapter 5, Section 8 Housing Choice Voucher Program, §5.801, Project Access Initiative; and directing their publication in the Texas Register
- g) Presentation, discussion, and possible action on the draft 2022 State of Texas Low Income Housing Plan and Annual Report; proposed repeal of 10 TAC Chapter 1, Subchapter A, General Policies and Procedures, §1.23 concerning State of Texas Low Income Housing Plan and Annual Report; proposed new 10 TAC Chapter 1, Subchapter A, General Policies and Procedures, §1.23 concerning State of Texas Low Income Housing Plan and Annual Report; and directing their publication for public comment in the Texas Register
- Presentation, discussion, and possible action on an order proposing the repeal of 10 TAC Chapter 27, Texas First Time Homebuyer Program Rule; proposing new 10 TAC Chapter 27, Texas First Time Homebuyer Program Rule; and directing their publication for public comment in the Texas Register
- Presentation, discussion, and possible action on an order proposing the repeal of 10 TAC Chapter 28, Taxable Mortgage Program; proposing new 10 TAC Chapter 28, Taxable Mortgage Program; and directing their publication for public comment in the Texas Register
- j) Presentation, discussion, and possible action on an order adopting new 10 TAC Chapter 20, Single Family Programs Umbrella Rule, and directing its publication for adoption in the Texas Register
- Presentation, discussion, and possible action on an order adopting new 10 TAC Chapter 21, Minimum Energy Efficiency Requirements for Single Family Construction Activities, and directing their publication for adoption in the Texas Register
- Presentation, discussion, and possible action on an order adopting new 10 TAC Chapter 24, Texas Bootstrap Loan Program Rule, and directing its publication for adoption in the Texas Register
- m) Presentation, discussion, and possible action on an order adopting new 10 TAC Chapter 25, Colonia Self-Help Center Rule, and directing its publication for adoption in the Texas Register
- Presentation, discussion, and possible action on an order adopting new 10 TAC Chapter 26, Texas Housing Trust Fund Rule, and directing its publication for adoption in the Texas Register
   MULTIFAMILY FINANCE
- o) Presentation, discussion, and possible action regarding a waiver of 10 TAC §11.101(b)(8)(B) relating to visitability requirements associated with Franklin Place (#21468) and Mesa Place (#21469)
- p) Presentation, discussion, and possible action regarding the approval for publication in the Texas Register of the 2022-1 Multifamily Direct Loan Notice of Funding Availability

Monica Galuski Director of Bond Finance

Brooke Boston Deputy Director of Programs

**Elizabeth Yevich** Director Housing Resource Center

Monica Galuski Director of Bond Finance

Abigail Versyp Director of Single Family and Homeless Programs

> Teresa Morales Director of Multifamily Bonds

Charlotte Flickinger Multifamily Direct Loan Manager Report on the outcomes of the HUD Fair Housing Initiatives Program Grant Unencumbered Fund Balances and Transfers to the Housing Trust Fund Executive Session: the Chair may call an Executive Session at this point in the agenda

in accordance with the below-cited provisions<sup>1</sup> **ITEM 3: EXECUTIVE Executive Director's Report** 

**ITEM 4: INTERNAL AUDIT** 

a) Report on the meeting of the Internal Audit and Finance Committee

b) Presentation, discussion, and possible approval of the Annual Internal Audit Plan for Fiscal Year 2022

**ITEM 5: HOME AMERICAN RESCUE PLAN** Presentation, discussion and possible action on approval of a Draft HOME-ARP Plan to be released for public comment and to release Notices of Funding Availability after Plan acceptance **ITEM 6: BOND FINANCE** 

Jeff Pender **Deputy General** Counsel

Cody Campbell

**Michael De Young** 

**Community Affairs** 

Programs

Director of

Director of Multifamily

**Cathy Gutierrez** Director of Texas Homeownership

Michael Lyttle Director of External Affairs **Brooke Boston Deputy Director** of Programs **Elizabeth Yevich Director Housing Resource Center** Joe Guevara **Director of Financial** Administration

> Leo Vasquez Chair

**Bobby Wilkinson** Executive Director, TDHCA

> Ajay Thomas Chair of Audit and Finance Committee Mark Scott Director of Internal Audit

> > Naomi Cantu Director of HOME ARP

r) Presentation, discussion, and possible action to adopt the 2022 Multifamily Programs Application Procedures Manual

**COMMUNITY AFFAIRS** 

Presentation, discussion, and possible action regarding authorization to release a s) Notice of Funding Availability for 2022 Community Services Block Grant Discretionary funds for education and employment initiatives for Native American and migrant seasonal farm worker populations

LEGAL

- Presentation, discussion, and possible action regarding the adoption of an Agreed Final t) Order concerning related properties Villa Elaina (HTF 853338 / CMTS 4210) and The Cornerstone (HTF 1000358 / CMTS 4319)
- u) Presentation, discussion, and possible action regarding the adoption of an Agreed Final Order concerning Mission Pointe Club f/k/a Country Villa (HTC 91040 / CMTS 958) **TEXAS HOMEOWNERSHIP**
- v) Presentation, discussion, and possible action on the Participating Lender List for the Single Family Mortgage Loan and Mortgage Credit Certificate Programs

#### CONSENT AGENDA REPORT ITEMS

ITEM 2: THE BOARD ACCEPTS THE FOLLOWING REPORTS:

- a) Media Analysis and Outreach Report (October 2021)
- b) Report on Activities Related to the Department's Response to COVID-19 Pandemic
- c)
- d) Report on the Draft Computation of Housing Finance Division Total and

**ACTION ITEMS** 

<sup>1</sup> Note: the Chair is not restricted by this item, and may call for an Executive Session at any time during the posted meeting.

q) Presentation, discussion, and possible action regarding a Material Amendment of the Housing Tax Credit Application for The Palms at Blucher Park (HTC #21186)

- a) Presentation, discussion, and possible action on Resolution No. 22-013 authorizing the issuance, sale and delivery of Texas Department of Housing and Community Affairs Residential Mortgage Revenue Bonds, Series 2022A, approving the form and substance of related documents, authorizing the execution of documents and instruments necessary or convenient to carry out the purposes of this resolution, and containing other provisions relating to the subject
- b) Quarterly report relating to staff-issued Determination Notices for 2021 Noncompetitive 4% Housing Tax Credit applications and summary of year-end activity

#### ITEM 7: HOMEOWNER ASSISTANCE FUND

Presentation, discussion, and possible action on delegation of authority to the Department's Executive Director or designee to make up to \$8.5 million in awards to eligible organizations to provide outreach and application intake assistance for the Homeowner Assistance Fund

#### **ITEM 8: MULTIFAMILY FINANCE**

- a) Presentation, discussion, and possible action on a waiver of certain amenity requirements in 10 TAC §11.101(b)(4) (Commons at St. Anthony's Application #20042 (HTC) and #21506 (MFDL))
- b) Presentation, discussion, and possible action on timely filed appeal of allocation procedures for 2022 supplemental Housing Tax Credits
- c) Presentation, discussion, and possible action regarding an award from the Multifamily Direct Loan (MFDL) 2021-1 Notice of Funding Availability (NOFA), as amended

#### 21515 Southton Apartments

- d) Presentation, discussion, and possible action regarding awards from the Multifamily Direct Loan (MFDL) 2021-3 Notice of Funding Availability (NOFA), as amended
  - 21502 Lockwood South
  - 21510 Avanti at Viking Hills
  - 21512 Dallas Stemmons
  - 21521 Palladium W. Francis

#### **ITEM 9: COMMUNITY AFFAIRS**

- a) Presentation, discussion, and possible action regarding the adoption of a final order concerning termination of CEAP and CSBG funding and contracts, and CEAP Provider and CSBG Eligible Entity status, of Galveston County Community Action Council, Inc. (SOAH Docket #332-21-2743.HCA)
- b) Presentation, discussion, and possible action on the selection of subrecipients to administer the Low Income Home Energy Assistance Program Comprehensive Energy Assistance Program in Brazoria, Fort Bend, Galveston, and Wharton counties (the service area previously served by Galveston County Community Action Council, Inc.)
- c) Presentation, discussion, and possible action regarding authorization to proceed with the procurement of a statewide weatherization provider to support the Weatherization Assistance Program in the provision of home weatherization assistance to low income Texans, and authorization, if necessary, to amend the 2021 DOE WAP State Plan and the 2022 LIHEAP State Plan to effectuate the procurement of a statewide WAP provider and submit such amended Plans to the U.S. Department of Energy and U.S. Department of Health and Human Services
- d) Presentation, discussion, and possible action regarding authorization to proceed with the procurement of a statewide Community Energy Assistance Program and Low

Monica Galuski Director of Bond Finance

Teresa Morales Director of Multifamily Bonds

> Monica Galuski Director of Bond Finance

Cody Campbell Director of Multifamily Programs

> Charlotte Flickinger Multifamily Direct Loan Manager

Michael De Young Director of Community Affairs Income Household Water Assistance Program provider to support subrecipients in the provision of utility assistance to low income Texans, and authorization to amend the 2022 LIHEAP State Plan and the LIHWAP State Plan to effectuate the procurement of a statewide CEAP and LIHWAP provider and submit such amended Plans to the U.S. Department of Health and Human Services

#### PUBLIC COMMENT ON MATTERS OTHER THAN ITEMS FOR WHICH THERE WERE POSTED AGENDA ITEMS

The Board may go into Executive Session Pursuant to Tex. Gov't Code §551.074 for the purposes of discussing personnel matters including to deliberate the appointment, employment, evaluation, reassignment, duties, discipline, or dismissal of a public officer or employee;

Pursuant to Tex. Gov't Code §551.071(1) to seek the advice of its attorney about pending or contemplated litigation or a settlement offer;

Pursuant to Tex. Gov't Code §551.071(2) for the purpose of seeking the advice of its attorney about a matter in which the duty of the attorney to the governmental body under the Texas Disciplinary Rules of Professional Conduct of the State Bar of Texas clearly conflicts with Tex. Gov't Code Chapter 551; including seeking legal advice in connection with a posted agenda item;

Pursuant to Tex. Gov't Code §551.072 to deliberate the possible purchase, sale, exchange, or lease of real estate because it would have a material detrimental effect on the Department's ability to negotiate with a third person; and/or

Pursuant to Tex. Gov't Code §2306.039(c) the Department's internal auditor, fraud prevention coordinator or ethics advisor may meet in an executive session of the Board to discuss issues related to fraud, waste or abuse.

#### OPEN SESSION

If there is an Executive Session, the Board will reconvene in Open Session. Except as specifically authorized by applicable law, the Board may not take any actions in Executive Session.

#### ADJOURN

To access this agenda and details on each agenda item in the board book, please visit our website at <u>www.tdhca.state.tx.us</u> or contact Michael Lyttle, 512-475-4542, TDHCA, 221 East 11<sup>th</sup> Street, Austin, Texas 78701, and request the information. If you would like to follow actions taken by the Governing Board during this meeting, please follow TDHCA account (@tdhca) on Twitter.

Individuals who require auxiliary aids, services or sign language interpreters for this meeting should contact Nancy Dennis, at 512-475-3959 or Relay Texas at 1-800-735-2989, at least five days before the meeting so that appropriate arrangements can be made. Non-English speaking individuals who require interpreters for this meeting should contact Kathleen Vale Castillo, 512-475-4144, at least five days before the meeting so that appropriate arrangements can be made.

Personas que hablan español y requieren un intérprete, favor de llamar a Kathleen Vale Castillo, al siguiente número 512-475-4144 por lo menos cinco días antes de la junta para hacer los preparativos apropiados.

# 1p

#### **BOARD ACTION REQUEST**

#### MULTIFAMILY FINANCE DIVISION

#### DECEMBER 09, 2021

Presentation, discussion, and possible action regarding the approval for publication in the *Texas Register* of the 2021-1 Multifamily Direct Loan Notice of Funding Availability

#### **RECOMMENDED ACTION**

**WHEREAS**, the Department has approximately \$24,517,494 in Program Year 2020 and 2021 HOME funds available;

**WHEREAS**, from the available HOME funds, the Department has reserved \$5,528,841 in Community Housing Development Organization (CHDO) funds for multifamily activities;

**WHEREAS**, the Department has approximately \$16,802,481 of National Housing Trust Fund (NHTF) remaining from Fiscal Year 2021;

**WHEREAS**, staff recommends prioritizing all of these available funds in this 2022-1 NOFA in a manner that will allow the Department to meet various priorities, commitment and expenditure deadlines; and

WHEREAS, in order to make any additional funds available to Applicants of the 2022-1 NOFA as quickly as possible, staff recommends that the Executive Director or designee be authorized to amend this NOFA to add funds from the federal sources described for each Set-Aside or state sources eligibly allowed to be used for such activities as described, without further Board approval, however, with all proper public notifications made, and reporting those actions to the Board at the next regularly scheduled meeting;

#### NOW, therefore, it is hereby

**RESOLVED**, the Executive Director is authorized to amend to add funds to the 2022-1 NOFA without further Board approval, from the federal sources described for each Set-Aside or other state sources eligibly allowed to be used for such activity; however, all required notifications must be made and such action will be reported to the Board at the next regularly scheduled Board meeting; and any conforming citation corrections must be made upon adoption of the 2022 Texas Administrative Code rules in Chapter 10 and Chapter 13;

**FURTHER RESOLVED,** that \$24,517,494 in HOME funds, and \$16,802,481 in NHTF will be made available for Applicants through this 2022-1 NOFA;

**FURTHER RESOLVED**, that funds made available through this 2022-1 NOFA will ensure that the Department awards an appropriate amount of HOME funds to CHDOs, and serve other Department priorities as described in 10 TAC Chapter 13 and the 2022-1 NOFA; and

**FURTHER RESOLVED**, the Executive Director and staff as designated by the Executive Director are authorized, empowered, and directed, for and on behalf of the Department to execute such documents, instruments and writings and perform such acts and deeds as may be necessary to effectuate the foregoing.

#### BACKGROUND

The 2022-1 NOFA announces the availability of Multifamily Direct Loan funds for Applications received between February 7, 2022, and October 14, 2022 (if sufficient funds remain). The funds in the NOFA are inclusive of HOME Program Income, the 2020 and 2021 Program Year HOME allocation, and remaining 2020 and 2021 Program Year NHTF allocation.

The CHDO Set-Aside includes **\$5,528,841** in HOME funds until March 31, 2022. Up to \$150,000 of HOME funds in the General set-aside may be awarded as CHDO Operating Expense Grants for up to two Applications submitted under the CHDO Set-Aside. All **\$24,517,494** in HOME will be subject to the Regional Allocation Formula from February 7, 2022, to March 9, 2022, and then available statewide within the CHDO, General/Soft Repayment and COVID Impact Set-Asides.

The General/Soft Repayment Set-Aside combines two previous set-asides and provides a range of payment options. It will include \$20,046,335 of HOME and \$16,802,481 of NHTF. To achieve statewide coverage, HOME funds will be available in areas without another HOME Participating Jurisdiction, while NHTF will be available within other HOME Participating Jurisdictions.

The COVID Impact Set-Aside will include \$10,000,000 of HOME, and is available statewide to 2020 or 2021 HTC or MFDL awardees experiencing unforeseen construction cost increases and require gap financing to proceed.

These loan structures are available for all funds and in all set-asides: fully amortizing, partially amortizing, or surplus cash flow, the latter of which is required and only available for transactions layered with a HUD/FHA-insured loan. A fourth, deferred forgivable option is only available to Supportive Housing Applications, as defined at 10 TAC §11.1(d)(126).

TDHCA does not have an agreement with FHA on the form of subordination agreement and rider for MFDL programs, so is suspending processing of these transactions until an agreement is

reached. If and when agreement is reached, Applications will be accepted and assigned an Application Acceptance Date in accordance with the process set forth in the NOFA.

All Applications awarded under this NOFA will be subject to the requirements of 10 TAC Chapters 1, 2, and 13 – the Multifamily Direct Loan rule – and applicable sections of 10 TAC Chapter 11, the Qualified Allocation Plan. Applications layered with 9% Housing Tax Credits will be further required to meet Competitive HTC criteria set forth in 10 TAC Chapter 11. Applications layered with Private Activity Bond financing will also be subject to provisions of Chapter 12.



#### TEXAS DEPARTMENT OF HOUSING AND COMMUNITY AFFAIRS MULTIFAMILY DIRECT LOAN 2022-1 NOTICE OF FUNDING AVAILABILITY (NOFA) ANNUAL NOFA

(1) Summary. The Texas Department of Housing and Community Affairs (the Department) announces the availability of \$24,517,494<sup>1</sup> in HOME Investment Partnerships Program (HOME)<sup>2</sup> and \$16,802,481<sup>3</sup> of national Housing Trust Fund (NHTF)<sup>4</sup> funding for the development of affordable multifamily rental housing for low-income Texans. Applicants under the 2022-1 NOFA will be accepted from December 10, 2021, through October 14, 2022 (if sufficient funds remain). The availability and use of these funds are subject to the following rules, as applicable:

#### a. <u>Texas Administrative Code</u>

10 TAC Chapter 1 (Administration) 10 TAC Chapter 2 (Enforcement) 10 TAC Chapter 10 (Uniform Multifamily Rules) 10 TAC Chapter 11 (Qualified Allocation Plan) 10 TAC Chapter 12 (Multifamily Housing Revenue Bonds) 10 TAC Chapter 13 (Multifamily Direct Loan Rule) http://texreg.sos.state.tx.us/public/readtac\$ext.ViewTAC?tac\_view=3&ti=10&pt=1

**b.** <u>Texas Government Code</u>

Tex. Gov't. Code Chapter 2306 http://www.statutes.legis.state.tx.us/Docs/GV/htm/GV.2306.htm

<sup>&</sup>lt;sup>1</sup> 21-3 NOFA still open, number subject to JW confirmation and addition of new HOME funds.

<sup>&</sup>lt;sup>2</sup> Except in the COVID-impact Set-Aside, HOME funds under this NOFA may only be awarded to Applications with Development sites in non-Participating Jurisdictions.

<sup>&</sup>lt;sup>3</sup> 21-3 NOFA still open, number subject to revision 12/2.

<sup>&</sup>lt;sup>4</sup> NHTF funds under this NOFA are subject to federal Commitment deadlines, and the Board may require a Contract Execution Deadline to enable the Department to meet these federal Commitments regardless of any other time period listed in the Texas Administrative Code. Failure to meet that Contract Execution Deadline, could result in the Applicant having the award reduced in whole or in part.

- C. U.S. Department of Housing and Urban Development (HUD) Program Regulations 24 CFR Part 92 (HOME Investment Partnerships Program Final Rule) 24 CFR Part 93 (Housing Trust Fund Interim Rule)
- d. Fair Housing

Federal Fair Housing Act, 42 U.S.C. 3601-19. https://www.tdhca.state.tx.us/fair-housing/index.htm

e. Other Federal laws and regulations may that apply depending on funding source:

#### Environmental Compliance

All federal sources must have some type of environmental review in accordance with 24 CFR Part 93 or 24 CFR Part 58 as applicable. https://www.tdhca.state.tx.us/program-services/environmental/index.htm

#### Minimizing Resident Displacement

All federal sources must follow the Uniform Relocation Assistance and Real Property Acquisition Policies Act of 1970; HOME must follow Section 104(d) of Housing and Community Development Act of 1974; and all federal sources must follow the HUD Handbook 1378.

https://www.tdhca.state.tx.us/program-services/ura/index.htm

#### Labor Standards

HOME funds are regulated by Davis-Bacon and Related Labor Acts (40 U.S.C. §3141-3144 and 3146-3148, 24 CFR §92.354, and HUD Handbook Federal Labor Standards Compliance in Housing and Community Development Programs).

https://www.tdhca.state.tx.us/program-services/davis-bacon/index.htm

#### **Employment Opportunities**

HOME and NHTF require compliance with 24 CFR Part 135 (Section 3). https://www.tdhca.state.tx.us/program-services/hud-section-3/index.htm NOTE – the Section 3 requirements changed in 2021. Applicants should review the changes to assure they can meet the new hiring and reporting requirements.

- **f.** HUD approval of an amendment to the 2021 Action Plan is required prior to awarding NHTF funds.
- (2) Set-Asides. HOME funds will be subject to the Regional Allocation Formula (RAF, located in Attachment A) until March 9, 2022, and then available as described in this section. Applications under any and all Set-Asides may or may not be layered with 9% or 4% Low Income Housing Tax Credits (HTC). Applications (excluding Community Housing Development Organization applicants) must choose a set-aside based on the restrictions set forth below. Multifamily Direct Loan may move applications from one funding source

to another to enhance feasibility or commitment compliance. The funds made available under this NOFA are available under the following Set-Asides:

- a. <u>Community Housing Development Organization (CHDO) Set-Aside</u>. At least \$5,528,841 in HOME funds are reserved for nonprofit organizations that can be certified as Community Housing Development Organizations (CHDOs) through March 31, 2022. Applicants for 2022 competitive (9%) Housing Tax Credits may not apply in this Set-Aside, but may apply under the General/Soft Repayment Set-Aside. Unrequested funds in this Set-Aside will automatically move into the General/Soft-Repayment Set-Aside on April 1, 2022.
- b. <u>General/Soft Repayment Set-Aside</u>. This set-aside consists of NHTF in the amount of \$16 and HOME funds in the amount of \$16,802,481. For Applications within another HOME Participating Jurisdiction, Applicants may only select NHTF funds and restrict rent and income for all Direct Loan-assisted units to 30% AMI as defined in 24 CFR Part 93. For Applications outside of another HOME Participating Jurisdiction, Applicants must select HOME funds and restrict rent and income for all Direct rent and income for all Direct Loan-assisted units to 30% AMI as defined in 24 CFR Part 93. For Applications outside of another HOME Participating Jurisdiction, Applicants must select HOME funds and restrict rent and income for all Direct Loan-assisted units to no more than 80% AMI as defined in 24 CFR Part 92, and as further described at 10 TAC §11.204(7) and (8). Other Participating Jurisdictions in Texas are listed in Attachment B.

A list of HOME Participating Jurisdictions in Texas are attached to this NOFA and may be found at: <u>https://www.tdhca.state.tx.us/home-division/docs/HUD\_PJs\_Full\_List.pdf</u>.

c. <u>COVID Impact Set-Aside</u>. Previously awarded Applications that have received a HTC allocation or award of MFDL funds in 2020 or 2021 with documentable increases to Building Costs and Site Work costs attributable to the impact of COVID-19 are eligible to apply under this Set-Aside. This Set-Aside is available statewide and will be funded with \$10,000,000 in HOME funding. Full 2022 MFDL applications with a new MFDL application number obtained by filing an Electronic Filing Agreement will be required, subject to alternative requirements and waivers as described in this NOFA.

Set-Aside	Eligible Activities and Geographic Scope	Fund Source and Amount Available		Maximum Request⁵
СНДО	NC, A/R, R, outside Participating Jurisdiction	HOME	\$5,528,841	\$4,000,000

<sup>&</sup>lt;sup>5</sup> This total includes any other Multifamily Direct Loan Funds previously awarded to the Applicant by the Department for the Development, including any outstanding loan balances that will remain after the Direct Loan closing.

General/Soft Repayment	NC, A/R, R within Participating Jurisdiction	NHTF	\$16,802,481	\$4,000,000
General/Soft Repayment	NC, A/R, R outside Participating Jurisdiction	HOME	\$20,046,335	\$4,000,000
COVID Impact	NC/ A/R, R statewide	HOME	\$10,000,000	\$4,000,000

#### Key:

NC – New Construction (For the Soft Repayment Set-Aside, New Construction includes Reconstruction, as defined in 24 CFR Part 93)

A/R – Acquisition/Rehabilitation

R – Rehabilitation

(3) Priorities within CHDO, General, and COVID Impact Set-Asides. Priority 1 Applications will be subject to various Application Acceptance Dates depending on the criteria described below. The Application Acceptance Dates are those that exist in 10 TAC §13.4(c) for Priority 2 or Priority 3 Applications. The Department will utilize the Scoring Criteria in 10 TAC §13.6.

Activity Suspended for Applications with Federal Housing Administration (FHA) Insured Senior Debt. Applicants proposing to layer Federal Housing Administration (FHA)-insured senior debt with a Multifamily Direct Loan will not receive an Application Acceptance Date until and if the Department reaches agreement with FHA regarding its HOME and NHTF forms of Subordination Agreement and Rider (FHA Agreements). Each MFDL source requires a separate agreement, and the Department cannot state with any certainty that agreement will be reached with FHA on any FHA Agreements. The Department will provide notification if and when agreement is reached via the Multifamily Direct Loan Program list serve and posting а notice here: bv https://www.tdhca.state.tx.us/multifamily/home/index.htm that will described the earliest Application Acceptance Date for a specific fund source.

If an Applicant has an active Application (i.e. the Board has not made a Direct Loan Award), but wishes to apply for funds under this NOFA, it must withdraw the current

Application and submit a new Application, and will receive a new Application Acceptance Date in accord with these Priorities

- a. <u>Priority 1.</u>
  - i. <u>Applications submitted for HOME in the General/Soft Repayment Set-Aside</u> by , 2022, and CHDO Set-Aside by February 7, 2022, that request less than RAF <u>amount for the subregion in which the Development Site is located</u>. Applications submitted under the CHDO Set-Aside that request less than or equal to the amount listed for the subregion in which the Development Site is located December 10, 2021, through February 7, 2022, will have an Application Acceptance Date of February 7, 2022. Applications submitted in the General/Soft Repayment Set-Aside, that request less than or equal to the amount listed for the subregion in which the Development Site is located December 10, 2021 through February 8, 2022, will have an Application Acceptance Date of February 8, 2022, will have an Application
  - ii. Supportive Housing and 4% HTC-layered Applications with TDHCA as the Bond Issuer that request greater than RAF amount for the subregion in which the Development Site is located, where TDHCA is the Bond Issuer and were not recommended for an award under 3) a i. of this NOFA, or where TDHCA is the Bond Issuer and the Application is submitted under the NHTF General/Soft-Repayment Set-Aside. Applications submitted under all Set-Asides that meet all of the following requirements will have an Application Acceptance Date of February 9, 2022:
    - 1. The Application is layered with 2021 4% HTC in which TDHCA is the Bond Issuer;
    - 2. The Application was not recommended for an award under 3(a)(i) of this NOFA; and
    - 3. The Application is submitted December 10, 2021 through February 9, 2022.
  - iii. <u>Applications for HOME or NHTF in the General/Soft Repayment, CHDO, and</u> <u>COVID Impact Set-Asides that did not apply for or were not recommended for</u> <u>awards under 3(a)(i) and (ii), and submitted Applications by March 31, 2022,</u> <u>will have an Application Acceptance Date of March 31, 2022.</u>
- **b.** <u>Priority 2.</u> Applications applying contemporaneously for 2022 9% HTC will have an Application Acceptance Date of April 1, 2022.
- **c.** <u>Priority 3.</u> Applications submitted on or after April 2, 2022, will have an Application Acceptance Date on the business day of receipt. No Applications may be submitted on April 1, 2022, except for Priority 2 Applications.

#### (4) Loan Terms

- a. Products.
  - <u>Construction-to-Permanent Loans</u>. All Direct Loan Applications structured as construction-to-permanent loans will reflect the interest rate listed in the table below. If the Debt Coverage Ratio is less than the minimum 1.15, staff may make adjustments to the interest and financing structure in accordance with 10 TAC §11.302
  - ii. <u>Construction-Only Loans</u>. All Direct Loan requests structured as construction only loans, regardless of the Set-Aside and Activity, may request an interest rate as low as 0% with the principal amount of the Direct Loan due upon the end of the construction loan term .

#### b. Interest Rates

Set-Aside or Priority	Interest Rate
4% HTC with TDHCA as Bond Issuer	0%
CHDO or General / Soft Repayment	.5%
COVID Impact	.5%

- **c.** Loan Structure. Funds may be requested as fully amortizing, partially amortizing, or deferred forgivable, as specified here:
  - i. Fully Amortizing Available to all Applicants, loans will be structured with regular principal and interest payments sufficient to fully repay the loan within the loan term.
  - ii. Partially Amortizing –Available to all Applicants, Direct Loan payments must be sized in the Application to the minimum 1.15 DCR and in keeping with underwriting requirements found at 10 TAC §11.302 and §13.8. As determined by the Department, any portion of the loan not repaid will be due upon refinance, sale, or transfer of the Property.
  - iii. FHA-Insured Partially Amortizing Available to only to Applicants proposing an FHA-insured senior loan subject to the MAP Guide (if and when suspension on FHA-insured processing is lifted), loan payments will be calculated using 75% of Surplus Cash, as defined by FHA. Any portion of the loan not repaid will be due upon refinance, sale, or transfer of the Property.

iv. Deferred Forgivable – For Supportive Housing Applications, as defined at 10 TAC §11.1(d)(126), the Applicant may elect to make no payments during the term of the loan, and any amount not repaid may be forgiven upon refinance, sale or transfer of the Property, only after expiration of the longer MFDL loan term or Federal Affordability Period.

#### (5) Maximum Per Unit Subsidy Limits and Maximum Rehabilitation Per-Unit Subsidy Limits.

The maximum per unit subsidy limits that an Applicant can use to determine the amount of Direct Loan funds they may request are listed in the 2021 Maximum Per Unit Subsidy Limits table provided in this Section 5:

2021 Maximum Per Unit Subsidy Limits <sup>6</sup>			
Bedrooms	Non-elevator property	Elevator-served property	
0 bedroom	\$145,685	\$153,314	
1 bedroom	\$167,978	\$175,752	
2 bedroom	\$202,586	\$213,718	
3 bedroom	\$259,20	\$276,482	
4 bedroom or more	\$288,893	\$303,490	

Smaller per unit subsidies are allowable and incented as point scoring items in 10 TAC §13.6. Once the Applicant commits a number of Direct-Loan Units in the Application, the number may be raised or lowered only in the Department's sole discretion and provided that it would not have impacted the award of an application, to account for a change in Development costs or to account for other federal funding.

#### (6) Accommodation for Unique Circumstances.

Except for Priority 2 Applications, if the Department deems an Application to be better suited for another fund source in this NOFA or other Department multifamily NOFA, the Department will provide the Applicant a fourteen calendar day period (which may be extended another fourteen calendar days for information required from third parties) to provide the supplemental information needed to evaluate the Application under that fund source without impact to the Application Acceptance Date.<sup>7</sup>

<sup>&</sup>lt;sup>6</sup> If these limits are updated prior to the expiration of this NOFA, the Department will provide notice via its website and revise the NOFA accordingly, and then will accept Applications based on the updated limits. Except for Priority 2 Applications or if scoring was or is anticipated to be utilized, Applicants that have not had funds committed at the time of such revision will, if a written request is made within seven calendar days, be given the opportunity to revise their Application without impact to Application Acceptance Date. These limits are inclusive of any federal fund sources in the Development, as applicable per fund source.

<sup>&</sup>lt;sup>7</sup> However, the Applicant will not be given an Application Acceptance Date earlier than what could have been applied for under this NOFA or other Department NOFA.

- (7) Application Submission Requirements.
  - a. Application Acceptance Period. Applications under this NOFA will be accepted starting at 8:00 a.m. Austin local time on December 10, 2021, through October 14, 2022 at 5:00 p.m. Austin local time (if sufficient funds remain). An Applicant may have only one active Application per Development at a time under this or any other Department NOFA, and may only have that Development apply under one Set-Aside at a time.
  - b. Application Submission Materials. All Application materials including manuals, NOFAs, program guidelines, and rules will be available on the Department's website at <u>www.tdhca.state.tx.us</u>. Applications will be required to adhere to the requirements in effect at the time of the Application submission including any requirements of federal rules that may apply and subsequent guidance provided by HUD.
  - c. Application Forms. An Application must be on forms provided by the Department, and cannot be altered or modified, and must be in final form before submitting it to the Department. An Applicant must submit the Application materials as detailed in the Multifamily Programs Procedures Manual (Manual) in effect at the time the Application is submitted. All scanned copies must be scanned in accordance with the guidance provided in the Manual in effect at the time the time the Application is submitted.

#### d. Match Submission Requirements.

- i. All Applicants must provide Match in the amount of **at least 7.5%** of the Direct Loan funds requested. Except for Match in the form of the net present value of a below market interest rate loan or a property tax exemption under Sections 11.111, 11.18, 11.181, 11.182, 11.1825, or 11.1827 of Texas Property Tax Code, Match must be documented with a letter from the anticipated provider of Match indicating the provider's willingness and ability to make a financial commitment should the Development receive an award of Direct Loan funds.
- ii. All Applicants will be required to provide HOME Match-Eligible Unit(s) in accordance with 10 TAC §13.2(a)(6) and §13.10(c) and federal guidance at <u>https://www.hudexchange.info/resource/2676/notice-cpd-97-03-home-program-</u> <u>match-guidance/</u>
- e. CHDO Applicants. The 2021 CHDO Certification Packet must be submitted with the 2021 Uniform Multifamily Application for Applicants applying under the CHDO Set-Aside.
- i. Each CHDO that is awarded HOME funds may also be eligible to receive a CHDO operating grant of up to \$50,000 for CHDO Operating Expenses, which are defined in 24 CFR §92.208 as including salaries, wages, and other employee compensation and

benefits; employee education, training, and travel; rent; utilities; communication costs; taxes; insurance; and equipment, materials, and supplies.

- ii. An award of HOME funds under the CHDO Set-Aside does not guarantee that a CHDO will receive a grant for CHDO Operating Expenses.
- **f. Bond Reservation**. All 4% HTC-layered applications must provide evidence of a Reservation with submission of the MFDL Application submission.

#### g. COVID Impact Set-Aside Limitations.

- i. The amount of funding that may be requested is limited to: the documented increase in Building Costs and Site Work from the previous Application, within the limitations of 10 TAC §13.3(e) related to Ineligible Costs; the documented costs of compliance with regulations at 24 CFR Part 92 and 93 (that are not already required by the funding sources identified as part of the 2020 HTC or 2021 award); and the documented costs of compliance with the Uniform Relocation Act/104d (that are not already required by the funding sources identified as part of the 2020 or 2021 award).
- ii. The Developer Fee may not increase, and the deferred Developer Fee may not decrease from the original Real Estate Analysis report.
- iii. Environmental Clearance.
  - For HOME, a choice-limiting action may not have occurred, except for site acquisition that was completed before the contemplation of the submission of the multifamily application, except where the Application has prior environmental clearance under 24 CFR Part 50 or Part 58, and where the prior 24 CFR 50 or 58 "Responsible Entity" agrees in writing by the Application Acceptance Date, to make a determination of supplemental funding or perform a re-evaluation of the original review.
  - 2. For NHTF, if construction has started (except for necessary health and safety repairs) the Applicant must cease construction at application submission until environmental clearance is received, a period which could last 120 or more days; Applications will not be recommended for an award if they do not meet Department standards for environmental clearance.
  - h. COVID Impact Set-Aside Waivers, and Alternative Requirements. Texas Administrative Code Waivers:
  - 1. 10 TAC §11.101(a)(2) related to Undesirable Risk Features, to the extent that the undesirable feature was disclosed at original Application;
  - 10 TAC §11.101(a)(3)(B)(iii) related to blight and 10 TAC §11.01(a)(3)(B)(iv) related to schools, including disclosure requirements, to the extent that the risk factor was disclosed at original Application;

- 3. 10 TAC §11.205 related to Required Third Party Reports, except if the Market Study needs to be revised to reflect further income or rent limitations in the Application. Also, the Department may request updates to any Report deemed necessary to evaluate an Application under this NOFA ;
- 4. 10 TAC §13.1(c)(1) related to Waivers for Layered Developments, instead Applicant requested Waivers will be treated under 10 TAC §13.1(c)(2);
- 5. 10 TAC §13.4(s)(1)(A)(ii)(III) related to 30% units restricted by Housing Tax Credits;
- 6. 10 TAC §13.5(c) related to Market Analysis;10 TAC §13.5(h)(2) and (3)(A)-(C) related to eligibility determinations;
- 10 TAC §13.5(i) related to Effective Rules, only to the extent that the requirements of the applicable 2020 or 2021 QAP requirements for prior HTC or Multifamily Direct Loan awards will instead be utilized for 10 TAC §11.101(4) Mandatory Development Amenities, 10 TAC §11.101(5) Common Amenities, 10 TAC §11.101(6) Unit Requirements, and 10 TAC §11.101(7) Resident Supportive Services.
- 8. 10 TAC §13.6 relating to scoring, only to the extent that scoring in 10 TAC §11.9 will not apply.
- i. Application Fee. An Applicant under the CHDO, General/Soft Repayment or COVID Impact Set-Asides who is not simultaneously applying for 9% or 4% Housing Tax Credits is required to remit a non-refundable Application fee payable to the Texas Department of Housing and Community Affairs in the amount of \$1,000.00 per Application, unless exempted as described at 10 TAC §11.901(3)(B). Payment must be in the form of a check, cashier's check or money order. Do not send cash. Tex. Gov't Code §2306.147(b) requires the Department to waive Application fees for private nonprofit organizations that offer expanded services such as child care, nutrition programs, job training assistance, health services, or human services. These organizations must include proof of their exempt status and a description of their supportive services in lieu of the Application fee. The Application fee is not a reimbursable cost under the Multifamily Direct Loan Program.
- **j.** Application Transmittal Required Steps. An Application must be uploaded to the Department's secure web transfer server in accordance with 10 TAC §11.201(1)(C), and separate email notification must be made to charlotte.flickinger@tdhca.state.tx.us
- 8) Post Award Requirements. Applicants are strongly encouraged to review the applicable Post Award requirements in 10 TAC Chapter 10, Subchapter E, Post Award and Asset

Management Requirements and 10 TAC Chapter 13, as well as the Compliance Monitoring requirements in 10 TAC Chapter 10, Subchapters F and G.

- **a.** Awarded Applicants may, at the Department's discretion, be charged fees for underwriting, asset management, and ongoing monitoring.
- **b.** An Applicant will be required to record a Land Use Restriction Agreement (LURA) limiting residents' income and rent for the greater amount of Units required by the Direct Loan Unit Calculation Tool along with any require HOME Match-eligible units, or as represented in the Application for the term of the LURA.
- **c.** An Applicant must have a current Data Universal Numbering System (DUNS) number and be registered in the federal System for Award Management prior (SAM) prior to execution of a Direct Loan contract. Applicants may apply for a DUNS number at dnb.com). Once you have the DUNS number, you can <u>register with the SAM</u>.
- **d.** An Applicant may be required to meet additional requirements prior to contract, as determined by the Board, or federal or state requirements.
- **e.** An awarded Applicant may be required to meet additional documentation requirements in order to draw funds, in accordance with its Previous Participation results.

#### 9) Miscellaneous.

- **a.** This NOFA does not include text of the various applicable regulatory provisions pertinent to the fund sources. For proper completion of the application, the Department strongly encourages potential Applicants to review the State and Federal regulations.
- **b.** Utility allowances must be for HUD-regulated buildings and approved by TDHCA prior to application in keeping with 10 TAC §10.614.
- c. All Applicants must comply with public notification requirements in 10 TAC §11.203.
- **d.** Waivers of any substantive or procedural provision of this NOFA, if available, will be treated in accordance with 10 TAC §13.1(c). 10 TAC §13.1(c) may not be waived.
- e. For questions regarding this NOFA, please contact Charlotte Flickinger, Multifamily Direct Loan Manager, at <u>charlotte.flickinger@tdhca.state.tx.us</u>.

#### Attachment A

Regional Allocation Formula under the General/Soft Repayment Set-Aside – URBAN

HOME			
Region	Subregion Allocation Amount		
1	231,557.60		
2	138,999.81		
3	4,473,414.74		
4	1,208,807.95		
5	406,511.24		
6	1,085,299.34		
7	2,352,703.63		
8	1,070,006.12		
9	774,024.23		
10	521,139.63		
11	892,610.89		
12	564,050.90		
13	703,141.81		

Regional Allocation Formula under the General Set-Aside – RURAL HOME

Region	Subregion Allocation Amount
1	841,169.42
2	552,662.13
3	663,213.16
4	1,724,345.15
5	1,300,4478.40
6	645,299.71
7	333,132.99
8	839,500.48
9	640,245.90
10	764,232.82
11	1,257,016.99
12	472,833.83
13	61,125.11

#### <u>Attachment B</u> Participating Jurisdictions in Texas

**NOTE:** If you are applying for TDHCA HOME funds and are unsure whether or not your proposed development site is within a Participating Jurisdiction (PJ), please email the PJ contact in closest proximity to your development site. Written confirmation from PJ staff that the PJ does not serve your area may be requested by TDHCA as supporting documentation of eligibility.

City of Abilene	Sandy A. Bowen	(325) 676-6383
City of Amarillo	James Allen	(806) 378-3023
City of Arlington	Sheryl Kenny	(817) 459-6251
City of Austin	Diana Domeracki	(512) 974-3156
City of Beaumont	Jo Ann Patillo	(409) 880-3763
Bexar County*	Andrew Alva	(210) 335-3742
Brazoria County*	Nancy Friudenberg	(979) 864-1860
City of Brownsville	Lucy Garza	(956) 548-6150
City of Bryan	Alsie J. Bond	(979) 209-5181
City of College Station	Debbie Eller	(979) 764-3771
City of Corpus Christi	Daniel Gallegos	(361) 826-3186
Dallas County*	Janee Gentry	(214) 653-7627
City of Dallas	Charles Brideau	(214) 670-5988
City of Denton	Barbara Ross	(940) 349-7726
City of El Paso	Veronica Soto	(915) 212-0138
Fort Bend County*	Marilynn Kindell	(281) 341-4410
City of Fort Worth	Cynthia Garcia	(817) 392-7540
City of Galveston	Sterling W. Patrick	(409) 766-3101
City of Garland	Mona Woodard	(972) 205-3320
City of Grand Prairie	Gary Walters	(972) 237-8168
City of Harlingen	Tammy DeGannes	(956) 427-8735
Harris County*	Daphne Lemelle	(713) 578-2000
Hidalgo County*	Diana Serna	(956) 787-8127
City of Houston	Neal Rackleff	(713) 868-8305
City of Irving	Vicki Ebner	(972) 721-4807
City of Killeen	Maria Barraza	(254) 501-7842
City of Laredo	Ronnie Acosta	(956) 795-2675
City of Longview	Dietrich Johnson	(903) 237-1089
City of Lubbock	Bill Howerton	(806) 775-2300
City of McAllen	Maria Piedad Martinez	(956) 972-7241
Montgomery County*	Joanne Ducharme	(936) 538-8060
City of Odessa	Merita Sandoval	(432) 335-4820
City of Pasadena	Ashley Edwards	(713) 475-4910
City of Plano	Terrie Monroe	(972) 941-7151
City of Port Arthur	Beverly Freeman	(409) 983-8283
City of San Angelo	Robert Salas	(325) 655-0824
City of San Antonio	Tadd Wille	(210) 207-6600
Tarrant County*	Patricia Ward	(817) 850-7940
City of Tyler	Brenda Johnson	(903) 531-1315
City of Waco	Jeff Wall	(254) 750-5670
City of Wichita Falls	Michael Uriniak	(940) 761-7475

#### INTENTIONALLY LEFT BLANK

## 1r

#### **BOARD ACTION REQUEST**

#### MULTIFAMILY FINANCE DIVISION

#### DECEMBER 9, 2021

Presentation, discussion, and possible action to adopt the 2022 Multifamily Programs Application Procedures Manual

#### **RECOMMENDED ACTION**

**WHEREAS,** the rules relating to multifamily program funding are contained in the Administration Rules, Housing Tax Credit Qualified Allocation Plan, Multifamily Housing Revenue Bond Rules, and the Multifamily Direct Loan Program Rules;

**WHEREAS,** pursuant to Tex. Gov't Code §2306.67022, the Board shall adopt a manual to provide information regarding the administration of and eligibility for participation in the housing tax credit program; and

WHEREAS, the Department has created the Multifamily Programs Application Procedures Manual (Manual) as a resource guide for applicants, and the Manual and its contents are not rules; and

**WHEREAS**, the Department posted a draft version of the 2022 Manual on November 18, 2021, to its website to solicit feedback and to allow for interested parties to familiarize themselves with Manual before final publication.

#### NOW, therefore, it is hereby,

**RESOLVED,** the 2022 Multifamily Programs Application Procedures Manual is hereby approved and the publication of the Manual on the Department's website; and

**FURTHER RESOLVED,** the Executive Director and his designees be and each of them hereby are authorized, empowered, and directed, for and on behalf of the Department to make such changes and conforming technical corrections as they may deem necessary to effectuate the foregoing, to revise the manual as required based on the final approved rules, and amend the manual from time to time as it deems necessary to provide guidance on the filing of multifamily related documents.

#### BACKGROUND

In concert with the annual rule-making process for multifamily-related programs, the Multifamily Finance Division revises the Multifamily Programs Application Procedures Manual. The Manual is not a rule; rather, the purpose of the Manual is to provide guidance on the filing of a multifamily application and other multifamily program-related documents. Staff has created this manual as a resource guide which includes references to the rules and examples of acceptable documentation or development plans based on the program rules and requirements.

The Board's action in approving the adoption of this manual allows staff the flexibility to provide more detailed instructions and amend the Manual as necessary in order to implement the Department's multifamily program rules effectively once such rules have been adopted and approved by the Governor. Additionally, from time to time staff may update the manual based on additional information that may become available or to correct inconsistencies or to clarify information contained therein.

Appropriate changes have been made to the draft Application and Manual. The Manual will be posted to the Department's website, and an email announcement will be sent out when it is available.



## 2022 Multifamily Programs Application Procedures Manual

Texas Department of Housing and Community Affairs

221 East 11<sup>th</sup> Street Austin, Texas 78701

This manual is not a rule. The manual is a resource made available to help Applicants prepare and submit accurate information for complete and compliant Applications. Applicants should understand that this type of guidance is limited by its nature and that staff will apply the Qualified Allocation Plan (QAP), Multifamily Housing Revenue Bond (MRB) Rules, Multifamily Direct Loan (MFDL) Rule, and any other applicable rules to each specific situation as it is presented. The Multifamily Programs Application Procedures Manual and the Application webinar are provided as good faith guidance and assistance, but in all respects the statutes and rules governing multifamily programs supersede these guidelines and are controlling. Furthermore, any staff guidance is subject to the Governing Board's right to be the final interpreter of its rules.

#### **Table of Contents**

Introduction to the 2022 Multifamily Uniform Application5	
Programs	
Pre-application Requirements	
General Organization of the Application	6
Instructions for Completing the 9% HTC Electronic Pre-application	7
Pre-application Delivery	
Instructions for Completing the Electronic Application	
Completing Required Forms and Exhibits	
Part 1 – Administrative Tabs	
Part 2 – Development Site	
Part 3 – Development Activities	
Part 4 – Development Financing	
Part 5 – Development Organization	
Part 6 – Community Input Scoring Items	50
Part 7 – Third Party Reports	
Part 8 – Tie-Breakers (10 TAC §11.7)	
Part 9 – Review Tabs	
Instructions for Converting the Excel file to PDF	55
Inserting Documents into the PDF	
Creating Bookmarks	
Application Assembly Instructions	
Application Delivery Instructions	
4% HTC and Bond Applications	59
Multifamily Direct Loan Program Applications	
9% HTC Applications	59
Multifamily Direct Loan Program Information	60
Multifamily Direct Loan Program Information	61
CHDO Overview	61
Supplemental Information	63
Appeals	64
Public Viewing of Pre-applications and Applications	65
Applicable Rules and Reference Materials	65

#### **Using this Manual**

The purpose of this manual is to provide a brief and general description of each tab in the Application, high level guidance as to the Department's submission requirements and what staff would generally view as acceptable supporting documentation. Guidance is also provided regarding actions that may be necessary in the course of Application review, such as waiver requests or appeals. While this guide cannot and will not contemplate all situations, we hope that the information provides a foundation upon which you may build your Application in accordance with the Rules. This manual provides limited examples of documentation that could be submitted to comply with a particular rule or requirement. In some instances the rule may allow for alternative documentation not specifically contemplated in this manual, and in those instances staff will review the documentation for compliance with and fulfillment of the substantive requirements articulated in the applicable rule.

Although the Department may compile data from outside sources in order to assist Applicants in the application process, it remains the sole responsibility of the Applicant to perform independently all necessary due diligence to research, confirm, and verify any data, opinions, interpretations, or other information upon which an Applicant bases an Application or includes in any submittal in connection with an Application.

All American Community Survey data must be 5-year estimates as published in the Site Demographics report posted to the Department's website, unless otherwise specified. The availability of more current data will be disregarded. Where other data sources are specifically required, such as Neighborhood Scout or OnTheMap, the data available after October 1, but before Pre-application Final Delivery Date, will be permissible. The Application must include a copy of the reports including the report date.

Any Application that staff identifies as having insufficient supporting information may be directed to cure the matter via the deficiency process. A deficiency unsusceptible to being resolved because documentation that existed prior to submission of the Application is not available or is not presented with the Application constitutes a Material Deficiency. Matters that are curable during the deficiency process constitute an Administrative Deficiency. (Note that in all matters discussed in this manual, determinations made by staff MAY be subject to rights of appeal to the Governing Board in accordance with applicable rules). Applicants are cautioned that this process may not be used to increase a scoring item's points or to change any aspect of the proposed Development, financing structure, or other element of the Application. The sole purpose of the deficiency process will, in accordance with Tex. Gov't Code §2306.6708(b), be to substantiate, correct, or clarify one or more aspects of the Application submission, all facts and materials to substantiate any item in response to such a deficiency must have already been clearly established at or prior to the time of submission of the Application. Failure to resolve a matter that began as an Administrative Deficiency may be determined to constitute a Material Deficiency. Material Deficiencies or lack of response to any deficiency notice may result in termination of the Application.

The Department staff stands ready to assist in developing an understanding of the tax credit program and other sources of multifamily financing offered by the Department and the means by which an Application is to be presented. Application submission requires a thorough knowledge of the applicable program(s). The Department will offer limited direct assistance (subject to the strictures imposed by Tex. Gov't Code §2306.1113 including, without limitation, the provisions of §2306.113(a-2)(1)) to any individual that requires this service in the preparation of the multifamily application. However, the Department staff cannot and will not take responsibility for completing an Application package or any portion thereof, including issuing deficiency notices that ultimately serve as instructions to complete a materially incomplete and deficient Application. Applicants should refer to 10 TAC §11.1(b) Due Diligence and Applicant Responsibility regarding guidance received from staff.

## Introduction to the 2022 Multifamily Uniform Application

#### Programs

All multifamily funding programs are subject to the Qualified Allocation Plan (QAP). Specific Applications may be subject to the Multifamily Direct Loan Program (MFDL) or Multifamily Housing Revenue Bond (MRB) rules. The programs administered by the Multifamily Finance Division currently include:

- 9% Competitive Housing Tax Credits (9% HTC)
- 4% Housing Tax Credits
- Multifamily Direct Loan Program (MFDL)
  - o HOME Investments Partnerships Program (HOME)
  - Tax Credit Assistance Program Repayment Funds (TCAP RF)
  - National Housing Trust Fund (NHTF)

Consistent with the Department's rules that govern the aforementioned programs, staff has updated the Multifamily Uniform Application and this Manual for 2022.

#### **Pre-application Requirements**

An Applicant for 4% Housing Tax Credits and Tax Exempt Bonds **where TDHCA is the bond issuer** must submit a preapplication. Prior to submitting a pre-application, the Department will require the submission of the Pre-Inducement Questionnaire, properly and fully completed, which will give the Department a preliminary understanding of the proposed Development. The Pre-Inducement Questionnaire, the Multifamily Bond Preapplication Submission Procedures Manual, the Uniform Multifamily Application (parts of which constitute the Bond Pre-application) and the Multifamily Bond Pre-application Supplement can be found on the Department's website at: <u>http://www.tdhca.state.tx.us/multifamily/apply-for-funds.htm</u>.

Applicants for 9% HTC **may** submit a pre-application to be eligible for six (6) points on the Application self-score. The pre-application collects limited information and is divided into five (5) parts, listed below, each of which will be fully explained later in this Manual.

- Applicant Contact Information
- Development Information
- Notifications
- Self-Score
- Attachments and Certifications

The Multifamily Direct Loan Program (MFDL) does not have a pre-application requirement. If MFDL is paired with either the 4% or 9% program, the pre-application requirements of those programs must be met.

#### General Organization of the Application

The 2022 Multifamily Uniform Application has incorporated each of the Multifamily Programs in one Application which is divided into nine parts. Certain parts of the Application are applicable to a specific Program. Applicants are cautioned that failure to complete all applicable parts will be considered a material deficiency and may result in termination. Each part will be briefly described in this section and fully explained later in this Manual.

- Administrative
- Development Site
- Development Activities
- Finance
- Organization
- Community Input (9% HTC only)
- Third Party Reports
- Tie-Breakers (9% HTC only)
- Review Tabs (for Department use only)

The **Administrative** section of the Application collects certain high level information about the proposed Development and the Applicant's contact information. In this section the Applicant must identify the program(s) for which the Application is being submitted and provide the completed Applicant and Developer Certifications.

The **Development Site** section of the Application requires information related to the physical location of the proposed Development Site, such as the development address, census tract number, and flood zone designation, as well as information about the schools that will serve the Development and elected officials in the community who must receive notifications.

The **Development Activities** section of the Application requires information about the proposed Development, including construction and services provided to the tenants. This section also includes the architectural drawings and information regarding existing structures on the Development Site.

The **Finance** section of the Application requires the identification of all sources and terms of financing, the development cost schedule, *pro forma* annual operating expenses, and the proposed rent schedule.

The **Organization** section of the Application requires certain information about the Development Owner, Developer, Guarantor, Affiliates, Development Team and Nonprofit entities involved with the Application, along with their Owners, managers, and members. It includes the organizational charts and evidence of experience as well as credit limit documentation. The information in this section is used for, among other things, conducting Previous Participation Reviews under 10 TAC §1.301.

The **Community Input** applies to scoring for the 9% HTC only. The section may include Local Government Support in the form of a resolution(s), State Representative letters, and letters and supporting documentation from Community Organizations.

The **Third Party Reports** section briefly identifies who performed the Environmental Site Assessment, Market Study, and Property Condition Assessment, as well as any other required reports.

The Tie-Breakers section collects information relevant to the tie-breakers for the 9% HTC program.

The **Review Tabs** section is used by Department staff to place application review documents in the posted Application. This section will not be used by the Applicant but must be included in the submitted application .pdf.

### Instructions for Completing the 9% **HTC Electronic Pre-application**

Applicants for programs other than the 9% HTC may skip these instructions and this section.

The 9% HTC pre-application will be submitted via an online form, a link to which will be posted on the Department's website on Monday, January 3, 2022. A courtesy PDF of the pre-application form, and a webinar showing how to complete the form, are available on the Department's website at http://www.tdhca.state.tx.us/multifamily/applyfor-funds.htm. The courtesy PDF is for planning purposes only and will not be accepted as the submitted preapplication.

The Pre-application Final Delivery Date is Friday, January 7, 2022, at 5:00 p.m. (Austin local time).

#### What you will learn in this section:



- Pre-application Documentation and Assembly
- **Pre-application Delivery**

#### **Pre-application Documentation and Assembly**

The 9% HTC pre-application is **not** mandatory; however, Applicants that provide a pre-application are eligible for six (6) points in the full Application (assuming all applicable requirements are met), and Applicants that do not submit a pre-application will not be eligible for those points.

For each pre-application, the Applicant will follow a link on the Department's webpage to initiate submission. Once opened, the link will require the Applicant to enter an email address and the name of the Development. This information will be used to create a unique URL to access the pre-application form. An email including a link to the form will be sent to the email address entered, so ensure that the address is one that the person that will complete the pre-application can access. The Applicant will use this link to initiate the pre-application.

The online pre-application is divided into six pages, as described below. There are certain fields marked with an asterisk, which are all required to be completed. The form will not allow the Applicant to move to the next page without completing these fields.

#### \*\* Page 1: Contact Information

This page identifies the persons responsible for responding to questions and deficiencies issued by staff regarding the pre-application. The information entered for the primary and secondary contacts is included on the pre-application Log.

• This form must be completed and saved before an application number can be assigned. Once the form is saved, an email including the assigned application number and a link to the form will be sent to the email address entered. The Applicant will use this link to complete and edit the pre-application prior to submission.

#### TO AVOID HAVING TO RE-ENTER INFORMATION, APPLICANTS ARE ENCOURAGED TO "SAVE" THE DOCUMENT REGULARLY.

• Depending on the next action desired, use the "Save", or "Save and Continue" button.

#### Page 2: Development Information

- Enter the **Proposed Entity Name** and **Development Name**.
- Choose the appropriate **Development Type** from the drop down list, then the **Secondary Development Type** if applicable. Note that Applications proposing adaptive reuse must select "New Construction" as the construction type and select "Adaptive Reuse" as the secondary type. If applicable, enter the **Previous TDHCA #**. If the Development did not previously receive an award, you do not need to enter a number.
  - o If Acquisition/Rehab, Adaptive Reuse, or Rehab Only is selected, enter Initial construction year.
  - If Reconstruction is selected, enter **Units Demolished** and **Units Reconstructed**.
- Enter a number (even if zero) for **Number of Noncontiguous Sites**.
- Enter Number of Census Tracts.
- Choose the applicable **Target Population** from the drop down list.
- Enter the Development's Address, City, ZIP Code, ETJ, County, Region and Rural/Urban designation.
- Enter the 11-digit **Census Tract** number; the field will not allow less than 11 digits. If the Development Site is located within multiple census tracts, click "Add" for additional fields. If you add a row, you must complete it or delete it.

IMPORTANT!! Double check that the census tract number is correct, as a change in census tract between pre-application and full Application may result in a loss of Pre-application Participation points!

- Enter the **Total Low Income (LI) Units,** as well as the **Total Market Rate (MR) Units** (enter 0 if none). The form will calculate the Total Units.
- Enter the **Annual Housing Tax Credit Request**. Note that pursuant to 10 TAC §11.4(b), related to Maximum Request Limit, an Applicant may not request more than 150 percent of the credit amount available in the subregion based on estimates released by the Department, or \$2,000,000, whichever is less, or \$2,000,000 for Applications under the At-Risk Set-Aside. The amount entered should not exceed the maximum funding request/award limits posted in the "2022 HTC Award Limits and Estimated Regional Allocation".
  - The form will calculate the pre-application fee due. This fee is calculated without consideration for discounts related to Applications with a private nonprofit sponsor, so the actual fee may be less than what appears on this form. When submitting fees, ensure that each check is accompanied by a completed Multifamily Payment Receipt, which is available on the Apply for Funds webpage at <a href="http://www.tdhca.state.tx.us/multifamily/apply-for-funds.htm">http://www.tdhca.state.tx.us/multifamily/apply-for-funds.htm</a>. If the nonprofit discount applies, upload documentation of nonprofit status at the end of the form. The Applicant is responsible for calculating the correct amount of the fee due if requesting the nonprofit sponsor discount. Fees are refundable only if the pre-application is withdrawn. In order to protect your financial information, do not include a copy of the check in your Pre-Application.
- If payment has already been submitted to the Department select "Yes" from the drop-down menu, and a box will appear where the **Check Name and Check #** can be entered.
- Check the boxes for the appropriate **Set-Aside Elections**.

• Depending on the next action desired, use the "Save and Go Back", "Save", or "Save and Continue" button.

#### Page 3: Notifications

- Enter the U.S. Representative. The Department staff will notify the U.S. Representative, and the Applicant is responsible for all other notifications.
- Enter the State Senator and State Representative and the appropriate Districts.
- Enter the School District officers.
- Enter **ALL** of the Local Elected Officials. As with the Census Tract fields, click "Add" for additional fields. If you add a row, you must complete it or delete it.
- Answer the question, "Are there Neighborhood Organizations whose boundaries contain the Development Site?"
  - If the answer is no, read the certification. When you submit the pre-application you are certifying to an understanding of the program requirements and the accuracy of the submission. Depending on the next action desired, use the "Save and Go Back", "Save", or Save and Continue" button.
  - If yes, then a space will appear allowing you to list the name of the organization and its address.
     As with previous items, click "Add" for additional fields. If you add a row, you must complete it or delete it.
- Depending on the next action desired, use the "Save and Go Back", "Save", or Save and Continue" button.

#### IT IS THE APPLICANT'S RESPONSIBILITY TO IDENTIFY ALL NEIGHBORHOOD ORGANIZATIONS THAT MUST BE NOTIFIED. YOU SHOULD RETAIN RECORDS OF THE DUE DILIGENCE YOU PERFORMED TO IDENTIFY ALL OF THE ORGANIZATIONS

#### Page 4: Self Score

- Select points for each scoring item from the drop-down boxes. Subtotals and the total self-score will auto-populate. Note that the score cannot change by more than four (4) points between pre-application and full Application in order to qualify for Pre-application Participation points.
- The Readiness to Proceed, Local Government Support, Quantifiable Community Participation, Support from State Representative, Input from Community Organizations, and Concerted Revitalization Plan sections are not available for Applicants to Self-Score. While these scoring items will not be included in the calculation to determine eligibility for Pre-application Participation points in the full Application, you **MUST** indicate points you intend to claim for these items.

**Remember:** Due to uncertainty linked to the COVID-19 pandemic, scoring for all Applicants under 10 TAC §11.9(c)(8) (related to Readiness to proceed in disaster impacted counties) is suspended (no points may be requested, nor will they be awarded) for 2022 HTC Applications.

**Note:** There is a point adjustment field prior to the Final Self Score. This can be used to adjust a self-score based on a staff determination. For example, a scattered site Development may have an Opportunity Index score calculated to be six points, which is not an option on the drop-down menu for that scoring item. In this case, an Applicant may need to adjust the final self-score. Enter negative numbers to reduce the score. *This field must not be used for manipulation of the self-score in order to increase chances of being eligible for Pre-application Participation points* and Applicants entering information in this field must also upload their staff determination or request for such determination under the "Other Pertinent Information" section on the next page of the pre-application.

• Depending on the next action desired, use the "Save and Go Back", "Save", or Save and Continue" button.

#### Page 5: Attachments and Certifications

• Read the certifications regarding the Electronic Filing Agreement. Multiple documents may be attached under each section as needed. Select the type of file to be uploaded from the drop-down menu and click the "Choose File" button to navigate to the document you wish to upload. The pre-application uploads should show up as hyperlinks. Make sure the documents open and that they are complete.

Staff recommends that to ensure that the correct documents are uploaded, applicants should establish a "Final Documents" folder that includes ONLY the final documents to be uploaded, named to specify the type of document.

- Attach **Site Control Documentation**. By attaching the document(s), the Applicant is certifying that the site control conforms to all applicable rules. Files should not be larger than 7 MB total.
- Attach Census Tract Map(s). You can find census tract а maps here: 0 https://www.huduser.gov/portal/sadda/sadda qct.html. Make sure the map shows the entire census tract and the full tract number, and identifies the Development Site. If an information box showing the tract demographics and **full tract number** does not appear, take a screen shot that shows the full tract number entered in the box above the map ("ctrl, PrtScn" on the keyboard, then paste to a blank document, format as needed, then pdf). The census tract map(s) will be verified against the census tract(s) entered on the Development Information Page. Again – be sure to double check your census tract number(s)! Files should not be larger than 5 MB total.
- Neighborhood Risk Factors. Upload information regarding the presence of Neighborhood Risk Factors per §11.8(b)(1)(I) as such factors are more fully described in §11.101(a)(3). Note that disclosure is required to be submitted with the pre-application. Remember: The Neighborhood Risk Factors related to crime and schools MUST be disclosed at Pre Application. The remainder of the information required to be submitted with the Neighborhood Risk Factors Report may be submitted with the pre-application.
  - Elderly Developments, Developments encumbered by a TDHCA LURA on the first day of the Application Acceptance Period or date the pre-application is submitted (if applicable), and Supportive Housing SRO Developments or Supportive Housing Developments where all Units are Efficiency Units are exempt and are not required to disclose for schools.
  - If the Applicant wishes to have the Board make a determination of site eligibility prior to full Application, the request may be presented prior to the March 1, 2022 full Application deadline. The Board will make a determination of site eligibility based on the information provided by the Applicant. The Neighborhood Risk Factors Packet on the TDHCA website provides a structure for submission of a complete request.
- **Other Pertinent Information**: For prospective developments that do not fit neatly within the preapplication, there is an attachment field that can be used to provide further information. For example, this field could be used to upload documentation of nonprofit status, or if an Application has more than 25 local officials, or to submit a staff determination. The vast majority of preapplications will not need to attach anything in this field. Files should not be larger than 5 MB total.
- Read the notes related to uploads. Text is included below each upload section.
- The pre-application uploads should show up as hyperlinks. Make sure the documents open and that they are complete. If they will not open for you, they will not open for us.
- Depending on the next action desired, use the **"Back" or "Continue"** button.

Any complete waiver request submitted with a pre-application will be taken to the February Board meeting. Anyone seeking a waiver should include any and all materials they will rely upon to argue that waiver.

#### Pre-application Delivery

- The Electronic Filing Agreement is incorporated into the pre-application form and does not need to be submitted separately. *No hard copies of signed certifications are required,* but **by submitting the pre-application Applicants are certifying to an understanding of the program requirements and the accuracy and completeness of the submission**.
- It is strongly recommended that the Applicant use the **"Back"** button to review the entire preapplication before submission.

The browser will display a submission confirmation page, which includes a link to a printer-friendly version of the submitted pre-application. You can save a .pdf copy if you wish. In the event that an error is identified after submission, the Applicant can revoke the submission, edit the form, and then resubmit prior to the submission deadline. Review the posted pre-application webinar for more information.

Applicants are encouraged to submit the pre-application well before the deadline as the ability to edit submissions will be disabled at 5:00 p.m. (Austin local time) on Friday, January 7, 2022. A last minute submission poses the risk of encountering computer malfunctions or other factors that could result in failure to complete submission before the 5:00 p.m. deadline. If the complete pre-application is not submitted by the deadline, the Applicant will be deemed to have not made a pre-application submission.

Applicants will not be able to access, edit or submit a pre-application after the deadline.

# Instructions for Completing the Electronic Application

#### What you will learn in this section:

- How to download the Electronic Application Materials
- ✓ How to complete the Excel Application
- How to convert the Excel Application to PDF
- How to insert documents into the PDF
- ✓ How to set Bookmarks
- How to submit the Application

The Full Application Delivery Date for 9% HTC Applications is Monday, March 1, 2022 at 5:00 p.m., Austin local time.

4% HTC Applications may be submitted on the 5<sup>th</sup> of every month pursuant to §11.201(2) of the QAP.

#### For Direct Loan Applications, the Application Acceptance periods are listed in NOFAs.

#### Application Download

All Applicants are required to use the 2022 Multifamily Uniform Application, along with the applicable supplemental files provided by TDHCA located at the following link: (http://www.tdhca.state.tx.us/multifamily/apply-for-funds.htm).

- To download any of the electronic Application files, right-click on the link at the website provided above, select "Save Target As" and choose the storage location on your computer. The Excel file should be named in the following format -- <Application #\_Development Name>.xls (e.g. 19001\_Austin\_Crossing.xls). If an application number has not been previously assigned then the file should be named as follows -- <Development Name>.xls (e.g. Austin\_Crossing.xls).
- 2. Please do not transfer tabs from one Excel file to another, even if it is for the same Application. If you plan to submit more than one Application, please make additional copies of the 2022 Multifamily Uniform Application file **after** completing portions of the Application that <u>are common</u> to all of your Applications and **before** completing any portions that are not common to all of your Applications.

- 3. Any cell that is highlighted yellow is available to be manipulated by the applicant. All other cells (unless specifically stated) are for Department use only, have been pre-formatted to automatically calculate information provided, and are locked. Applicants may view any formulas within the cells. Applicants may not add additional columns or rows to the spreadsheets, unless otherwise stated.
- 4. All questions are intended to elicit a response, so do not leave out any requested information. If references are made by the Applicant to external spreadsheets those references must be removed prior to submission to TDHCA as this may hamper the proper functioning of internal evaluation tools and make pertinent information unavailable to TDHCA.
- 5. The electronic Application has been designed so that many of the calculations regarding development cost, eligible basis, and eligible point items will automatically compute once enough information has been entered. If you see a "#VALUE" or "DIV/0" in a cell these values should disappear upon data entry in other tabs.

Tip – Complete the Development Narrative and the Rent Schedule in the Development Activities and Finance Parts of the Application first to take full advantage of the automated calculations.

#### 6. <u>Be sure to save the file frequently as you are filling it out to avoid losing work!</u>

If you have difficulty downloading files from the website, contact Jason Burr at (512) 475-3986, or Jason.burr@tdhca.state.tx.us.

#### Completing Required Forms and Exhibits

REMEMBER – For 9% HTC, if a pre-application was not submitted, the Applicant must separately submit the Electronic Filing Agreement form! For 9% HTC Applications submitted by the March 1, 2022 deadline, the form is due by February 15, 2022.

For 4% Housing Tax Credit Applications, the Electronic Filing Agreement should be submitted 3-5 business days prior to the anticipated application submission date.

For Multifamily Direct Loans, if the application is submitted as part of a 4% or 9% HTC application, no additional Electronic Filing Agreement is required. Otherwise, the form should be submitted 3-5 business days prior to the anticipated application submission date.

The 2022 Multifamily Uniform Application consists of eight (8) parts for the Applicant to complete. Complete all applicable parts. Any portion of the Application that the Applicant considers not applicable must be included in the Application with an indication that the Applicant believes that section to be "not applicable." Those cells that require entry are highlighted yellow. Some of the required information for this form has been entered in a previous tab and will auto fill here as applicable. Where applicable, Applicants should mark boxes with an "x." The use of a different symbol may result in misinformation in another part of the Application. Please review and ensure all information is accurate.

The Application must include any supporting documentation needed to evidence that the Application meets the specific requirements of the rules. Where supportive information has been published by the Department, e.g., information included in the Site Demographic Characteristics Report, the Application may refer to that information.

REMEMBER – Pursuant to 10 TAC §11.9(a) of the QAP, Applicants that elect points where supporting documentation is required but fail to provide <u>any</u> supporting documentation will not be allowed to cure the issue through the Administrative Deficiency process.

Applicants are cautioned that some parts of the Application are specific to certain fund sources and programs. For instance, parts of the Application are labeled "Direct Loan Only" and should only be completed if requesting that funding source. However, where a specific funding source is not stated, Applicants must complete all other parts of the Application.

#### Part 1 – Administrative Tabs

#### **Tab 1a - Application Certification**

- Enter data in yellow highlighted cells.
- The certification can be found in the 2022 Multifamily Uniform Application Certifications document posted at <a href="http://www.tdhca.state.tx.us/multifamily/apply-for-funds.htm">http://www.tdhca.state.tx.us/multifamily/apply-for-funds.htm</a>. The Application Certification must be signed by the Applicant or person with authority to execute documents on the Applicant's behalf and must be dated and notarized. *No hard copy is required, only a LEGIBLE scanned copy within the PDF file. The Applicant must, however, retain the originals and provide them to the Department on request.*

### Tab 1b -4% HTC-Bond Filing

The 4% HTC/Bond Application Filing form is required for 4% HTC Applications only. Select the yellow boxes associated with the application type (i.e. Lottery or Non-Lottery and applicable sub-boxes), select the targeted board meeting/Determination Notice date and note the due date for the complete Application. NOTE: A 4% HTC APPLICATION WILL NOT BE ACCEPTED BY THE DEPARTMENT UNLESS EVIDENCE OF A CERTIFICATE OF RESERVATION IS ATTACHED TO THE PAYMENT RECEIPT. The Department will require at least 90 days to review an application. Applicants are cautioned that while the Department will make its best efforts to present the Application at the requested meeting or issue the Determination Notice by the requested date, as applicable, delays with reviewing and underwriting along with peak volume of applications being processed may result in the Application being presented at a subsequent board meeting or issuance of a Determination Notice at a later date.

#### Tab 2 – Development Owner Certification

- Complete the yellow boxes on Tab 2 of the Application regarding disclosure of §11.101(a)(2), §11.101(a)(3), §11.202(1)(M), §11.202(1)(N), and §11.901(15) of the QAP, if applicable.
- The certification can be found in the 2022 Multifamily Uniform Application Certifications document
  posted at <u>http://www.tdhca.state.tx.us/multifamily/apply-for-funds.htm</u> and must be executed by the
  Development Owner. This certification addresses the specific requirements associated with the
  Development, and the Person executing the certification is responsible for ensuring all individuals
  referenced therein are in compliance with the certification.
- Applicants are encouraged to read the certification carefully as it contains certain construction and Development specifications that each Development must meet.

- Note that the certification includes the Applicant's understanding that all third party reports will be posted on the Department's website.
- Note that the certification includes the Applicant's understanding of the penalty ramifications if they do not perform under readiness to proceed for 9% HTC Applications.
- Check the appropriate boxes for any disclosures pursuant to the QAP regarding Undesirable Site Features (§11.101(a)(2)), Neighborhood Risk Factors (§11.101(a)(3)), termination of a relationship in an affordable housing transaction (§11.202(1)(M)), voluntary compliance agreements (§11.202(1)(N)), and Unused Credit Fee (§11.901(15)).
- Submit any relevant documentation behind the tab based on the disclosure made. If there is disclosure for relating to **Neighborhood Risk Factors, submit the Neighborhood Risk Factors Report behind this tab.**

**NOTE:** Due to school closures as a result of COVID-19, mitigation for schools as described in §11.101(a)(3)(C) and §11.101(a)(3)(D) are not required for Applications submitted in 2022. If schools are the only Neighborhood Risk Factor, a Report is not required to be submitted; however, it must be disclosed on the Certification.

• The form must be signed, dated, and notarized. *No hard copy is required, only a LEGIBLE scanned copy within the PDF file. The Applicant must, however, retain the originals and provide them to the Department on request.* 

# Tab 3 – Applicant Eligibility Certification

- Complete the yellow boxes.
- The certification identifies the various criteria relating to eligibility requirements associated with multifamily funding from the Department and can be found in the 2022 Multifamily Uniform Application Certifications document posted at <a href="http://www.tdhca.state.tx.us/multifamily/apply-for-funds.htm">http://www.tdhca.state.tx.us/multifamily/apply-for-funds.htm</a>.
- The form must be executed by all individuals included on the organizational chart who are identified pursuant to §11.204(2) of the QAP and who have the ability to exercise control over the Development.
- The submission may include one copy of the certification along with a copy of each signature page. A signed, dated, and notarized signature page for each individual described above must be included. *No hard copy is required, only a LEGIBLE scanned copy within the PDF file. The Applicant must, however, retain the originals and provide them to the Department on request.*

Remember: The requirement for individuals that must execute Certifications ties directly to the definition of **Control at 10 TAC §11.1(d)(30)**. If a board member is not able to exercise control over actions of the organization other than as a voting member, they may not have control that fits within the definition. If a Board member is able to execute contracts or take other actions on behalf of the organization, they likely will meet the definition of Control and should provide execution of the Certifications. If there is a question, the Applicant will be best served by having all parties sign the Certification.

# <u>Tab 4 – Multifamily Direct Loan Certification</u> (if applying for Multifamily Direct Loan funds)

- Complete the yellow boxes.
- The certification can be found in the 2022 Multifamily Uniform Application Certifications document posted at <a href="http://www.tdhca.state.tx.us/multifamily/apply-for-funds.htm">http://www.tdhca.state.tx.us/multifamily/apply-for-funds.htm</a> and must be executed by the

Development Owner. It addresses the specific requirements associated with the Development, and the Person executing the certification is responsible for ensuring all individuals referenced therein are in compliance with the certification. Applicants are encouraged to read the certification carefully as it contains certain statements regarding lead based paint, Section 3 requirements, environmental requirements, relocation requirements, and a general threshold certification.

- Initial all the boxes on the Certification or it will be deemed incomplete and may result in termination of the application. The form must be signed, dated, and notarized. *No hard copy is required, only a LEGIBLE scanned copy within the final PDF file. The Applicant must, however, retain the originals and provide them to the Department upon request.*
- URA Applicability to MFDL. Select the box and provide additional information as applicable.
- Complete the certification.
- RARAP Certification (*MFDL Only*). If any yellow highlighted box is marked, then the Residential Anti-Displacement and Relocation Assistance Plan Certification must be submitted.

# Tab 5 – Applicant Information Page

Section 1 must include contact information for the person responsible for responding to Administrative Deficiencies. Note that this may not necessarily be the Development Owner or Applicant. The person listed here will be required to submit requested documentation within a relatively short time period, and should be generally available throughout the review process. The person listed here is also expected to be available primarily via email. Contact may include the persons listed in sections 2 and 3 as well.

# Tabs 6a (Competitive HTC Only) and 6b (MFDL Only or MFDL Layered with HTC) – Self-Score

- These forms completely auto-populate from information entered throughout the Application. As noted in the introduction, the Application has been divided into sections that more closely follow the development process than the selection criteria in the QAP. Near the beginning of each section of the Application is a form that reflects information related to a particular aspect of Development (*e.g.* site, finance, ownership), and that form may include statements or selections that result in the Application being eligible for points.
- The self-score form contains hyperlinks that allow the Applicant to skip to the part of the Application that is relevant to that particular scoring item. For example, clicking on "Financial Feasibility" takes you to the Finance Scoring tab, where the Applicant can manipulate cells. As revisions are made to scoring items within the Application, the self-score will auto-populate and also produces a real-time self-score in the top right corner of the relevant tab. The Applicant can then click on "Self Score Total" at a number of different places in the Application and return to the self-score form. These internal links are designed to allow an Applicant is quickly toggle back and forth between the self-score form and the location in the Application where support documentation for that scoring item is required.
- If the Self Score does not reflect points that the Applicant expects to receive, changes must be made on the appropriate linked tab; not on the self-score form.

#### Part 2 – Development Site

The blue colored Development Site tabs (7-16) collect all information specific to the physical location of the Development Site.

# Tab 7 – Site Information Form Part I

Complete the yellow highlighted cells in each part as applicable. Some portions of this form will make reference to supporting documents which are listed and collected in Tab 8.

- Part 1 Development Address: Enter the information in this section as indicated by the label for each of the boxes present. If there is no mailing address for the site, please do not use phrases such as, "1 mile east of the corner" or "approximately 300 feet from" but only indicate direction from an intersection. Shorten Street to St., Boulevard to Blvd., etc. Use acronyms for directional descriptions, such as "NEC" for "northeast corner". For example, "NEQ of Hickory St. and Red River Dr.," where NEQ stands for northeast quadrant. Also, avoid the use of all capital letters. Use the drop-down menu to indicate whether the site is within city boundaries, in the ETJ, etc.
- Part 2 Census Tract Information: Enter the 11-digit 2010 census tract number with no dashes, commas, decimals, or spaces. Indicate whether or not the tract is a Qualified Census Tract (QCT). Each of the subsequent highlighted cells further describing the demographics of the census tract will autopopulate. Applicants should exercise caution in identifying the correct census tract. Address searches generally yield approximate census tract matches and in some cases such searches are incorrect. It is the Applicant's responsibility to identify the correct census tract.

Remember: If the poverty rate in a census tract is greater than 40% for individuals (or 55% for Regions 11 and 13), mitigation may include a resolution submitted in lieu of a Neighborhood Risk Factors Report, as described in 10 TAC §11.101(a)(3)(D)(i).

Applicants can double-check this information using the US Census Bureau's tool at data.census.gov. Any clarifying notes about the address or census tract(s) can be entered in the space provided.

- Part 3 Resolutions: Mark the appropriate box indicating whether or not a resolution is required in order to satisfy a requirement under §11.3 related to Housing De-concentration factors or §11.101(a)(3)(D) of the QAP.
  - For Competitive HTC Applications pursuant to §11.3 of the QAP, these are due with the Application and must be included behind this tab.
  - For Tax-Exempt Bond Applications, these resolutions should be included behind this tab if available at the time of Application submission. Otherwise, they must be submitted no later than the Resolutions Delivery Date described in §11.2(b) of the QAP.
  - o If no resolution is required, this section can be marked "Not Applicable".
- Per 10 TAC §11.3, Development Sites related to Applications for 2022 Supplemental Allocations are included in the tests for Two Mile Same Year and One Mile Three Year, and the 2022 Supplemental Allocation will be the one considered eligible.
- Part 4 Two Mile Same Year Rule (9% HTC Only): Per 10 TAC §11.3(b)(2), the Two Mile Same Year rule exempts certain municipalities with a population of two million or more where a federal disaster has been declared and the municipality is authorized to administer disaster recovery funds as a subgrant recipient for the disaster that has been declared, if the Development has been authorized by resolution.
- **Part 5 Proximity of Development Sites:** This section has been added to collect information about the proposed Development Site and the proximity of any other Development Sites. Our hope is that this information will help us to complete mapping of sites and sorting of applications sooner in the process.
- Part 6 One Award per Census Tract Limitation: Per 10 TAC §11.3(g), if two or more Competitive HTC Applications are proposing Developments in the same census tract in an Urban subregion, the lower scoring Application(s), including consideration of tie breakers, will be considered ineligible and will not be reviewed unless the higher scoring Application is terminated or withdrawn. This rule does not apply to Applications submitted under the USDA or the At-Risk Set-Aside.
- **Part 7 Zoning and Flood Zone Designation:** For the Zoning Designation, enter the code or descriptive name of the Site's current zoning exactly as it is stated in the local zoning code. For Flood Zone

Designation, enter the FEMA description exactly as it appears on the FEMA floodplain map that is included in the ESA. Determine if the Site is inside or outside the 100-year floodplain according to the FEMA description corresponding to the FEMA code for the Development Site that appears on the map. Requirements regarding the floodplain are specified in detail in §11.101(a)(1) of the QAP.

- **Farmland Designation:** to be completed if requesting Direct Loan funds.
- **Part 8 Site and Neighborhood Standards (**New Construction (HOME or NHTF) or Reconstruction (NHTF only)): Both boxes in this part must be checked if requesting Direct Loan funds and proposing new construction/reconstruction.
- **Part 9 School Rating:** Complete the form for all schools for both years based on the most recent TEA rating documents for the schools.

Remember: No mitigation for the schools Neighborhood Risk Factor is required for 2022; however, applicants are still required to disclose the presence of the risk factor and complete all information on this form regarding schools.

# Tab 8 - Supporting Documentation for the Site Information Form

Each of the applicable exhibits listed on this form must be included behind it. Some of the boxes on the Supporting Documentation page will auto-populate. Supporting documents must be included for any that auto-populate or the response that originated the automatically marked box must be corrected.

- **Street Map:** should indicate the location and approximate shape of the Development Site outlined on the map.
- **Census Tract Map:** must bear the full 11-digit number and indicate the location of the Development Site.
- **Resolutions:** sample resolutions are provided in the 2022 Multifamily Uniform Application Template file on the Department's website. If using a prior year resolution, be sure to check the 2022 templates to see if an applicable resolution was revised.
- **Evidence of Zoning or Re-zoning in process:** must exactly match the representation made in the Site Information Form. Applicants should refer to §11.204(11) of the QAP for acceptable evidence.
  - NOTE: In instances where annexation of a Development Site occurs while the Application is under review, the Applicant must submit evidence of appropriate zoning with the Commitment or Determination Notice.
- Flood Zone Designation: must be the FEMA flood map submitted in the Environmental Site Assessment that contains the development area or documentation that substantiates sufficient mitigation efforts the local government has undertaken. Refer to §§11.101(a)(1) and 11.305(b)(3) of the QAP. NOTE: The Certification of Development Owner includes stipulations regarding the conformity of the Site with the Department's rules regarding the floodplain.
- Farmland Designation: to be completed only if requesting Direct Loan funds.
- Site and Neighborhood Standards: A statement from the Applicant regarding how the Development will promote greater choice of housing opportunities and avoid undue concentration of assisted persons in areas containing a high proportion of low-income persons AND DP-5 demographic Census data must be submitted behind this tab if the Applicant for Direct Loan funds is proposing a New Construction or Reconstruction Development.
- School Rating:
  - The table allows you to identify up to five public schools, the grade levels served at those schools, and the school rating from TEA.
  - These schools may need to be combined to obtain the overall rating for each type of school (elementary, middle, or high school). Refer to §11.101(a)(3)(B)(iv) of the QAP in order to determine what schools may need to be combined to meet TEA requirements.

- Complete the yellow box if the school district has no attendance zones and provide evidence.
- For 2022, the Neighborhood Risk Factors Report is not required if schools represent the only Neighborhood Risk Factor for the Application.

DUE TO IMPACT OF COVID-19 ON SCHOOL PERFORMANCE, MITIGATION FOR SCHOOLS AS DESCRIBED IN §11.101(a)(3)(C) AND (D) IS NOT REQUIRED FOR APPLICATIONS SUBMITTED IN 2022.

### Tab 9 – Site Information Form Part II

This form should be completed for Competitive HTC and Direct Loan Applications. All items on this form are related to scoring criteria and the selections made here will populate the self-score form.

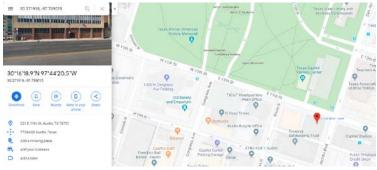
**NOTE:** The **Concerted Revitalization Plan (CRP) packet** will be included in the Application behind Tab 10. The packet is posted at http://www.tdhca.state.tx.us/multifamily/apply-for-funds.htm.

- If the amenities selected in this section are related to a Concerted Revitalization Plan and NOT to Opportunity Index, select yes in the first box and skip down to select amenities under Urban or Rural. Backup documentation for amenities must be included in the CRP Packet.
- Certify that no members of the Applicant or Affiliates had an ownership position in the amenity or served on the board or staff of a nonprofit that owned or managed that amenity within the year preceding the Pre-application Final Delivery Date.
- Part 1 Opportunity Index:
  - Applications must meet one of the threshold requirements in order to score points for amenities.
  - Use the drop-down boxes to indicate items selected for points; distance from a federally insured bank has been added to the lists.
  - The Application must include one or more maps indicating the location of the Development Site and the related distance to the applicable facility.
  - Distances are to be measured from the nearest boundary of the Development Site to the nearest boundary of the property or easement containing the facility, unless otherwise noted. For the purposes of this section, all measurements will include ingress/egress requirements and any easements regardless of how they will be held.
  - o Include backup documentation for ALL selections.
  - Certify that no members of the Applicant or Affiliates had an ownership position in the amenity or served on the board or staff of a nonprofit that owned or managed that amenity within the year preceding the Pre-application Final Delivery Date.
  - o Select the Total Points Claimed from the drop-down box.
- Part 2 Underserved Area: Select from the seven options available if requesting points for this item, and select the Total Points Claimed from the drop-down box.
  - Remember: the rule states "less than 15 years ago" and "less than 30 years ago". Staff counts back 15 years from January 1 of the calendar year for that year's cycle. So, for the 2022 cycle, the 15-year time frame would count back 15 years from Jan. 1, 2022, to Jan. 1, 2005. Any award made after Jan. 1, 2005, makes the census tract ineligible for these points. The 30-year period would count back 30 years from Jan. 1, 2022, to Jan. 1, 1990. Any award made after Jan. 1, 1990, makes the census tract ineligible for these points.
  - If §11.9(c)(5)(E) is selected and there are more than six contiguous tracts, include a separate page in the pdf Application listing those tracts.
  - If an Application qualifies for points under Opportunity Index (§11.9(c)(4)), then the Application is not eligible for points under the Colonia or Economically Distressed Area items (§11.9(c)(6)).
- Part 3 Proximity to Job Areas: Applicants can score under only one option.

- **Proximity to Jobs:** Complete the applicable section based on the population of the 0 municipality/unincorporated area if the Development Site is located within the required distance of the corresponding number of jobs.
- Select the Total Points Claimed from the drop-down box. Instructions for using the OnTheMap tool for Proximity to Jobs:

Step 1: Provide the GPS coordinates that clearly fall within the boundaries of the Development Site.

An Application may have coordinates on the survey provided to meet the requirements of 10 TAC §11.204(15)(D), however this is not required. Staff will accept Applicant verification of GPS coordinates through an online map like Google Maps or Google Earth, but it must be clear to staff that the GPS coordinates are tied to a spatial point that unequivocally falls within the boundaries of the Development Site.



If using Google Maps or Google Earth or a similar mapping program/software, evidence similar to what is seen above must be placed in the Application.



# Step 2: Input the Coordinates into the OnTheMap website using their GPS Import function.

Click "Import from GPS" in the area circled above:

✓ Import Geography <i></i>	
Import from KML Import from SHP Import from GPS	
✓ Load .OTM File <	

Input the Longitude and Latitude coordinates.

Import From	n GPS		1
You can en	ter up to 10 G n a set of poir		e
●Point(s) ○Line ○Polygon	Longitude	, Latitude	
OPolygon		2 2 2	
		,	- 0

Once inputted, click "Import." As an example, here are coordinates for the TDHCA headquarters.

● Point(s) ○ Line ○ Polygon	Longitude -97.739015	,Latitude ,30.271918
		,
		, Cancel Import



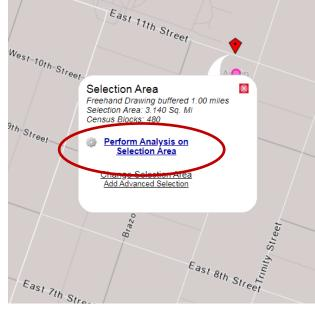
After clicking "Import," you will see a screen similar to above, with your GPS coordinates now represented as a spatial point. In the area circled above, you now specify that you will look at jobs within a 1 mile radius of the spatial point.

✓ Add Buffer to Selection )		
<ul> <li>Do Not Buffer</li> <li>Simple/Ring</li> </ul>		
Radius:	1	miles
ODnut		·
Inside Radius:		miles
Outside Radius:		miles
Plume		-
Start Radius:		miles
End Radius:		miles

After clicking "Simple/Ring" and inputting "1" for miles, click "Confirm Selection."

OnThe	lap	
Start Base M	Nap Selection	🔛 Save 🗋 Load
Selection Preview	Confirm Selection	Ves Pet

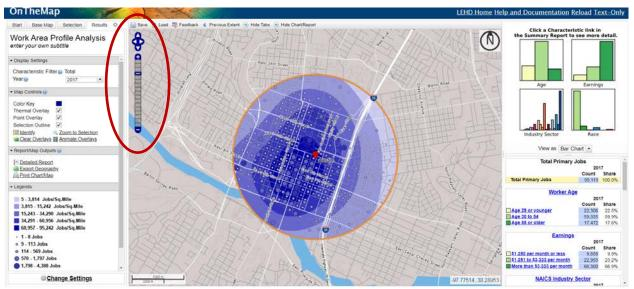
Then click "Perform Analysis on Selection Area"



Then check the following boxes for certain categories: "Work" in column 1; "Area Profile" and "All Workers" in column 2; "2018" in column 3; and "Primary Jobs" in column 4. Instead of 2017, you will choose 2018 for the most recent data.

Area Profile Analysis in 20	17 by Primary Jobs		
Home/Work Area Determines whether the selection area is analyzed on where workers live ("Home") or where workers are employed ("Work").	Analysis Type Determines the type of results that will be generated for the selected area. Area Profile Labor Market Segment All Workers Area to Compare: Places (Cities, CDPs, etc.) Labor Market Segment: All Workers Distance/Direction Destination Destination Destination Destination Destination Destination Destination Minibal More Home/Work choice does not affect results	<ul> <li>✓ Year </li> <li>Determines the year(s) of data that will be processed in the analysis.</li> <li>✓ 2011</li> <li>2016</li> <li>2015</li> <li>2014</li> <li>2013</li> <li>2012</li> <li>2011</li> <li>2010</li> <li>2019</li> <li>2010</li> <li>2010</li> <li>2010</li> <li>2010</li> <li>2012</li> <li>2011</li> <li>2010</li> <li>2009</li> <li>2008</li> <li>2007</li> <li>2006</li> <li>2005</li> <li>2004</li> <li>2003</li> <li>✓ 2002</li> </ul>	A Job Type Determines the scope of jobs that will be processed in the analysis. All Jobe Primary Jobs All Private Jobs Private Primary Jobs

Click "Go." You will then see a screen showing the jobs analysis, similar to this:



Be sure to zoom out, using the zoom tools circled above, so that the entire 1 mile radius can be seen around the spatial point.

IMPORTANT: take a screen shot at this point to show evidence of the coordinates ("ctrl, PrtScn" on the keyboard, then paste to a blank document, format as needed, then pdf). Include the screenshot behind Tab 2 in the pdf application.

Un	ider Report/Map Outputs, click Print Chart/Map.	
	▼ Report/Map Outputs 🥑	2
	Detailed Report	
<	Print Chart/Map	
	- Logonda	
	Print Chart/Map	
	Choose the format for your Map/Chart output.	
V · · · · · · · · · · ·	<ul> <li>Download as a Composite PDF</li> <li>Download as a Collection of Images (PNGs)</li> </ul>	
	Cantel Okay	

Under "Report/Map Outputs," click "Print Chart/Map."

Select "Download as a Composite PDF" and then click "Okay."

# **OnTheMap**

# Work Area Profile Report

Primary Jobs for All Workers in 2017

Created by the U.S. Census Bureau's OnTheMap https://onthemap.ces.census.gov on 10/24/2019

# Counts and Density of Primary Jobs in Work Selection Area in 2017

All Workers

This produces a PDF report, with the map and the total job count. This report also has a time stamp so that staff can confirm that the report was generated on or after October 1, 2021 but before the Pre-Application Final Delivery Date. Include this report plus the screen shot in the pdf application.

Part 4 – Concerted Revitalization: If claiming points, be sure that no points are being claimed under the
Opportunity Index. Complete the appropriate boxes and select amenities in the Urban or Rural section
of Opportunity Index. The CRP Packet is required for Urban and Rural Applications requesting these
points, and must be included behind Tab 10. Make sure supporting documentation is included in the

CRP packet. The CRP packet must include evidence that the CRP is current at the time of Application Select the Total Points Claimed from the drop-down box.

- **Part 5 Declared Disaster Area:** If claiming points, simply mark the yellow box and select the Total Points Claimed from the drop-down box. The 2022 list of eligible counties is posted on the TDHCA website at <a href="http://www.tdhca.state.tx.us/multifamily/apply-for-funds.htm">http://www.tdhca.state.tx.us/multifamily/apply-for-funds.htm</a>.
- Part 6 Readiness to Proceed in Disaster Impacted Counties <u>NEW</u>: Due to uncertainty linked to the COVID-19 pandemic, scoring for all Applicants under this item are suspended (no points may be requested, nor will they be awarded) for 2022 HTC Applications.

# Tab 10 – Supporting Documentation for the Site Information Form Part II

- Opportunity Index information:
  - The map(s) should indicate the location of the Development Site and include an accurate radius appropriate for the asset. Refer to §11.9(c)(4)(B) for details regarding the radius.
  - Supporting documentation for each amenity selected should be included behind this tab. The documentation must provide evidence that the amenity meets each requirement of the QAP.
  - Written statements that the amenity meets the rules are not sufficient; evidence of how the amenity meets the rule is required.
  - Where applicable, Applicant must include a print-out of an online form showing that the entity is included in the applicable database:
    - Evidence of the licenses held by child care centers can be found by searching for the child care center on the Department of Family and Protective Services (DFPS) website at: <u>http://www.dfps.state.tx.us/Child\_Care/Search\_Texas\_Child\_Care/ppFacilitySearchDayCare.asp</u>.
    - Evidence of university of community college accreditation can be found by downloading the list of universities or community colleges on the Texas Higher Education Coordination Board (THECB) website. If the institution is listed, it is properly accredited: http://www.txhighereddata.org/Interactive/Institutions.cfm.
- Evidence of Underserved area:
  - For sites located within a colonia, provide a letter from the appropriate local government official or other evidence that the colonia lacks water, wastewater, or electricity at a level commensurate with the quality and quantity expected of a municipality and that the Development will make available any such missing water, wastewater, and electricity for current dwellings within the colonia to connect to such infrastructure (refer to §11.9(c)(6)(A) for further details). Evidence of the boundaries of the colonia from the Office of the Attorney General and a map showing the colonia is located within 150 miles of the Rio Grande river border is also required. Information regarding colonias can be found by using the Border Colonia Geography Online tool on the Attorney General's website at: <a href="https://www.texasattorneygeneral.gov/cpd/colonias">https://www.texasattorneygeneral.gov/cpd/colonias</a>
  - For sites in an economically distressed area, the Application must include evidence that the site is located in both of the following:
    - 1. A census tract that has a median household income that is less than 75 percent of the statewide median household income.
    - 2. A municipality or county that has been awarded EDAP funds administered by the Texas Water Development Board (TWDB) within the five (5) years ending at the beginning of the Application Acceptance Period This information can be found by clicking on "EDAP status report" on the right side of the page of the TWDB website at:

http://www.twdb.texas.gov/financial/programs/EDAP/index.asp.

For sites located in areas covered in items (C), (D), (E) or (F), the year count will be based on January 1 of the year of <u>award</u>. A Development that is less than 30 years old would be one that was awarded

January 1, 1991 or earlier, and a Development that is less than 15 years old would be one that was awarded January 1, 2007 or earlier. Use the year indicated in the "Board Approval Year" column of the Property Inventory tab of the Site Demographic Characteristics Report to find this information.

- For item (G), the dataset used for this scoring item is called the "Affordable Housing Needs Indicator" and is available in the Site Demographic Characteristics Report for your convenience.
- For item (H), include evidence of the date the Development was placed in service, evidence that the Development is still occupied, and evidence of the source(s) of funds for any rehabilitation that has been performed on the Development.
- Proximity to Job Areas
  - **Proximity to the Urban Core:** The map should indicate the location of the Development Site and include an accurate straight-line distance to the municipal government administration building where regularly scheduled municipal governing body meetings are held.
  - Proximity to Jobs: Provide the Composite PDF report showing the date the report was run.
     NEW: Only the 2018 data set will be used, unless a newer data set is posted to the US Census website on or before October 1, 2021.
- Concerted Revitalization Plan: If requesting points for a concerted revitalization plan, the CRP packet must be submitted behind this tab. The packet may include either the entire plan or a link to the plan. In general, the CRP packet must include a description of where specific information can be found in the plan including evidence of adoption and any delegation of parts of the plan. Identify where each component of §11.9(d)(7)(A) for Urban and §11.9(d)(7)(B) for Rural have been met within the plan itself or using third party evidence. No more than two (2) plans may be submitted for each Application.
- **Declared Disaster Area:** If the county in which the Development Site is located in listed on the 2022 List of Declared Disaster Areas, no further documentation is required.
  - If the Applicant believes the county in which the Development Site is located was omitted from the list and should be listed, include evidence that the Development Site is located in an area declared to be a disaster area under Tex. Gov't Code §418.014 at the time of the Full Application Delivery Date, or at any time within the two-year period preceding the Full Application Delivery Date (on or after March 1, 2022).
- Readiness to Proceed: <u>NEW</u>: Due to uncertainty linked to the COVID-19 pandemic, scoring for all Applicants under this item are suspended (no points may be requested, nor will they be awarded) for 2022 HTC Applications.

# Tab 11 - Site Information Form Part III

This form is divided into 5 parts. All Applicants must complete the first four parts, and part five is relevant for tax credit (9% and 4%) Applications only.

- Part 1 Site Acreage: Identify the acreage listed on each of the four application exhibits. The site
  acreage in each of the four spaces should agree. If there are discrepancies, the acreage of the site plan
  should at least be contained within the acreage of each of the other exhibits.
  - The site control document (*e.g.* purchase contract, lease and/or deed) often reflects more land than the site plan but may never indicate less (unless the site control documents include multiple documents, each relating to a portion of the site, all of which encompass the entirety of the site).
  - The entry for the site plan is the most important of the four entries. It must be the actual size of the final Development Site, taking into account any reductions for any circumstances (easements, dedications, *etc.*) that require land to be taken away from the final Site as it will be defined in the LURA.
  - The size of the Site that is reflected by the appraisal, if applicable, should match the size indicated by the site plan in that it should never be less than the size in the site plan. However, under certain circumstances, more land might be appraised than the final Site.

- The ESA, like the site control document, often encompasses more land than the area of the final Development Site, but it may never be a lesser amount.
- Added are the survey and the engineer's Site Plan that are found in the Feasibility Report.
- Note: Any differences in the sizes of the land stated in any of the four responses should be explained in the space provided, e.g., more land was purchased and studied in the ESA than is projected to be used for the Development Site. We want to know any and all factors that may make the size of the FINAL Development Site different from that presented in application documents.
- Part 2 Site Control:
  - Complete the yellow highlighted cells identifying the seller, date of sale and any relationship between the seller and the Applicant and/or any member of the Development Team. Explain any relevant affiliations.
  - Identify all sellers of the property or any interest therein for the 36 months prior to January 3, 2022, and their relationship to the Applicant.
  - Be sure to include the date of last sale.
  - Indicate the document being presented as evidence of site control by marking the appropriate box and fill in the expiration date and estimated closing date of the contract for lease, purchase, or other form of conveyance as applicable.
  - If the Applicant will not have fee simple ownership of the property upon closing on the financing, please indicate the type of interest the Applicant will have in the property in the text box at the bottom of Part 2.
  - NEW: For Tax-exempt Bond Developments that do not include a request for Direct Loan or include the Department as the bond issuer, the Applicant must select one of the two boxes indicating whether the Site Control submitted to the BRB for the Certificate of Reservation to be issued is still valid OR that there have been changes to the Site Control since reviewed by BRB. If there have been changes the Applicant should include a description of the changes in the box provided.
- Part 3 Ingress/Egress and Easements: If land for ingress and/or egress and any easements is held separately from the property described in the site control documents, describe how the land is held. Documentation of rights of ingress/egress must be included within site control.
- Part 4 Re-platting or Vacating Requirement: If control of the entire proposed Development Site requires that a plat or right of way be vacated, evidence that the vacation/re-platting process has started must be included in the Application, and evidence of control of the entire Development Site must be provided by the time of Commitment, or Contract, as applicable.
- Part 5 30% Increase in Eligible Basis ("Basis Boost"): The "boost" may be granted to tax credit Developments in certain locations and/or for certain types of Developments. If the Development is in an eligible QCT, Rural, Supportive Housing, or in a high opportunity area, these boxes will autopopulate. If claiming the boost under §11.4(c)(2) or §11.4(c)(3)(D) or (E) or (F), mark the appropriate box.
  - If claiming eligibility for the boost for a Development located in a Small Area Difficult Development Area (SADDA), a SADDA map must be submitted that clearly shows the proposed Development is located within the boundaries of a SADDA.

https://www.huduser.gov/portal/sadda/sadda\_qct.html

If claiming eligibility for the boost by restricting additional units for households below 30% AMGI, note that the Application does not make this calculation and that applicants should reference §11.4(c)(3)(D) as well as §11.9(c)(1) and (2) of the QAP to ensure that enough units are set aside to meet these requirements.

For Competitive HTC Applications submitted in 2022, the 2022 lists of Qualified Census Tracts (QCTs) and DDAs are effective. For 4% HTC Applications, refer to §11.4(c)(4) of the QAP regarding

how the boost will be considered based on effective dates and other factors relating to QCTs and DDAs.

 If claiming eligibility for the boost for a Development located in a Qualified Opportunity Zone, a Qualified Opportunity Zone map must be submitted that clearly shows the proposed Development is located within the boundaries of an eligible census tract.
 Opportunity Zones - Map | opportunityzones.hud.gov

Per IRS Announcement 2021-10, the boundaries of opportunity zones are unaffected by 2020 census changes.

# Tab 12 - Supporting Documentation from Site Information Part III

Provide the site control document, title commitment or policy and each MFDL exhibit as applicable, according to the list given in the Application. <u>IMPORTANT</u>: For Applications involving scattered sites, please group all applicable items below, identifying the Site by the line number in the *Multiple Site Information Form* (*e.g.* if there are five different scattered sites, provide the site control, zoning, etc. for Site #1 in a group, and the same for Site #2, etc.)

- Evidence of Site Control: See §11.204(10) of the QAP for details regarding site control. Be aware that for Competitive HTC Applications the rules for scoring the submission of a pre-application are affected by site control.
  - If the evidence is not in the name of the Development Owner, then an Affiliate of the Development Owner must have site control that does not expressly preclude an ability to assign the Site Control to the Development Owner or another party.
  - If in the form of a lease or contract for lease, the existing lease must have 45 years remaining, or the contract must be for a minimum 45-year term.
  - For identity of interest transactions, refer to §11.302(e)(1) of the QAP regarding how the acquisition cost will be underwritten.
  - For scattered sites, if submitting multiple contracts, deeds, etc. each one must meet all of the requirements of §11.204(10) of the QAP. Each must clearly have the address identified and be consistent with the Scattered Site Information Form (e.g. If the Development consists of 3 parcels of Property, 3 contracts/deeds, etc. must be provided or one form of site control must clearly identify and cover all 3 parcels).
  - NEW: the definition of "Development" in §11.1(d)(38) of the QAP has been revised to clarify how scattered sites will be defined and how accessibility on scattered sites will be treated. If ingress and egress to a public right of way are not part of the Property described in the site control documentation, the Applicant must provide evidence of an easement, leasehold, or similar documented access, along with evidence that the fee title owner of the property agrees that the LURA may extend to the access easement.
- **Title Commitment or Title Policy:** See §11.204(12) of the QAP for detailed requirements regarding title documents.
  - Tax-Exempt Bond Developments that do not include a request for Direct Loan or include the Department as the bond issuer are exempt from this requirement.
  - The title commitment or policy should be in the name of the Development Owner. In addition, the current owner reflected on any title commitment or policy should match the current owner listed on any purchase or lease agreements.
  - If documentation is more than six months old prior to the beginning of the Application Acceptance Period a letter from the title company/Bureau of Indian Affairs indicating that nothing further has transpired on the policy, commitment, or status report must be provided.

- For **scattered sites**, a title for each separate Site must be submitted. Each must have the Site clearly identified. It must be consistent with the site control document submitted for the same piece of Property as well as the Scattered Site Information Form (e.g. if the Development consists of 3 parcels of Property, 3 separate labeled titles must be provided).
- Increase in Eligible Basis (For LIHTC):
  - If claiming eligibility for the boost for a Development located in a QCT, a QCT map must be submitted that clearly shows the proposed Development is located within the boundaries of a QCT.
     <u>In addition</u>, New Construction or Adaptive Reuse Developments must include a resolution if claiming eligibility for the boost for a Development located in a QCT with greater than 20% HTC Units per total households, pursuant to §11.4(c)(1) of the QAP.
  - If claiming eligibility for the boost for a Development located in a SADDA, a SADDA map must be submitted that clearly shows the proposed Development is located within the boundaries of a SADDA.
  - 30% Units used for the boost cannot be used to meet any scoring criteria or to meet any Multifamily Direct Loan program requirement.

# Tab 13 - Multiple Site Information Form

The Multiple Site Information Form was created as an aid to determining how lots and tracts that have separate descriptions fit together to form the Development.

- If a Development proposal requires the submission of more than one purchase contract, lease contract or deed to evidence Site Control, the Applicant must complete one block of the Multiple Site Information Form for each Property that will be aggregated into the Development.
- In general, the Application must sufficiently describe the properties in the contracts and deeds so that each Property can be identified within the survey(s) of the Development Site(s).
- Evidence must show that the Property determined by the survey of the Development Site is entirely under the Applicant's Control and any land that is purchased in excess of the Development Site must be described in a way that makes the excess area apparent in both quantity and location.
- In all cases, the Application must include a survey that indicates the legal description of each lot, alley, roadway and tract as described in the documents evidencing the Applicant's Control. If more than one survey is necessary to depict the land under control, the relative locations of the land should be clear and the fit of each part into the whole should be apparent. If a contract includes land that is only described by metes and bounds, a survey showing the boundaries corresponding to these same metes and bounds and labeled with the corresponding bearings and distances should be provided.
- NEW: In all cases, the Application must include an overlay plat of the Development Site, including any accessible pedestrian routes or private roads that the Development Owner controls, and any public road or similar barrier where the Development Owner has a written agreement with the public entity stating that the accessible route will remain for at least the term of the LURA.
- The desired result of these descriptions and drawings is a clear depiction of the land under the Applicant's Control and the relationship of this land to the Property that will be the Development Site(s). A further explanation of the information requested for multiple site development proposals is provided by the instructions for filling out the Multiple Site Information Form in the Application itself. *Note: Lines* **163-437 are hidden and available should additional spaces be needed.**

# **Tab 14 – Elected Officials**

- If a pre-application was submitted which correctly identified all the elected officials, and no renotifications or corrections are required (e.g., no information has changed), check the first box and leave the rest of the form blank.
- If a pre-application was submitted and additional notification or re-notification was required for any reason, check the second box. Complete the entire form, indicating the elected official(s) that were notified or re-notified prior to submission of the full Application.
- If no pre-application was submitted, check the third box and complete the entire form.
- Note that this form becomes part of the Certification of Notifications. For details regarding the notification requirements, refer to §11.203 of the QAP.

# Tab 15 - Neighborhood Organizations

- If a pre-application was submitted which correctly identified all the Neighborhood Organizations, and no re-notifications or corrections are required (e.g., no information has changed), check the first box and leave the rest of the form blank.
- If a pre-application was submitted and additional notification or re-notification was required for any reason (whether changes to the Application or to the Neighborhood Organization), check the second box. Complete the entire form, indicating the Neighborhood Organization(s) that were notified or re-notified prior to submission of the full Application.
- If no pre-application was submitted, check the third box and complete the entire form.

This includes <u>all Neighborhood Organizations on record with the state or county 30 days prior to the</u> <u>beginning of the Application Acceptance Period</u> whose boundaries include the entire proposed Development Site.

#### Part 3 – Development Activities

### **Tab 17 – Development Narrative**

The Development Activities tabs are colored red, and contain all information regarding the planned construction on the Site. This includes physical features, such as architectural drawings, Development amenities, and Target Population.

- Part 1 Construction Type: Choose one construction type from the drop-down menu and answer all appropriate questions. Note that Applications proposing adaptive reuse must select "New Construction" as the construction type and select "Adaptive Reuse" as the secondary type ((adaptive reuse for new construction or rehab for MFDL). If questions are not relevant, answer with N/A, leaving no yellow highlighted cells blank.
- NEW: if Application is proposing to be an additional phase to an existing, previously awarded Development, indicate the name of the existing Development and the Application ID associated with that Development.
- Part 2 Target Population: Identify the Target Population from the drop-down menu provided. Refer to §11.1(d)(47) of the QAP for more information on how Elderly Development is defined. If selecting Elderly because the proposed Development receives federal funding that has a requirement for a preference or limitation for elderly persons or households, but must accept qualified households with children, complete the statement in this section by choosing the funding source from the drop-down menu in the space provided and submit supporting documentation for that financing behind the tab. To the extent that the Development will receive other funding that has a requirement for a preference

or limitation with regard to population(s) served, a text box is available for Applicants to indicate the type of funding and the preference or limitation imposed by that type of funding.

NOTE: Supplemental Allocations made from the 2022 ceiling to Elderly Developments in such tracts will be included in calculating the allocated Elderly credits in that region, thereby reducing the available credits for Elderly Developments in that region for 2022 Competitive HTC Applications.

- Part 3 Staff Determinations: If a staff determination was made pursuant to §11.1(k), mark the box with an "x" and submit a copy of the determination behind this tab. If a waiver was previously approved by the Board, mark the box with an "x" and submit a copy of the Board write-up behind this tab. If no determination or waiver was required, simply leave the box blank.
- Part 4 Narrative: Applicants are required to provide a brief development narrative and should also use this space as an opportunity to explain any unique circumstances surrounding the proposed Development. Unless there are unusual aspects of the Development, the narrative should be one sentence, such as a statement that the Development is a fee simple, garden style apartment complex that is typical for the Target Population. If there are unusual aspects, such as those listed below, the narrative must describe them:
  - unusual or complex Site Control arrangements and/or relationships between buyer and seller or landlord and tenant, e.g., condominium, leasehold, leased fee, Related Parties, etc.;
  - 0
  - o unusual building types, e.g., mid-rise, high-rise, modular construction, historic structure;
  - uses other than residential rental units, e.g., structured parking garage, commercial space (retail, office, etc.), community center, etc.;
  - rental subsidies and/or operating subsidies (summary in Development Narrative with detail in Financing Narrative);
  - o age or population restrictions;
  - o considerations regarding general public use requirements and the Integrated Housing Rule;
  - descriptions of unusual tenant services; e.g., if space will be provided for medical services/exams, state clearly who will provide those services to ensure no violation of §11.101(b)(1)(A)(iii) of the QAP;
  - o Unit configuration changes on Rehabilitation Developments;
  - o any and all issues that would require approval or clearance by staff or the Board.

Please double-check that any specific information about the Development that is also provided elsewhere in the Application is consistent. For example, if the narrative describes 4 residential buildings, then the architectural plans and Building/Unit Configuration form should reflect the same.

- Part 5 Funding Request: Applicants should carefully fill in all relevant cells highlighted in yellow. This form is used to auto-populate other parts of the Application, including the scoring item related to Leveraging of Private, State and Federal Resources. Applicants are encouraged to review this form carefully for errors.
  - There is no verification of funding amounts built into the Application, so Applicants should also be aware of any funding limit requirements before completing this form.
  - Clicking on the funding sources (Multifamily Direct Loan, Housing Tax Credits, etc.) will link Applicants to the Summary of Sources and Uses page in the finance section. That section also links back to this page so that funding requests can be manipulated easily as Applicants develop their financing structures.
  - NOTE: Any Supplemental Allocation of credits awarded will carry a value of \$1.50 for every \$1.00 Supplemental Allocation awarded when calculating the \$3 million maximum for all 2022 Applications.
- Part 6 Set-Aside: This section is applicable to Multifamily Direct Loan and Competitive HTC Applications only.

- Applicants will be asked to submit the appropriate supporting documentation for the set-aside at different parts of the Application.
- Selections for At-Risk and USDA are independent of each other. Only select both if both apply.
   You can be At-Risk without being USDA, and the opposite is true. Only select what is true for your application.
- o For the MFDL selections, indicate which NOFA applies and which Set-Aside applies.
- For Competitive HTC Applications seeking pre-application participation points, Set-Asides may not be changed from pre-application to Application.
- NOTE: The Supplemental Allocation amount for any Application participating in a set-aside receiving a Supplemental Allocation from the 2022 ceiling will be attributed to the relevant 2022 set-aside.
- Part 7 Previously Awarded State and Federal Funding: All cells highlighted in yellow require data entry or selection by the Applicant. If a particular question is not applicable to the Application, type in "N/A."
- Part 8 Qualified Low Income Housing Development Election: This applies only to HTC (9% and 4%) Applications. Applicants should understand that once an election is made it is irrevocable. Applicants are also encouraged to check this election against the Rent Schedule to ensure that there are enough 50% or 60% Units (whichever is applicable) to be consistent with the election, or that the average does not exceed 60% AMFI if electing income averaging, and, for competitive HTC Applications, that the average does not exceed the percentage pursued through competitive scoring in §11.9(c)(1)(C) or (D).

Remember: 20/50 requires ALL Units in the set-aside to be 50% or less and they can <u>NEVER</u> rise to 60%. 40/60 allows for Units to be at 50%, and they can rise to 60% in the future.

# Tab 18 - Development Activities Part I

This tab is divided into 4 parts, all of which need to be completed for all Applications. The selections made here serve to certify that the Development will meet various requirements under §11.101 of the QAP.

- Part 1 Common Amenities The number of units and points will auto-populate. Applicants proposing scattered site Developments should review this rule carefully in order to determine the appropriate number of points.
- Part 2 Unit Requirements Mark the one appropriate highlighted cell each from Part A and Part B.
- Part 3 Resident Supportive Services Mark the highlighted cell that is applicable.
- Part 4 Development Accessibility Requirements Mark the appropriate cells. Applicants should pay special attention to ensure that the design of the Development is in compliance with the rules found at §11.101(b)(8) of the QAP.

# Tab 19 - Development Activities Part II

This tab is divided into 10 parts. All items on this form relate to scoring criteria. Except for Parts 2 and 3 which relate to MFDL, the selections made here will populate the self-score form.

- Part 1 Size and Quality of the Units: Mark the appropriate highlighted cell. Points claimed will autopopulate.
- Part 2 Rent Levels/Tie Breaker for Direct Loan Program: Only Applicants applying for MFDL need to complete this part. Applicants electing to restrict Units at 30% AMGI for Competitive HTC or income averaging purposes may not count those HTC-layered Units for point scoring under 10 TAC §13.6(e). However, 40% AMGI, 50% AMGI, and 60% AMGI Units that are layered with 30% AMGI Units for Direct Loan purposes may count for point scoring under §13.6(5). Points claimed here do not affect the 9%

HTC self-score and will only appear on the MFDL Self Score tab (6b). Additionally, MFDL Applicants can indicate the percentage of 30% AMGI Units that they would restrict to 15% AMGI in the event of a tie with another Application or Applications.

- Part 3 Subsidy Per Unit for Direct Loan Program: Only Applicants applying for MFDL need to complete this part. MFDL Applicants can indicate one of three lower per unit subsidy limits that they would like to voluntarily use to determine the number of Direct Loan or NHTF units required. MFDL Applicants should use the 2022 Direct Loan Unit Calculator Tool to confirm that all necessary cost allocation and subsidy layering requirements are met.
- Part 4 Income Levels of the Residents The Rent Schedule must be completed before a score can be calculated.

For Applications electing 20% at 50% or 40% at 60%: Note that the structure and scoring for this item has changed.

- The *Total Number of Low-Income Units at 50% or less of AMGI* will auto- populate from the Rent Schedule.
- You must enter (in the second box) the number of 30% Units from the above number that will be used for points under §11.9(c)(2) of the QAP. **NOTE: This number cannot be greater than but can be less than or equal to the total number of 30% Units indicated in the Rent Schedule.**
- You must enter (in the third box) the number of 30% Units that will be used to satisfy the requirements of §11.4(c)(3)(D) related to the Increase in Eligible Basis (30% boost). <u>Applicants not</u> requesting the boost or achieving the boost under another provision (QCT, Rural, etc.) should leave this box blank.
- The fourth box will subtract all of the 30% Units used for either points or the boost from the total number of Units at 50% or less of AMGI.
- The fifth box will calculate the percentage of Units at or below 50% of AMGI available for points under §11.9(c)(1) of the QAP.
- The boxes to the right of the scoring items will populate based on the information entered. This is to allow the Applicant to see the score supported by the entries. These scores do not populate the Self Score form. Select your score in the yellow box at the end of the scoring item.

#### For Applications electing income averaging:

- See the income average calculation worksheet added under Tab 24a. Based on data entered in the Tab 24 worksheet, the average income percentage calculation will populate. Changes must be made on the calculation worksheet if the average is not what the Applicant intended. <u>Include this</u> worksheet in both the Excel and PDF versions of the Application.
- Select requested points in the yellow highlighted cell (if requesting points).
- Part 5 Rent Levels of the Residents Select the highlighted cell that is applicable. The Rent Schedule must be complete before a score can be calculated, and the Total Points claimed will not auto-populate if more than one box is marked. NOTE: There is no calculation to determine eligibility for points. Applicants need to double check that points claimed here are consistent with the number of Units represented in Part 3 cell B36, "Number of Units used to score points under §11.9(c)(2)."

#### IMPORTANT !!! Income & Rent Levels of Residents Worksheet -

#### The worksheet does not apply for those Applications electing income averaging.

Except for the income averaging portion, Parts 3 and 4 above both deal with income targeting and are similar in many ways. However, it is important to note that the Income Levels of Residents awards points for the number of Units at or below 50% AMGI, which may include 30% Units. The Rent Levels of Residents awards points solely on the number of Units at 30% AMGI. It is extremely important that the same 30% Units are not counted for both scoring items. Staff created a table located outside of the print area of the Development Activities exhibit (Tab 19a) to assist Applicants in determining their eligibility for points. The worksheet needs to be submitted in the PDF

Application. The worksheet is a tool for use by Applicants to determine their eligibility for points under §§11.9(c)(1)(A) or (B) and 11.9(c)(2) of the QAP depending on how many total LI Units are proposed.

- Column (a) contains a highlighted yellow cell that represents the total number of LI Units. Applicants <u>can manipulate</u> this cell to determine the number of Units at or below 50% AMGI needed for points under §11.9(c)(1) and the number of LI Units left over to qualify for points under §11.9(c)(2).
- Once the *Rent Schedule* has been completed, the top right-hand corner of the worksheet pulls from it the total number of low-income (LI) Units as well as the total number of 30% Units. These two numbers *cannot* be manipulated.
- Right above column (a), there is a cell for Applicants to input the number of 30% Units being used to satisfy the boost provision under §11.4(c)(2)(D); applicants not requesting the boost or achieving the boost under another provision (QCT, Rural, etc.) should not enter anything into this cell in order to effectively use the worksheet. TIP: In order to double-check the final Application submission and eligibility for points, this number should equal the red bolded number that auto-populates in the right-hand corner.

<u>Applicants should always independently verify that the calculations are correct and that the</u> <u>spreadsheet is not rounding.</u> Staff attempts to include calculations in certain areas as a courtesy but it is the Applicant's responsibility to verify that their Application meets the underlying rules.

- Part 6 Resident Supportive Services: This is a scoring item for all 9% HTC and MFDL Applications. Select a highlighted cell if applicable (Note that the score will not populate if both of the first two boxes are selected.
- Part 7 Resident Populations with Special Housing Needs: This is a scoring item for all 9% HTC Applications.
  - This is now a **<u>three</u>**-part scoring item worth up to 3 points. Refer to the rule for all of the requirements for the scoring items:
    - In Part A, the Applicant elects to commit at least 5% of the total Units for Persons with Special Housing Needs. Units identified for this scoring item may not be the same Units identified previously for the Section 811 Program. Part A is worth two points.
    - One point can be scored in Part B only if points were elected in Part A. In Part B, the Applicant elects to commit at least an additional 2% of the total Units to Persons referred from the Continuum of Care or local homeless service providers to be made available for those experiencing homelessness.
    - In Part C, the Applicant elects to provide a preference for leasing units to low income veterans. The Development must be located in a county with a population of 1 million or more, but less than 4 million, and must be located not more than two miles from a veteran's hospital, veteran's affairs medical center, or veteran's affairs health care center (which include all providers listed under the Veteran's Health Administration categories, excluding Benefits Administration offices, listed at this link <a href="https://www.va.gov/directory/guide/fac\_list\_by\_state.cfm?State=TX&dnum=ALL">https://www.va.gov/directory/guide/fac\_list\_by\_state.cfm?State=TX&dnum=ALL</a>). (1 point)
- Part 8 Pre-application Participation: Mark the highlighted cell if claiming points.
- Part 9 Extended Affordability: Mark the highlighted cell of the applicable election if claiming points.
- Part 10 Historic Preservation: If claiming points for Historic Preservation, all yellow boxes must be marked for the appropriate score box to populate. Documentation must be submitted behind this tab. A letter from the Texas Historical Commission stating that the property is already a Certified Historic Structure OR that the Commission has established preliminary eligibility for the structure are acceptable for points.

- Part 11 Right of First Refusal: Mark the highlighted cells if claiming points.
- Part 12 Funding Request Amount: Mark the highlighted cell if claiming points.

# Tab 19a - Income levels of Tenants and Rent Levels of Tenants

This tab shows the eligible points based on the income and rent levels of tenants. Enter the number of units and the number of units used for the 30% boost.

# Tab 20 – Existing Development Information

This form is divided into three sections which are all relevant to specific types of Applications. See the headings for each part to determine if it is applicable.

- Part 1 At-Risk Set-Aside (Competitive HTC Developments applying under the At-Risk Set-Aside ONLY):
  - Section A: Mark the highlighted cell next to all applicable subsidies or benefits. Mark each condition that is applicable.
  - Section B: If the At-Risk units are owned by a Public Housing Authority, mark each box that is applicable. Be sure to include all applicable information for RAD Developments. The Application should indicate the PIC under which the RAD Units proposed for the Development have been reserved.
  - The boxes under Part C should be marked for all applicable At-Risk Developments.
- Part 2 Existing Development Assistance (All Applications)
  - Section A. Indicate the type of assistance the Development is expected to have or continue from the drop down box and include a brief description of the restrictions or subsidies in the space provided. Fill in the remaining highlighted cells based on the information in the contract which should be included behind Tab 35.
  - Section B. If claiming acquisition credits in an HTC Application, fill in all applicable highlighted cells.
- Part 3 Lead Based Paint (Multifamily Direct Loan Applications Only). If the Development was constructed before January 1, 1978 mark each of the highlighted cells that applies.

# **Tab 21 - Occupied Developments**

- If any structure on the Development Site is occupied at any time after the beginning of the Application Acceptance Period, even if demolition is proposed, or if a federal subsidy is being transferred from another site and the costs of relocation will be part of the Total Development Costs one of the following items must be provided (Mark the appropriate box):
  - Historical monthly operating statements for 12 consecutive months ending not more than three (3) months from the first day of the Application Acceptance Period; or
  - The two most recent consecutive annual operating statement summaries; or
  - The most recent consecutive six months of operating statements and the most recent available annual operating summary; or
  - o All monthly or annual operating summaries available.
- Each of the following items, as applicable, must be provided:
  - A rent roll not more than 6 months old as of the first day of the Application Acceptance Period that discloses the terms and rates of leases, rental rates offered at the date of the rent roll, Unit mix, and tenant names or vacancy. The rent roll should not be included in the Application, submit it as a separate document to protect resident information. Ensure rent rolls do not include unnecessary information, such as identifying who lives in mobility accessible Units.

- A written explanation of the process used to notify and consult with the tenants in preparing the Application,
- o A relocation plan outlining relocation requirements and a budget with an identified funding source,
- any documentation necessary for the Department to facilitate, or advise an Applicant with respect to or to ensure compliance with the Uniform Relocation Act and any other relocation laws or regulations as may be applicable, and
- Evidence that a relocation plan has been submitted to the appropriate legal or governmental agency.
- If one or more of the above is not applicable, based upon the type of occupied structures on the Development Site, provide an explanation in the highlighted box.

# **Tab 22 – Architectural Drawings**

Make sure all drawings are LEGIBLE. *Do not submit drawings above and beyond those required under the rules*. Anything submitted beyond what is required must be reviewed by staff and will slow down the review process.

**DO NOT SUBMIT LAYERED PLANS. If when you open your plans the document loads a little bit at a time, the document is layered and we cannot accept it.** In order to reduce the file size and speed review of drawings, Applicants are encouraged to submit plans as 300dpi images. Following these steps in Adobe Acrobat will convert most plans:

File > Print > Printer: Adobe PDF > Advanced > Settings: Custom > [V] Print As Image 300dpi > OK Properties > Adobe PDF Settings > Default Settings: High Quality Print

As a guard against inconsistencies in the Application, if accessible units are of the same floor plan/unit type as other units, Applicants are not required to specially denote such accessible units within the architect's table or Building/Unit Type Configuration exhibit as long as these units are specified in the site plan or building floor plans.

- Site Plan NOTE: Be sure that your architect follows the list closely.
- **Building Floor Plans** must be submitted for each building type. Building floor plans must include the locations of the accessible Units and must also include square footage calculations for balconies, breezeways, corridors and any other areas not included in Net Rentable Area. These must also include the exterior dimensions (exterior stud face to exterior stud face) of each building type.
- If average income is elected, application must provide assurance that 20%, 30%, 40%, 50%, 60%, 70% and 80% Unit designations are/will be dispersed across all Unit Types in a manner that does not violate fair housing laws. (10 TAC §10.605).
- Unit Floor Plans must be submitted for each Unit type and must include the square footage for each type of Unit. Applications for Adaptive Reuse are only required to submit Unit floor plans for each typical Unit type and for all Unit types that vary in NRA by more than 10% from the typical Unit of each type. Unit floor plans must be submitted for the accessible Units for all Developments and must include the exterior dimensions (exterior stud face to exterior stud face) of each Unit Type
- Building Elevations must be submitted for each side of each building type (or include a statement that all other sides are of similar composition to the front) and must include percentage estimates of exterior composition of each elevation, roofing material and proposed roof pitch. Rehabilitation and Adaptive Reuse Developments may submit photographs if the Unit configurations are not being altered and after- renovation drawings must be submitted if Unit configurations are proposed to be altered.

Applicants are encouraged to submit architectural plans grouped by type of plans (e.g., building floor plans for all buildings, followed by unit plans for all units, followed by elevations for all buildings) as opposed to building by building (e.g., all plan sheets for building one, all plan sheets for building two).

# Tab 23 – Specifications and Building/Unit Configuration

- Specifications and Amenities Required for <u>all</u> Development types (i.e. New Construction, Rehabilitation, etc.); no exceptions. Complete all yellow highlighted cells as applicable. Under parking requirements, indicate number of spaces of each parking type that will be free of charge and number of spaces that will be available to tenants for a fee.
- **Building/Unit Configuration** Information on this chart should be consistent with the *Rent Schedule* and the architectural drawings. **For Supportive Housing Applications Only:** The breakdown of common area square footage at the bottom of the page must agree with the architectural plans.
  - This form includes worksheets 23a, 23b, 23c and 23d. These worksheets will help you determine the distribution of mobility and hearing/visual accessible Units and accessible parking spaces. Include these worksheets in the Application.
  - Specifics about parking:
    - Basic requirement: The number of parking spaces must be adequate and consistent with local code, unless there is no local code, in which case the requirement is one and a half (1.5) spaces per Unit for non- Elderly Developments and one (1) space per Unit for Elderly Developments. The minimum number of required spaces must be available to the tenants at no cost.
    - ADA Chapter 2 Section 208 standards <u>always</u> apply to all parking in every development. In some instances, Fair Housing Accessibility (FHA) requirements will also apply. Below are links to both standards.

https://www.ada.gov/regs2010/2010ADAStandards/2010ADAStandards.pdf https://www.huduser.gov/publications/pdf/fairhousing/fairch2.pdf

- DO NOT USE THE INFORMATION AT THE BOTTOM OF THE FORM UNLESS YOUR APPLICATION PROPOSES SUPPORTIVE HOUSING.
  - Per §11.9(e)(2) of the QAP related to Cost of Development per Square Feet: If the proposed Development is a Supportive Housing Development, the NRA will include Common Area up to 75 square feet per Unit, of which at least 50 square feet will be conditioned.

If a revised form is submitted during the application review process, indicate the date of submission at the bottom of the form.

# Tab 23d – Engineer/Architect Certification:

- This certification must be executed by the Development engineer or accredited architect can be found on the Department's website at <a href="http://www.tdhca.state.tx.us/multifamily/apply-for-funds.htm">http://www.tdhca.state.tx.us/multifamily/apply-for-funds.htm</a>.
- New Construction Direct Loan Applicants must have the architect certify Development Site is sufficient in size, exposure, and contour to accommodate the number of Units proposed.
   NOTE: If the Architect has not signed the accessibility forms in Tab 23 of the Application, the certification requires a separate statement be submitted that describes how the accessibility requirements for the physically accessible/hearing and visual impaired Units will be met, along with related parking requirements. Be sure this statement is attached to this certification.

• The form must be signed, and dated. *No hard copy with original signature/stamp is required, only a scanned copy within the final PDF file. However, a signed and stamped original must be retained and provided on request.* 

#### Part 4 – Development Financing

#### Tab 24 – Rent Schedule:

- Submit the final *Rent Schedule* after deleting any rows that indicate zero (0) as the unit count. The *Rent Schedule* has been intentionally placed immediately following the *Building/Unit Configuration* exhibit in an effort to reduce the number of inconsistencies.
  - Gross Rent cannot exceed the HUD maximum rent limits unless documentation of project-based rental assistance is provided.
  - The unit mix and net rentable square footages must be consistent with the site plan and architectural drawings.
  - If any non-rental income is included, describe the source(s) of the income. "Misc" or "Etc." in the income description is not acceptable.
  - If the Development includes loft/efficiency Units, label these Units as "0" bedrooms as provided in the drop-down list.
  - If applying for Multifamily Direct Loan funds, the column titled "MFDL-HOME Units" also includes the Income level required for each MF Direct Loan Unit designation.
  - If applying for MFDL funds, please use the NHTF Units column to indicate Direct Loan units (if applicable).
  - If TDHCA is the bond issuer, fill in the TDHCA MRB Units column.
  - •

#### • Tax-Exempt Bond Developments ONLY.

- Choose the applicable Private Activity Bond Priority from the drop-down list.
- Priority must be designated, as submitted to the Bond Review Board, regardless of Bond Issuer. The priority designations include the following:
  - Priority 1(a): Set-aside 50% of the Units at 50% AMGI and 50% at 60% AMGI.
  - Priority 1(b): Set-aside 15% of the Units at 30% AMGI and 85% at 60% AMGI.
  - Priority 1(c): Set-aside 100% of the Units at 60% AMGI for Developments located in a census tract with a median income that is higher than the median income of the county, MSA or PMSA in which the census tract is located.
  - Priority 2: Set-aside 80% of the Units at 60% AMGI; up to 20% of the Units can be at market rate.
  - Priority 3: Includes any qualified residential rental Development. Market rate Units can be included under this priority.
- **Cost of Development per Square Foot.** These cells will calculate automatically when both the *Rent Schedule* and *Development Cost Schedule* are completed.
  - Points for this item will be selected at the end of the Development Cost Schedule.

### Tab 24a – Average income calculator

- Average Income Distribution Tool: the worksheet that was previously included in the space to the right of the Rent Schedule form is now Tab 24a and must be included in the Excel and PDF application if proposing Income Averaging.
  - Enter information in the yellow boxes as applicable. Other boxes will auto-populate.

- A number, even if it is zero, must be entered in the box for "Number of 30% Units used for 30% boost."
- The average will not calculate unless a number is entered for the boost Units and the table is completed.
- If this does not apply to you, skip this section.

If a revised form is submitted during the application review process, indicate the date of submission at the bottom of the form.

# Tab 25 – Utility Allowances:

- Where the Applicant uses any method that requires Department review, including applications for Direct Loan, such review must have been requested prior to submission of the Application.
- Drop down lists are provided to identify "Who Pays" for the utility service and what type of "Energy Source" will be used.
- If Development is **all bills paid**, utilities and energy source is still required.
- The "Total paid by tenant" calculates only those energy sources for which it is indicated the tenant pays.
- Remember to include your support documentation:
  - o Current PHA utility allowances sheet
  - o USDA Rural Housing Services utility schedule (for RHS-regulated buildings)
  - HUD utility schedule (for HUD-regulated buildings)
  - TDHCA <u>pre-approval</u> of the following is required prior to application submission (10 TAC §10.614(k)):
    - HUD Utility Schedule Model
    - Written Local Estimate
    - Energy Consumption Model
    - Actual Use Method/Agency Estimate

**NOTE:** More information can be found at: <u>http://www.tdhca.state.tx.us/pmcomp/utility-allowance.htm</u>

# If a revised form is submitted during the application review process, indicate the date of submission at the bottom of the form.

#### Tab 26 – Annual Operating Expenses:

- Fill in all yellow highlighted cells.
- You must describe any "Other" cost included in any of the expense categories. "Misc" and "Etc." are not acceptable descriptions. The cells state "describe" in red to remind you to enter a description.
- Annual Debt Service should be consistent with information provided in the Summary of Sources and Uses of Funds form as well as the 15 Year Pro Forma.
- Expense per Unit, Expense to Income ratio, and Debt Service Ratio will be calculated automatically. Applicants should familiarize themselves with the underwriting rules (Subchapter D of the QAP) regarding thresholds for these items.
- If Bond Trustee or bond compliance fees are included elsewhere in the Application, provide an explanation of where and why.

If a revised form is submitted during the application review process, indicate the date of submission at the bottom of the form.

### Tab 27 – 15 Year Pro Forma:

- Refer to §11.302(d) of the QAP regarding the underwriting analysis for a discussion that encompasses the items in the pro forma.
- Any deferred developer's fee must be shown to be fully repaid by year 15.
- Enter rental concessions as a negative value.
- You must describe any "Other" debt service included in the pro forma.
- The form includes an optional certification, signature, and contact information for the lender for Competitive HTC Applications claiming points under §11.9(e)(1) of the QAP. A signature is required for all Tax-Exempt Bond applications.

If a revised form is submitted during the application review process, indicate the date of submission at the bottom of the form.

### Tab 28 – Offsite Costs Breakdown

- This form must be completed if there are any offsite costs associated with the Development, whether or not they are included in the *Development Cost Schedule*. For example, if offsite costs are embedded in the acquisition costs, this form must be completed. If there are any unusual circumstances surrounding the costs and/or payment of off-site costs, please include an explanation behind this tab.
- The form must be completed, signed and sealed by a professional engineer. See §11.204(8)(E)(ii) of the QAP.
- If any Off-site Costs are included in Eligible Basis:
  - A letter from a certified public accountant must be submitted allocating which portions of those costs should be included in Eligible Basis; and
  - If off-site costs are based on PLR 200916007 the certified public accountant must provide a statement of findings describing the facts relevant to the Development and that the fact pattern matches the PLR 200916007.

If a revised form is submitted during the application review process, indicate the date of submission at the bottom of the form.

### Tab 29 - Site Work Costs Breakdown

- This form is applicable to all Developments, regardless of the amount of Site Work cost attributed to the Development.
- If the Site Work cost is above \$15,000 per Unit and are included in Eligible Basis, a letter must be provided from a certified public accountant allocating which portions of those site costs should be included in Eligible Basis.
- The total Site Work costs entered in this exhibit should match the amount reflected in the *Development Cost Schedule.*

If a revised form is submitted during the application review process, indicate the date of submission at the bottom of the form.

# Tab 30 – Development Cost Schedule

- All applicable yellow highlighted cells under the Total Development Summary (columns C, D, and E) should be completed. A section for notes regarding the costs is provided as well; this should be used to add any information that could be helpful for the underwriting review, to explain line items that may be particularly low or high costs.
- This form separates contingency from general requirements, overhead and profit. "Voluntary Eligible Building/Hard Costs" allows the Applicant to list the <u>actual</u> building and hard costs in the schedule on line 75, then indicate only the amount of the actual costs to be used to score points under §11.9(e)(2) Cost per Square Foot. The Applicant should adjust the voluntary number until the desired percentage is reached. The score will be entered at the end of the form.
- **Supportive Housing Developments** should review the "Specifications and Building/Unit Type Configuration" form to ensure that information required for such developments is entered at the bottom of that form. Per §11.9(e)(2) of the QAP related to Cost of Development per Square Feet: If the proposed Development is a Supportive Housing Development, the NRA will include Common Area up to 75 square feet per Unit, of which at least 50 square feet will be conditioned.
- Where development costs are reduced by contributions by local government entities for the purpose of scoring points under §11.9(d)(2) Commitment of Development Funding by Local Political Subdivision, those reductions should be indicated in the "Notes" column next to the cost.
- **<u>NOTE</u>**: No syndication costs should be included in the Eligible Basis.
- The "Credits Supported by Eligible Basis" cell is automatically calculated. This figure should be equal to or greater than the annual Housing Tax Credit Funding Request.
- IMPORTANT: If a 130% High Cost Area Adjustment is included in the *Development Cost Schedule* the Application should meet one of the criteria identified in §11.4(c) of the QAP and indicate under which criteria the Application qualifies for the Eligible Basis boost in Part 3 of the *Site Information Form Part III.*
- You must describe any "Other" costs reflected in the Cost Schedule. The cells will prompt you when an amount is inserted to "please specify" under a footnote.
- Request points for §11.9(e)(2) Cost per Square Foot for Competitive HTC Applications.
- Include the contact name and phone number in the space provided of the person providing the cost estimate for the Hard Costs.

If a revised form is submitted during the application review process, indicate the date of submission at the bottom of the form.

# Tab 31 - Financing Narrative and Schedule of Sources:

- Identify the name of each Financing Participant in the left-hand column. (Note that Department Funds have been auto populated based on data entered on the Development Narrative Tab, and are hyperlinked to move back and forth between tabs.)
- Choose the Funding Descriptions from the drop-down list for *Debt* and *Third Party Equity*:
- <u>Where there are financial contributions by local government entities for the purpose of scoring</u> <u>points under</u> §11.9(d)(2) Commitment of Development Funding by Local Political Subdivision, those contributions should be entered as debt, a grant, or "Other", as applicable.
- Match (MF Direct Loan only) is included as "Other".
- Note that the Funding Description column under "Deferred Developer Fee" and "Other" do not have drop-down menus. Applicants should write in a funding description.

- For each source identified you are required to include the interest rate, amortization, term and syndication rate, where applicable. THE INFORMATION INCLUDED HERE MUST BE CONSISTENT WITH THE FINANCING NARRATIVE, TERM SHEETS, AND DEVELOPMENT COST SCHEDULE.
- The priority of lien must be indicated in the "Lien Position" column for interim and permanent financing.
- Total sources of funds in the "Permanent Period" portion of the form must equal the total uses of funds reflected in the *Development Cost Schedule*.
- Complete the financing narrative, **again ensuring that any information entered here is consistent** with the other exhibits in the Application. The narrative should identify any non-traditional financing arrangements; use of funds with respect to the Development; funding sources including construction, permanent, bridge loans, rents, operating subsidies, and replacement reserves; and commitment status of funding sources for the Development.

If a revised form is submitted during the application review process, indicate the date of submission at the bottom of the form.

# Tab 32 – Financial Capacity and Construction Oversight (Direct Loan Applications only)

This tab is applicable for the Department's Direct Loan Applications if: (1) the Direct Loan amount to more than 50% of the Total Housing Development Cost, except for Developments also financed through the USDA-515 program, or (2) the Direct Loan is the only source of Department funding (no HTCs are being requested) for the Development. Place the documentation described in the tab behind the tab.

# Tab 33 - Matching Funds (Direct Loan Applications only)

This form is applicable for Multifamily Direct Loan Applications, only. Detail the type of Match, amount, and source in the appropriate columns. See the Match Guidance section of the tab page as well as 10 TAC §13.2(6) and the NOFA for information and requirements about Match. Match in the amount of at least the minimum percentage of the MF Direct Loan funds requested, pursuant to the applicable NOFA, must be documented.

# Tab 34 - Finance Scoring (Competitive HTC Applications only)

This form is divided into 3 parts and is only applicable to Competitive HTC Applications.

- Part 1 Commitment of Development Funding by Local Political Subdivision (LPS) (§11.9(d)(2)) To request the point, enter the name of the Local Political Subdivision providing the funding in the highlighted box at the top of this part. Indicate in the following three check boxes that the letter meets each of these criteria. The letter must indicate the dollar value of the contribution and the dollar value of the contribution must be reflected in the Application. If the contribution reduces costs, it must be noted on the Development Cost Schedule. If the contribution is in the form of a loan, grant or similar instrument, it must be included with the development sources and uses. Contributions must equal \$500 or more if the Application is Urban and \$250 if the Application is Rural or USDA. The letter committing the funding and naming the same Local Political Subdivision named in the top box of this scoring item must be present in the "Tab 35. Supporting Docs." The total points claimed will auto-populate the score box only if the boxes above it have entries.
- Part 2 Financial Feasibility (§11.9(e)(1) Make only one selection from the options listed on the form in this section. The Total Points Claimed will auto-populate based on your selection. As support for these points, submit both a 15-year pro forma itemizing all projected income and

expenses, signed or otherwise acknowledged by the permanent or construction lender AND a lender letter indicating financial feasibility and/or acceptable Principals. A template exists for an acceptable letter but an alternative letter may be used, as long as it contains the same information as the template.

- Part 3 Leveraging of Private, State, and Federal Resources (§11.9(e)(4)
  - At least 5% of the total Units must be restricted to 30% AMGI. The form will calculate the percentage based on the information reflected in the *Rent Schedule*.
  - If the Development leverages CDBG Disaster Recovery, HOPE VI, RAD, or Choice Neighborhoods funding, mark the appropriate box.
  - The form will calculate Housing Tax Credit funding request as a percent of Total Housing Development Cost based on information reflected in the *Development Narrative* and the *Development Cost Schedule*. Note that the rule calls for the funding request to be LESS THAN a certain percentage without rounding.
  - No more than 50% of the developer fee can be deferred to be eligible. **NOTE:** This form does **not** perform this calculation.
  - No supporting documentation is necessary unless claiming points based on a commitment of CDBG-DR, HOPE VI, RAD or Choice Neighborhood Funding.

NOTE: Remember to select the points being requested from the drop-down in the "Total Points Claimed" field. Although the form will calculate eligible points based on the information provided, the points requested WILL NOT auto-populate.

# **Tab 35 – Supporting Documentation**

- Evidence must be consistent with the *Summary Sources and Uses of Funds* and *Financing Narrative*. If changes occur, update the form to match the new information.
- Executed Pro Forma from a Permanent or Construction Lender (if requesting points for financial feasibility and for Tax-Exempt Bond Developments). The pro forma must include:
  - the first 5 years and every fifth year thereafter for a 15 year period;
  - o all projected income, operating expenses, and debt service;
  - the general growth factor applied to income and expense;
  - a minimum 1.15 DCR throughout the 15-year HTC Compliance Period and/or Multifamily Direct Loan Federal Affordability Period for all Third Party lenders that require scheduled repayment.

o ;

- o signature and contact information of an authorized representative of the lender.
- Letter from lender regarding approval of Principals.
- Include term sheets for all interim and permanent financing that are consistent with other parts of the Application, and provided in one or more of the forms identified and include the requirements set forth in §11.204(7)(A)-(B) of the QAP. **Reminder!!** Term sheet must include an acknowledgment of the amounts and terms of all other anticipated sources of funds or the Sources and Uses must be signed or otherwise acknowledged by an authorized representative from each funding source.
- For Developments proposing to refinance an existing USDA Section 514, 515, or 516 loan, a letter from the USDA confirming the outstanding loan balance on a specified date and confirming the Preliminary Assessment Tool has been submitted by the Applicant to USDA. The loan amount that is reported on the Schedule of Sources (Tab 31) and that is used to determine the acquisition cost must be the Applicant's estimate of the projected outstanding loan balance at the time of closing as calculated on the Department's USDA Principal Balance Amortization exhibit to be submitted with the application.

- **Reminder:** For Direct Loan Applications or Tax Exempt Bond Applications with TDHCA as the issuer utilizing FHA financing, the Application shall include applicable pages from the *HUD Application for Multifamily Housing Project*. If the HUD application has not yet been submitted then a statement to that effect should be included in the Application along with an estimated date for submission.
- Any federal, state or local gap financing, whether soft or hard debt must be identified at the time of Application and a term sheet reflective of an available fund source must be provided for each.
- If the Development is financed through more than 5% Development Owner contributions provide the required documentation described in §11.204(7)(C) in the full Application.
- Include term sheets for syndication of tax credits that include the requirements set forth in §11.204(7)(D) of the QAP.
- Letter from the Texas Historical Commission as applicable to historic tax credit financing under §11.9(e)(6) or otherwise.
- Include evidence of rental assistance or other subsidies if applicable.

#### Part 5 – Development Organization

The Development Organization tabs are colored green, and include all information regarding the Development Team members. The Organizational Charts, Previous Participation exhibits, and Credit Limit documents are all located in this section.

### Tab 36 - Sponsor Characteristics

This form is only applicable for Competitive HTC Applications, and is divided into two Parts. Applications may qualify for two points for having a Certified HUB or Qualified Nonprofit in the ownership structure, or for one point for having a Certified HUB or nonprofit organization involved with the Development Services or in the provision of on-site tenant services during the Development's Affordability Period. For HUD 202 Rehabilitation projects which prohibit for-profit ownership, ownership will not be required for a HUB or nonprofit, only for Cash Flow or Developer Fee; the total ownership percentage must still equal 50%, even if it is only attributable to one of the two categories. To be eligible for the two points using a Qualified Nonprofit, the Application must be applying in the Nonprofit Set-Aside (a selection made in the *Development Narrative* and which will be auto-populated in this section.) The HUB must be registered with the Texas Comptroller of Accounts, and evidence of such registration must be provided behind this tab.

#### Part A – Certified HUB in the Ownership Structure:

- Complete the yellow highlighted cells with the percentages of ownership interest, cash flow from operations, and developer fee.
- Certify that the HUB will materially participate in the Development throughout the Compliance Period.
- Indicate the experience of the HUB by marking the checkboxes (Property Management, Construction, Development, Financing, or Compliance).
- Certify there is no relationship between the Principals of the HUB and any other Principals of the Applicant or Developer.
- Provide a narrative describing the HUB's direct experience in the housing industry as well as a statement indicating <u>how</u> the HUB will materially participate in the Development throughout the compliance period. Acceptable evidence of experience includes, but is not limited to a resume or TDHCA experience certificate. (*Note, however, that such certificate is not necessarily sufficient to satisfy a 2022 experience requirement.*) (2 Points) <u>OR</u>

- Certified HUB will be involved with the Development Services or in the provision of on-site tenant services during the Development's Affordability Period:
- Evidence of experience in the provision of Development Services or in the provision of onsite tenant services as well as a narrative statement indicating how the HUB will provide such services must be included behind this tab. (1 Point)
- 0

#### Part B – Qualified Nonprofit in the Ownership Structure:

- Verify that the Application is participating in the Nonprofit Set-aside.
- Complete the yellow highlighted cells with the percentages of ownership interest, cash flow from operations, and developer fee.
- Certify that the Nonprofit will materially participate in the Development throughout the Compliance Period.
- Indicate the experience of the Nonprofit by marking the checkboxes (Property Management, Construction, Development, Financing, or Compliance).
- Certify there is no relationship between the Principals of the Nonprofit and any other Principals of the Applicant or Developer.
- A narrative describing the Nonprofit's experience in the housing industry as well as a statement indicating <u>how</u> the Nonprofit will materially participate in the Development throughout the Compliance Period must be included behind this tab. Acceptable evidence of experience includes, but is not limited to a resume or TDHCA experience certificate. (Note, however, that such certificate is not necessarily sufficient to satisfy a 2022 experience requirement.) (2 Points) <u>OR</u>
- Qualified Nonprofit will be involved with the Development Services or in the provision of on-site tenant services during the Development's Affordability Period.
- Evidence of experience in the provision of Development Services or in the provision of onsite tenant services as well as a narrative statement indicating how the Nonprofit will provide such services must be included behind this tab. (1 Point)
- Part C Nonprofit Organization. The ownership structure contains a nonprofit organization that meets the requirements of IRC §42(h)(5)(C) on the Application Delivery Date, with at least 51% ownership in the General Partner of the Applicant. (2 points):
  - The nonprofit organization must maintain Control of the Development and materially participate in the operation of the Development throughout the compliance Period;.
  - The nonprofit organization, or individuals with Control of the nonprofit organization, must provide verifiable documentation of at least 10 years' experience in the continuous operation of a Development that provides services similar to those in the proposed Development;
  - <u>The Applicant will provide a minimum of 3 additional points under 10 TAC</u> §11.101(7) related to Resident Supportive Services, in addition to points selected under 10 TAC §11.9(c)(3).
- Indicate points claimed (zero if this option is not selected).

### The score will populate based on the selections made on this form. If it is not filled out correctly, points will not be included on the self-score form.

#### Tab 37 – Applicant, Developer, and Guarantor Ownership Charts:

- This sheet shows a basic format for organizational charts. Be sure that charts follow the example given and that they contain the following information:
- Correct name and ownership percentage of each entity and person. Avoid nicknames.

- Clear indication of role, e.g. Member, Member/Manager, Class B, LP, etc., and ability to exercise Control.
- Trusts must include the trustee and list all beneficiaries that have the legal ability to access, control, or direct activities of the trust and are not just financial beneficiaries.
- Nonprofit entities, public housing authorities and publicly traded corporations must show name of organization, individual board members and executive director. For individual board members, indicate those board members that have the ability to exercise Control. Any other persons with the ability to exercise Control must also be identified.
- For HTC Applications only, where there are private equity fund investors who are passive investors in the sponsorship entity, refer to §11.204(13)(B) regarding who must be listed on the organization chart.
- In cases of to-be-formed instrumentalities of PHAs where the board members and executive director remain to be determined, the PHA itself is shown.
- Ownership must be described to the level of natural persons, whether Owners or board members.
- Charts show the structure of the Owner, Developer and Guarantor and include the following:
  - Any Person receiving more than 10% of the Developer Fee is on the Developer chart
    - Nonprofit entities, public housing authorities and publicly traded corporations show name of organization, individual board members and executive director
    - Ownership to the level of natural persons, whether Owners or board members
  - Any other relationships involving the power to control the Applicant directly or indirectly.
- Create separate charts for the Owner, Developer and Guarantor, ensuring that each of the three is a complete representation of the structure of each organization, and attach them behind this Tab.

#### Tab 38 - List of Organizations and Principals

- Complete the yellow highlighted cells as needed, beginning with the Applicant name.
- <u>All information that the form solicits must be legible in the Acrobat version of the form (reduce</u> the font size or make other provisions as necessary to accomplish this).
- All organizations AND persons should be listed on this form.
- Each *entity* except a natural person will have its own section, in which its individual structure will be given.
- Select the appropriate description of TDHCA experience for each Person from the Yes/No dropdown menu. Make a selection for each entry.
- Indicate whether the entity has the ability to exercise Control over the Development.
- Be sure names exactly match the organizational charts. Avoid nicknames. If a middle name or middle initial is used, it must exactly match the organization chart.
- Additional spaces for Sub-Entities or Principals are available by un-hiding rows. (There are 30 entries available for Sub-Entities or Principals.)
- Submit as many pages of the form as necessary to report all organizations and natural persons, including Guarantors and recipients of the developer fee.

When converting to PDF format, be sure to adjust page breaks as necessary, keep all information legible, and do not submit blank pages.

#### Tab 39 – Previous Participation Form

• A separate form is required for each Person or entity, regardless of whether the Person or entity has previous experience with TDHCA funding or assistance.

- A separate form must be completed for each entity shown on the Owner and Developer organizational charts, and also for only those natural Persons shown on the Owner and Developer organizational charts that exercise Control.
- For Applications with MFDL, each Person (as defined by 2 CFR Part 180 and 2 CFR part 2424), Board Member, or Affiliate must complete a PPR form. See 10 TAC §1.301 for further information about previous participation review.
- Note that the appropriate fields should be marked at the bottom to indicate other TDHCA programs the entity or person has participated in.
- For "Control Begin"/"Control End" enter the time period a person's or entity's role in each property identified began and ended. This applies to any Developments in which a Person or entity was originally involved, but have since been transferred to another Person or entity.
- If the Person's or entity's role in a property or service-related activity has not ended then leave the "Control End" column blank.
- If more space is needed, unlock rows after row 40.
- Do not submit pages that are blank.
- The Excel version of the form(s) must be uploaded with the Application.

#### Tab 40 – Nonprofit Participation

- All nonprofit Applicants or Principals must complete this form regardless of the level of ownership or application set-aside.
- Complete all appropriate yellow highlighted cells. Yes/No questions have drop-down menus.
- The worksheet allows listing up to 20 board members. If more space is needed, print additional forms or contact staff.
- Include the Board Members' <u>home</u> address.
- Do not submit pages that are blank.

#### Tab 41 - Nonprofit Supporting Documentation

- Applications involving 501(c)(3) or (4) nonprofit General Partners that DO NOT elect to be included under the Nonprofit Set-Aside only need to submit the IRS determination letter described below, or if the nonprofit designation is not due to a 501(c)(3) or (4) determination, the Application must contain a disclosure of the basis of the nonprofit status. Tax Exempt Bond Applications only need to submit the first two items below in addition to the Nonprofit Participation Form.
  - <u>A resolution approved at a regular meeting of the majority of the Board of Directors of</u> <u>the nonprofit that meets the requirements of §11.204(14) of the QAP.</u>
  - IRS Determination Letter which states that the nonprofit organization is a §501(c)(3) or (4) entity. *This designation must be in place as of the beginning of the Application Acceptance Period*. If the organization is a Qualified Nonprofit Organization as defined in the tax code, notwithstanding any apparent limitations in the QAP about the particular parts of the Code under which a nonprofit may qualify, submit an IRS determination letter.
- For Competitive HTC Applications, the additional documentation requirements identified in this section must be completed <u>only</u> if the Applicant is eligible and has elected to compete under the Nonprofit Set-Aside Allocation pursuant to §2306.6706, which requires that the organization's 501(c)(3) or (4) designation be in place at the beginning of the Application Acceptance Period.
  - Third Party Legal Opinion Be sure your legal opinion contains all of the required statements pursuant to Tex. Gov't Code §2306.6706 and §11.204(14)(A)(iii) of the QAP. A template is provided on the website at: <u>http://www.tdhca.state.tx.us/multifamily/apply-</u>

<u>for-funds.htm</u>. NOTE: The Third Party Legal Opinion letter template was revised in 2017. Please ensure your counsel has this version of the template so they can determine if they will be able to provide any required opinion or they may contact the Department with any questions.

- **Financial Statement** The nonprofit's most recent financial statement prepared by a Certified Public Accountant.
- **Certification of Residence** a certification that a majority of the board members reside in the State of Texas if the Development is in a Rural Area, or within 90 miles of the Development if it is not in a Rural Area.
- The worksheet allows up to 20 board members to be listed. If more space is needed, simply print out another form or contact staff, but do not submit pages that are blank.

#### **Tab 42 – Development Team Members:**

• Enter information as requested. Note that drop-down menus will facilitate identification of HUB participants and related team members.

#### **Tab 44 – Experience Certificate**

- Experience certifications issued by the Department from 2014-2022 are valid for use.
- The **2022** Experience Certification Request Form, along with the required documentation (found in §11.204(6) of the QAP) to establish experience may be submitted to the Department within the Application behind this placeholder tab.
- If experience documentation was submitted prior to the Application deadline, as applicable to the program, but an experience certificate has not issued, indicate such on the form and include a copy of the request.
- Applicants should review §11.204(6) of the QAP for specific requirements associated with obtaining an experience certificate.
- Alternative experience documentation may be provided in accordance with 10 TAC §13.5(d)(1) if MFDL is the only source of Department funding being requested.
- NOTE: An agreement between a HUD listed as a participant on a previous Application and the person in control of that same Application does not meet this requirement.
  - The 2022 Experience Certification Request Form is located on the Apply for Funds page of the TDHCA website or at: <u>http://www.tdhca.state.tx.us/multifamily/apply-for-funds.htm</u>.
- **DUNS Number and SAM.gov Registration (Direct Loan Applications Only)** If available, include the DUNS and SAM.gov registration for the Applicant entity behind this tab. This information is an absolute requirement prior to Contract execution should the Applicant receive an award of federal funds.

### Tab 45 – Applicant Credit Limit Documentation and Certification (Competitive HTC Only)

• In general, each entity and Person listed on the Owner's and the Developer's organizational charts should be listed on Part 1a, including Board Members and Executive Directors of Nonprofits, whether or not they have the ability to exercise control.

- In Part 1b, use the drop-down menu to state whether the person or entity has more than one Application competing in the current Application Round.
- Be sure all names exactly match the organizational charts and are used consistently. Avoid nicknames.
- For each Person or entity that indicates affiliation with another Application in Part 1b, you must submit a Part 2. Scroll down to find Part 2 of the form.
- Up to 30 separate persons or entities may be entered in Part 1.
- Part 2: Complete a Part 2 for each Person that answered "Yes" on Part 1b. Print the complete forms, have them signed, and insert the executed copies back into the PDF Application.
- The Housing Tax Credit cap is \$3 million and applies to all Applicants, Developers, Affiliates or Guarantors in the Application. See §11.4(a) of the QAP for details regarding how to apply the cap.
- NOTE: Any Supplemental Allocation of credits awarded will carry a value of \$1.50 for every \$1.00 Supplemental Allocation awarded when calculating the \$3 million maximum for all 2022 Applications.

#### Part 6 – Community Input Scoring Items (9% HTC Only)

#### Tab 46 – Fill-in the form and include the letters behind the form as applicable.

- Section 1 Local Government Support An Application may qualify for up to seventeen (17) points for a resolution or resolutions voted on and adopted by the bodies reflected in subparagraphs (A) (C) below. The resolution(s) must be dated prior to and submitted no later than 5:00 p.m. (Austin local time) on March 1, 2022. Resolution(s) must specifically identify the Development by legal description, address, Development name, Application number or other verifiable method. A municipality or county should consult its own staff and legal counsel as to whether their handling of actions regarding such resolution(s) are consistent with Fair Housing laws as they may apply, including any Fair Housing Activity Statement-Texas (FHAST) form on file, any current Analysis of Impediments to Fair Housing Choice, or any current plans such as one year action plans or five year consolidated plans for HUD block grant funds, such as HOME or CDBG funds. Once a resolution is submitted to the Department it may not be changed or withdrawn. For an Application with a proposed Development Site that, at the time of the initial filing of the Application, is:
  - (A) Within a municipality, the Application can receive seventeen (17) points for a resolution from the Governing Body of that municipality expressly stating that the municipality supports the Application or Development; or fourteen (14) points if the resolution states that the municipality has no objection to the Application or Development.
  - (B) Within the extraterritorial jurisdiction of a municipality, the Application may receive(i) eight and one-half (8.5) points for a resolution from the Governing Body of that municipality expressly stating that the municipality supports the Application or Development; or seven (7) points if the resolution states that the municipality has no objection to the Application or Development. In addition, the Application can receive eight and one-half (8.5) points for a resolution from the Governing Body of the county expressly stating that the county supports the Application or Development; or seven (7) points if the resolution or Development; or seven a resolution from the Governing Body of the county expressly stating that the county supports the Application or Development; or seven (7) points if the resolution states that the county has no objection to the Application or Development.
  - (C) Within a county and not within a municipality or the extraterritorial jurisdiction of a municipality scores seventeen (17) points for a resolution from the Governing Body of that county expressly setting forth that the county supports the Application or Development; or fourteen (14) points if the resolution expressly sets forth that the county has no objection to the Application or Development.

- Section 2 quantifiable community participation
- Section 3 Community Support from State Representative -
  - Letter from a State Representative: The Applicant may qualify for eight (8) points for letters of support from the appropriate State Representative. Letters must be on the State Representative's letterhead and be signed by the State Representative, or submitted in such a way as to verify the sender; identify the specific Development; and clearly state support for, opposition to or neutrality toward the specific Development. The letter will be accepted with the Application or via delivery from the Applicant or State Representative and must be submitted no later than 5:00 p.m. (Austin local time) on March 1, 2022. After submission, letters may not be changed or withdrawn. Representative letters, whose statements are based on the relevant community's expression of support, will be considered a support letter and will receive eight (8) points. Neutral letters or letters that do not specifically refer to the Development will receive zero (0) points, and letters of opposition will receive negative eight (-8) points. If the relevant Representative's office is vacant, the Application/Development will be added to the Application posted on the Department's website.
  - Remember: No Letter from a State Representative (or a letter conveys to the Department that no written statement will be provided by the State Representative for a particular Development): Points available under this subparagraph will be based on how an Application scores under §11.9(d)(1), of this section, relating to Local Government Support:
    - 8, 0, or -8 points if the Development Site is within a municipality, or within a county and not within a municipality or ETJ; or
    - 4, 0, or -4 points <u>each</u> for the municipality <u>and</u> the county if the Development Site is within the ETJ of a municipality.
- Section 4 Input from Community Organizations Development Sites outside the boundaries of qualifying Neighborhood Organizations may score up to four (4) points for letters of support submitted with the Application. Once a letter is submitted to the Department it may not be changed or withdrawn. This option means losing one (1) point from the score under this paragraph for each letter in opposition that is from an organization that would otherwise qualify under this paragraph. Letters of opposition will be added to the Application, posted on the Department's website. The score of this item will never be less than zero (0), calculated as follows:
  - Two (2) points for a letter of support from a community or civic organization serving the community containing the Development Site, identifying and stating support for the Development at the proposed location. The organization must be tax exempt and its primary purpose must be the overall betterment, development, or improvement of the community as a whole or one of its major aspects such as schools, fire protection, law enforcement, city-wide transit, flood mitigation or similar activities. The Applicant must include:
    - Evidence of the organization's tax-exempt status, e.g. a copy of the organization's IRS determination letter.
    - Evidence that the tax-exempt status of the organization is current as of October 1 of the year preceding Application submission. Evidence of IRS exemption can be found at <u>https://apps.irs.gov/app/eos/</u>, and evidence of state exemption can be found at <u>https://comptroller.texas.gov/taxes/exempt/search.php</u>.
    - Evidence that it either has a location or conducts activities within the specific city or county of the Development. Evidence can include a listing of activities and where they are held, membership lists showing addresses, brochures indicating activities and the geographical service area, annual reports, etc. Churches can be eligible for

these points if they operate a beneficial activity to the community outside of religious services (food pantry, clothes closet, after-school care available to the community regardless of membership, etc.).

- Community and civic organizations do not include neighborhood organizations, governmental entities (excluding Special Management Districts), or taxing entities so evidence of how the organization was created and by whom/what group, etc., should be included.
- Two (2) points for a letter of support from a property owners association created for a master planned community containing the Development Site that does not meet the requirements of a Neighborhood Organization for the purpose of awarding points under §11.9(d)(4) of the QAP. Include documentation evidencing the establishment of the association and the master planned community to which it belongs.
- Two (2) points for a letter of support from a Special Management District whose boundaries include the Development Site, as of the Full Application Delivery Date as identified in §11.2(a) of the QAP. Include evidence of the District's boundaries, indicating the location of the Development Site inside those boundaries, along with evidence of the existence of the District itself.

Note that input evidencing unlawful discrimination under Fair Housing law or scoring the Department determines to be contrary to the Department's efforts to affirmatively further fair housing will not be considered. The Department will refer input appearing to indicate non-compliance under the Fair Housing Act, to the Texas Workforce Commission for investigation, but the referral will not, standing alone, cause staff or the Department to terminate the Application. Staff will report all such referrals to the Board and summarize the status of any such referrals in any recommendations.

#### Part 7 – Third Party Reports

All third party reports must be submitted in their entirety by the deadline. Incomplete reports will result in termination of the Application. Reports should be submitted in a searchable electronic copy in the format of a single file containing all of the required information and conform to Subchapter D of the QAP. Exhibits should be clearly bookmarked.

All third party reports must contain the following statement, "all persons who have a property interest in this report hereby acknowledge that the Department may publish the full report on the Department's website, release the report in response to a request for public information and make other use of the report as authorized by law."

#### **Tab 47 – Third Party Reports**

- The required **Environmental Site Assessment (ESA)** must be submitted to the Department no later than 5:00 p.m. (Austin local time) on **March 1, 2022** for Competitive HTC Applications under §11.2(a), pursuant to §11.201(2) of the QAP for Tax-Exempt Bond Applications or at the time of Application submission for MFDL. The ESA must meet the requirements of §§11.205(1) and 11.305 of the QAP.
- All Applications for Direct Loans from the Department, except for those which are ultimately awarded TCAP RF must complete the environmental clearance process in accordance with 24 CFR Part 93 or Part 58 (prior to engaging in choice limiting activities such as closing on land, loans, beginning demolition or construction activities, or entering into construction contracts). A Phase I

ESA WILL NOT satisfy the environmental clearance required for use of Direct Loan funds. Mark the appropriate yellow highlighted cells.

- **The Primary Market Area (PMA) Map is required with full Application submission.** For competitive HTC Applications, this is on **March 1, 2022**. A pdf copy of the map as well as the definition of the PMA, based on census tracts, ZIP codes, or census place should be included with the Application to ensure timely submission.
- The Market Analysis is required for all Developments and must be submitted no later than 5:00 (Austin local time) on April 1, 2022 for Competitive HTC Applications under §11.2(a), pursuant to §11.201(2) of the QAP for Tax-Exempt Bond Applications, or at the time of Application submission for MFDL. The Market Analysis must meet the requirements of §§11.205(2) and 11.304 of the QAP.
  - Remember: It is the responsibility of the Applicant to ensure this analysis forms a sufficient basis for the Applicant to be able to use the information obtained to ensure the Development will comply with fair housing laws.
- If applicable, the Scope and Cost Review (SCR) must be submitted to the Department no later than 5:00 p.m. (Austin local time) on March 1, 2022 for Competitive HTC Applications under §11.2(a), pursuant to §11.201(2) of the QAP for Tax-Exempt Bond Applications, or at the time of Application submission for MFDL. The SCR must meet the requirements of §§11.205(3) and 11.306 of the QAP.
  - NEW: For Rehabilitation (excluding Reconstruction) and Adaptive Reuse Tax-Exempt Bond Developments that do not include a request for Direct Loan or where the Department is not the bond issuer, a Scope and Cost Review is not required. The application must include a Scope of Work Narrative as described in §11.306(k) of the QAP.
  - The Applicant must upload the Department's SCR Supplement as an Excel workbook, which can be found on the Apply for Funds page of the TDHCA website or at <u>http://www.tdhca.state.tx.us/multifamily/apply-for-funds.htm.</u>
- If applicable, the **Appraisal** must be submitted to the Department no later than 5:00 p.m. (Austin local time) on **March 1, 2022** for Competitive HTC Applications under §11.2(a), pursuant to §11.201(2) of the QAP for Tax-Exempt Bond Applications, or at the time of Application submission for MFDL. The Appraisal must meet the requirements of §§11.205(4) and 11.304 of the QAP.
  - NEW: If the Application contains a Market Analysis and the appraisal is not required to fulfill purposes other than establishing the value of land or buildings, an appraisal is not required if no acquisition costs are entered in the Development Cost Schedule.
  - NEW: The Appraisal Review Fee must be submitted pursuant to §11.901(19) of the QAP.
- If applicable, the Feasibility Report must be submitted to the Department no later than 5:00 p.m. (Austin local time) on March 1, 2022 for Competitive HTC Applications under §11.2(a), pursuant to §11.201(2) of the QAP for Tax-Exempt Bond Applications, or at the time of Application submission for MFDL.
  - The Feasibility Report, if required, must meet the requirements of §11.204(15) of the QAP.

- NEW: Tax-Exempt Bond Developments that do not include a request for Direct Loan or where the Department is not the bond issuer, only subparagraph (D) under §11.204(15) of the QAP is required to be submitted.
- NEW: Executive Summary must specifically describe any atypical or unusual factors that will impact site design or costs, including but not limited to: Critical Water Quality Zones, habitat protection requirements, construction for environmental conditions (wind, hurricane, flood), and local design restrictions.
- The feasibility report should include a statement regarding local design requirements, which includes requirements related to parking. Local parking code will be reviewed for compliance with §11.101(b)(4)(L) of the QAP.
- Acquisition and Rehabilitation Applications are exempt for this requirement. If an Application involved Acquisition and Rehabilitation along with other activities, the Feasibility Report is required for the entire Development.

#### Part 8 – Tie-Breakers (Competitive HTC Only)

#### Tab 48 tie breakers

10 TAC §11.7(1) is a two-step tie-breaker, with the second part (rent burden) **only** applying if the first part (poverty) is met by both (or more) tied Applications. If tied Applications do not meet the first step, the entire tie-breaker does not apply, and those tied Applications move straight to distance (§11.7(2)).

#### Part 9 – Review Tabs

These tabs will be used by staff in the review process. While there is nothing to be completed or supplied with these tabs at submission, they should be included and bookmarked.

- Tab 49 Deficiency Documents
- Tab 50 Scoring Notice
- Tab 51 Third-Party Requests for Administrative Deficiency
- Tab 52 REA Division RFI Documents
- Tab 53 Board Action
- Tab 54 Public Comment
- Tab 55 Commitment or Determination Notice
- Tab 56 MFDL Award Letter
- Tab 57 Carryover Documents

#### Instructions for Converting the Excel file to PDF

Once the Excel Application file is complete and you are ready to convert the file to PDF, follow these instructions. **Be sure to check all of the Page Breaks in the Excel files before you convert to PDF.** 

Applicants are reminded that both the Excel and PDF files must be submitted in order for the Application to be considered complete. The Excel file must be converted to PDF, Applications submitted as a scanned copy of the Excel file will be rejected as materially deficient.

#### Excel 2007 Users:

Click the **Microsoft Office Button**, point to the arrow next to **Save As**, and then click **PDF or XPS**.

- 1. In the **File Name** list, type or select a name for the workbook.
- 2. In the Save as type list, click PDF.
- 3. If you want to open the file immediately after saving it, select the **Open file after publishing** check box. This check box is available only if you have a PDF reader installed on your computer.
- 4. Next to **Optimize for**, do one of the following, depending on whether file size or print quality is more important to you:
  - If the workbook requires high print quality, click Standard (publishing online and printing).
  - If the print quality is less important than file size, click **Minimum size (publishing online)**.
- 5. Click **Options**. Under **Publish What** select **Entire Workbook** and click **OK**.
- 6. Click Publish.

#### Excel 1997-2003 Users:

- 1. With the Excel file open go to the Adobe PDF drop-down box from the task bar (if using Excel 2007 click on "Acrobat" tab in the task bar)
- 2. Select "Convert to Adobe PDF" from the drop-down list (Excel 2007- select "Create PDF")
- 3. The Adobe PDFMaker box will appear. One the left hand side of the box all of the sheets within the Excel file will be listed and you will be prompted to select the sheets you would like to covert to PDF. Once the sheets you want to convert are selected click on the "Add Sheets" button to move those sheets over to the right-handed side of the Adobe PDFMaker box, this will list the sheets selected to be converted to PDF. Make sure the sheets are in order.
- 4. Once all sheets you have selected appear on the right-hand side under "Sheets in PDF" click on the "Convert to PDF" button.
- 5. You will be prompted to create a name and save the PDF file. The PDF file should be named in the following format -- <Application #\_Development Name>.pdf (e.g. 18001\_Austin\_Crossing.pdf). If an Application number has not been previously assigned then the file should be named as follows -- <Development Name>.pdf (e.g. Austin\_Crossing.pdf)
- 6. A pop-up box will appear that asks "Do you want to proceed without creating tags?" Click Yes.

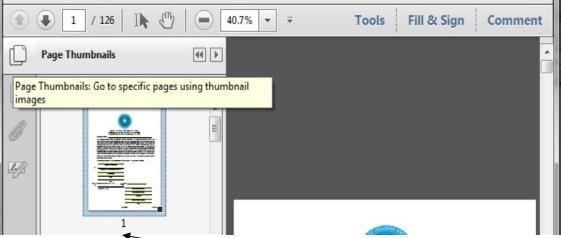
#### Page **55** of **66**

#### **Inserting Documents into the PDF**

#### "No hard copy is required, only a LEGIBLE scanned copy within the final PDF file"

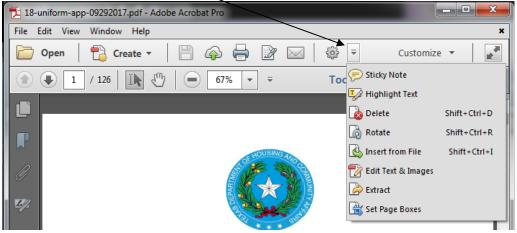
If there are documents to be submitted as part of the Application, include those documents in the pdf Application.

- 1. Convert the Excel application to pdf per the instructions above.
- 2. Once you have collected all required executed documents, scan them as individual files and name them ("app-cert.pdf", "owner-cert.pdf", etc).
- 3. Insert the scanned forms into the pdf application in the order required. For instance, you will need to insert the signed Applicant Certification form. You can either:
  - Click the "thumbnails" button, then drag and drop the pdf form before or after the existing form (then delete the un-signed form):



Drag document to here. A line will appear showing where the document will be placed. You can also use this feature to put documents in the correct order.

Or, use the "insert from file" option.



Select "Insert from File", navigate to document to be inserted and select it. In the dialog box, selected appropriate page number and indicate whether the document is to be inserted before or after that page. Click okay.

Do not submit a scanned copy of the Excel or PDF file. Scanned copies will be rejected as materially deficient. The Application submitted should be the pdf file created from <u>converting</u> the Excel file (into which additional application documentation has been inserted), as well as the Excel file itself. A scanned Application cannot be reviewed, nor can an Excel file, both will be rejected.

#### Creating Bookmarks

#### Because they cannot be reviewed, Applications without bookmarks will be rejected as materially deficient

Once the file has been converted to PDF and all executed forms have been inserted into their appropriate locations within the file, the Applicant will need to create Bookmarks. Bookmarks may or may not have already been created as part of the conversion process. The locations may need to be designated for the rest. To correctly set the Bookmark locations, open the PDF file in Adobe Acrobat. Click on the Bookmark icon located on the left-hand side of the Adobe Acrobat screen, or go to the task bar and select these options in the following order: **View**  $\rightarrow$  **Navigation Panels**  $\rightarrow$  **Bookmarks**.

If a Bookmark has already been created for each tab within the Excel file, re-set the bookmarks to the correct locations. To re-set the location for the Bookmarks, go to the first page of each separately labeled form/exhibit, right-click on the corresponding Bookmark for the form/exhibit, select **Set Destination** and a pop-up box will appear ask: "Are you sure you want to set the destination of the selected bookmark to the current location?" Select **Yes**.

If Bookmarks were not already created within the Excel file, they will need to be created. Go to **Document** → Add Bookmark. Right-click on the first Bookmark and re-name it for the appropriate form or exhibit. Set the location of the Bookmark by going to the first page of each form or exhibit, right click on the corresponding Bookmark and select Set Destination. A pop-up box will appear asking: "Are you sure you want to set the destination of the selected bookmark to the current location?" Select Yes.

## Tabs within the Excel Application workbook have been color coded to distinguish between "Parts" of the Application consistent with this manual. Additionally, beside each bulleted item a label to use for purposes of bookmarking the final PDF Application file is included in parentheses.

If there are extra blank pages of any exhibit after conversion of the Excel file to PDF, they must be deleted in order to limit the size of the Application file. To delete any extra, unnecessary pages identify the page number(s) to be deleted. On the Adobe Acrobat Task Bar click on Document and select Delete Pages from the drop down list. A box will appear prompting a selection of the page(s) to be deleted. Enter the page numbers to be deleted and hit OK. If a page is deleted, the Applicant is responsible for ensuring it was done correctly and did not inadvertently delete pages that should have been retained.

The PDF formatted file must be checked for the following prior to submission:

- ✓ All tabs and/or volumes must be correctly bookmarked
- ✓ Files should average less than 100 kilobytes per page
- ✓ Files must be readable with free PDF file viewers including Adobe Reader and be compatible with Adobe Reader 5.0 and above
- ✓ Files should be saved so that "Fast Web View" (or page at a time downloading) is enabled
- ✓ Text within the PDF file should be searchable using the "Find" command in the PDF viewer

For questions on using or difficulties with the Microsoft Excel based Application, contact Multifamily Finance Division staff via email. Contact information may be found at <u>http://www.tdhca.state.tx.us/multifamily/contacts.htm</u>. In some instances a file may have small variations in bookmarks, file sizes, or readability that are not explicitly cited as requirements in the rule. Staff will use a reasonableness standard in determining when such deviations rise to the level of necessitating termination or other remedy.

#### Application Assembly Instructions

Prior to submitting any Application fees or the Application itself, a fully executed 2022 Electronic Application Filing Agreement should have already been submitted.

Applicants are reminded that both the Excel and PDF files must be submitted, along with the Application Fee, in order for the Application to be considered complete. The Excel file must be converted to PDF, Applications submitted as a scanned copy of the Excel file will be rejected as materially deficient.

For each Application, the Applicant must ensure execution of all necessary forms and supporting documentation, and place them in the appropriate order according to this manual. The submitted Application should be the Excel file as well as the PDF created from the Excel file (with added documents). Do not print and scan the Excel file. Do not print and scan the PDF file. Convert the Excel form to a PDF, and then insert scanned pages only as indicated below. Scanned copies of the Application are difficult to read, are not searchable, raise questions regarding accuracy and will not be accepted.

All Application materials must be submitted via the Department's secure web transfer server. The Applicant must physically deliver the following:

- Completed hard copy of the 2022 Payment Receipt. Attach evidence of nonprofit status (as applicable) and a check for the correct Application Fee made out to "Texas Department of Housing and Community Affairs". If submitting a Bond Pre-application, submit the additional fees pursuant to §12.10 of the Multifamily Housing Revenue Bond Rules and reflect such fees on the Payment Receipt; and
- Copy of the Certificate of Reservation (for Tax-Exempt Bond Developments only).
   Remember: Applicants intending to submit an Application Fee that does not include evidence that a Certificate of Reservation from the Texas Bond Review Board has been issued will not be accepted.
   Applications that are uploaded regardless of this provision will not be acknowledged as submitted.
- Payment submit the applicable Application Fee pursuant to §11.901(3) of the QAP and if required, submit the Appraisal Review Fee pursuant to §11.901(19). Please do not submit checks for more than the applicable fee. The application fee and appraisal review fee should not be combined in one check. In order to protect your financial information, do not include a copy of the check in your Application.

#### **Application Delivery Instructions**

Applications are accepted only through the Serv-U portal. Physical delivery of Applications will not be accepted. For guidance on using Serv-U, refer to the **Electronic Document Upload User Guide (MF Serv-U FTP)** posted on the Department's "Apply for Funds" page.

Application payments are accepted during regular business hours:	
Deliver To:	Multifamily Finance Division
(overnights)	Texas Department of Housing and Community Affairs
	221 East 11th Street

#### Austin, Texas 78701 **DO NOT SEND REGULAR MAIL TO THIS ADDRESS!** Regular Mail: P.O. Box 13941 Austin, Texas 78711

#### The Applicant is solely responsible for proper delivery of the Application and payment.

#### 4% HTC and Bond Applications

4% Tax Credit\_Applications for Bond Financed Developments can be submitted throughout the year. Submission dates are posted on the Departments website at the following link: <a href="http://www.tdhca.state.tx.us/multifamily/htc/index.htm">http://www.tdhca.state.tx.us/multifamily/htc/index.htm</a>.

#### **Multifamily Direct Loan Program Applications**

Multifamily Direct Loan Applications may be submitted throughout the submission period described in the applicable Notice of Funding Availability (NOFA) <u>http://www.tdhca.state.tx.us/multifamily/nofas-rules.htm</u>

#### 9% HTC Applications

The Application and fee payment for competitive Applications must be received by TDHCA no later than 5:00 p.m. (Austin local time) on **March 1, 2022**. Mailed or couriered payments must be received by the same deadline; postmarks do not matter. TDHCA is not responsible for any delivery failure on the part of the Applicant. If the Applicant chooses to use a postal or courier service to deliver the payment to TDHCA and such service fails to deliver the payment by the deadline, then the Application will be considered untimely and will not be accepted.

On March 1, 2022, the Department will accept walk-in delivery of the Application fee payment only; the Application must be uploaded to Department's ServU system by 5:00 p.m. (Austin local time). All required supplemental reports must be submitted simultaneously with the Application (unless otherwise noted). The ServU system will be disabled at 5:00 p.m. (Austin local time) on March 1, 2022. The Department is not responsible for transmission failures whether caused by malware, internet connectivity problems or equipment failures on the part of the Applicant.

Applicants are advised to take any steps necessary to ensure timely delivery of all application materials. Applicants should not expect to have the opportunity to complete the Application materials at TDHCA offices on the final day of the submission period.

## Multifamily Direct Loan Program Information

#### **Application Delivery Instructions**

All Applicants must upload a PDF copy and Excel copy of the complete Application to the Department's secure web transfer server. Each copy must be in a single file and individually bookmarked as further described in this manual. Additional files required for Application submission (e.g., Third Party Reports) outside the Multifamily Uniform Application must also be uploaded to the secure web transfer server. It is the responsibility of the Applicant to confirm the upload to the Department's secure web transfer server was successful. Applications will not be considered received until all of the required Third Party Reports are submitted.

If for the Application is for Multifamily Direct Loan (MFDL) funds in conjunction with 4% or 9% Housing Tax Credits, the following sections of 2022 Multifamily Uniform Application must be completed *in addition* to those required when applying for 4% or 9% Housing Tax Credits:

- Multifamily Direct Loan Certification
- Tab 6a Auto-populated based on selections made in Tabs 9 and 19
- Tab 8 Site and Neighborhood Standards (New Construction only)
- Tab 9 Applicable sections (if seeking points under the 2022 MFDL NOFA)
- Tab 10 Applicable sections (if seeking points under the 2022 MFDL NOFA)
- Tab 17 Section 5 (Direct Loan request)
- Tab 17 Section 6
- Tab 19 Sections 2, 3 and 6 (if seeking points under the 2022 MFDL NOFA)
- Tab 20 Section 3 (Rehab, if applicable)
- Tab 21 Uniform Relocation Act/104: Actions that involve demolition, Conversion, or removal of housing units, farms, nonprofits or commercial business.
- Tab 24 National HTF (NHTF) Units or MF Direct Loan Units (all other Set-Asides) column as applicable
- Tab 32 (if applicable)
- Tab 33
- Tab 44 DUNS Number and SAM.gov Registration and Davis Bacon Labor Standards
- Tab 47 Section 2

Applications for Multifamily Direct Loan funds as the only source of Department funds, must include all sections of the 2022 Multifamily Uniform Application, except for those sections that reference Housing Tax Credit applications only. All applicable Third Party Reports are required in accordance with 10 TAC §11.205 regardless of whether the Application is layered with Housing Tax Credits.

The Application submission deadliness and Application Acceptance Dates are described in the NOFAs. If the Application is for HOME funds under the CDHO Set Aside, the CHDO box in Tab 17 of the 2022 Multifamily Uniform Application must be checked, and the 2022 CHDO Certification Packet (located on the Apply for Funds page of the

Multifamily Programs page) must be submitted with the Application. Applicants for HOME funds under the CHDO Set Aside are eligible to apply for up to \$50,000 in CHDO Operating Expense Grant funds (Tab 17 – Funding Request) that can be used to pay for necessary costs for the operation of the CHDO. These costs include salaries, wages, and other employee compensation and benefits; employee education, training, and travel; rent; utilities; communication costs; taxes; insurance; equipment; materials; and supplies.

#### Multifamily Direct Loan Program Information

Multifamily Direct Loan funds may be made available through program income generated from prior year HOME allocations, de-obligated funds from prior year HOME allocations, the HOME allocations, loan repayments from the Tax Credit Assistance Program (TCAP Repayment Funds or "TCAP RF"), the National Housing Trust Fund (NHTF) allocations. Set asides under the annual NOFA for the Multifamily Direct Loan Program include General/Soft Repayment, Community Housing Development Orgnizations (CHDO), and COVID Impact, in the amounts described in the NOFA. Other Set-Asides may be described in the annual NOFA or a special purpose NOFA.

Except Applications submitted under the General/Soft Repayment Set-Aside, Multifamily Direct Loan funds are structured as fully amortizing, partially amortizing, or deferred forgivable, with a term of 10-40 years and an amortization of 30-40 years. This does not apply in cases where the first lien mortgage is a federally insured HUD or FHA mortgage, as described in 10 TAC §13.8(c)(5) or (6). Additional information on treatment of FHA-insured mortgages is detailed in the NOFA. If the Direct Loan is in a second or third lien position, the term should match within six months of the shortest term of the senior loan(s) so long as neither exceeds 40 years and 6 months. The interest rate requested on the loan may be as low as the minimum interest rate described in the NOFA.

Please refer to the <u>applicable Multifamily Direct Loan NOFA</u> and <u>10 TAC Chapter 13</u> for more information. The NOFA, the QAP, and the Multifamily Direct Loan Rule work in conjunction; Applicants are encouraged to fully review all federal and state laws and regulations.

#### CHDO Overview

The 2022 CHDO Certification Packet must be submitted for all Applicants requesting funds under the CHDO Set-Aside. Applicants, or the sole members of the general partners of applicants, for HOME funds under the CHDO Set Aside must meet the requirements of the definition of Community Housing Development Organization in 24 <u>CFR §92.2</u> and 10 TAC §13.2(4). Applicants are cautioned to read carefully the requirements under the CHDO definition in 24 CFR §92.2 and 10 TAC §13.2(4) to ensure the organization meets these requirements before submitting an application under the CHDO Set Aside. Furthermore, a CHDO must be the Owner, developer, or sponsor of the housing proposed to be built in accordance with 24 CFR §92.300. Finally, a member of a CHDO's board cannot be a Principal of the Development beyond his/her role as a board member of the CHDO or be an employee of the Development Team, and may not receive financial benefit other than reimbursement of expenses from the CHDO (*e.g.* a voting board member cannot also be the paid executive director of the CHDO).

A CHDO must demonstrate its accountability to the low income community where the housing is being proposed in accordance with 8(i) and (ii) of the CHDO definition in 24 CFR §92.2. This requirement may be met, in part, by having board members from the community where the housing is being proposed and/or having an advisory board comprised of members from the community where the housing is being proposed. Additionally, the CHDO must have a formal process for low-income input to advise the organization in its decisions regarding the design, siting, development, and management of affordable housing. As a final requirement within 8(i) and (ii), the CHDO

must have a designated service area (i.e. the "community" in which it produces housing) and have demonstrated experience serving the community for at least one year prior to applying for HOME funds. A community can be a neighborhood or neighborhoods, city, county, metropolitan area, or multi-county area (but not the entire state).

## **Supplemental Information**

#### **Requests for Waiver and Staff Determinations**

The Department will accept requests for waivers and staff determinations during the Application Acceptance Period. These requests can be submitted with the pre-application or full Application submission, or separately. Requests WILL NOT be accepted after full Application submission for Competitive HTC Applications. Requests should be submitted directly to the appropriate staff below and when possible submitted electronically, either through the Serv-U system (with an email to the appropriate staff member), or by email attachment. Hard copies will not be accepted.

For Competitive 9% HTC Applications, Colin Nickells at <u>colin.nickells@tdhca.state.tx.us</u>; For 4% HTC/Bond Applications, Teresa Morales at <u>teresa.morales@tdhca.state.tx.us</u>; For Multifamily Direct Loan Program Applications, Charlotte Flickinger at <u>charlotte.flickinger@tdhca.state.tx.us</u> or Cassandra Gallegos at cassandra.gallegos@tdhca.state.tx.us.

Requests for waivers are appropriate when an Applicant violates a rule and/or proposes a development that violates a rule, and as such they must be specific to an actual proposed Development (or Application). Requests must establish that the need for the waiver is not within the control of the Applicant or is due to an overwhelming need. and how, by granting the waiver it better serves the policies and purposes articulated in §2306 of the Tex. Gov't Code. Applicants should familiarize themselves with §11.207 of the QAP and are encouraged to contact staff to discuss the request before submission. Waivers for Direct Loans are also limited by 10 TAC §13.1(c), and may be further limited by NOFA.

Where the requirements of the QAP or Chapter 13 do not readily align with the activities proposed in an Application, an Applicant may request and Department staff may provide a determination to an Applicant explaining how staff will review an Application in relation to the applicable rules. In no instance will staff provide a determination regarding a scoring item. Any such request must be received by the Department prior to submission of the pre-application (if applicable to the program) or Application (if no pre-application was submitted). Staff may, in its sole discretion, provide the request to the Board for it to make the determination. For example, if an applicant proposes a scattered site development that involves different census tracts that would score differently on the Opportunity Index, that applicant may request a staff determination prior to application submission in order to ascertain how staff will apply the rule and ultimately award points. Similarly, an applicant proposing a combination of rehabilitation and adaptive reuse may request a staff determination as to how to classify the activity. Applicants should familiarize themselves with §11.1(k) of the QAP. The determination process may also be used as it relates to Undesirable Site Features and Neighborhood Risk Factors.

#### Appeals

**For 9% Applications**, an Applicant or Development Owner may appeal decisions made by the Department pursuant to Tex. Gov't Code §2306.0321 and §2306.6715 and the process identified 10 TAC §11.902. Matters that can be appealed are described in the Rule. An Applicant or Development Owner may not appeal a decision made regarding an Application filed by or an issue related to another Applicant or Development Owner.

Appeals must be filed in writing not later than seven (7) calendar days after the date the Department publishes the results of any stage of the Application evaluation or otherwise notifies the Applicant or Development Owner of a decision subject to appeal. The appeal must be signed by the person designated to act on behalf of the Applicant or an attorney that represents the Applicant. The Applicant must specifically identify the grounds for appeal, based on the original Application and additional documentation filed as a result of the Deficiency process. Appeals may not be used to introduce new information or documents that were not available prior to Application submission.

The Executive Director may respond in writing not later than fourteen (14) calendar days after the date of actual receipt of the appeal by the Department. If the Applicant is not satisfied with the Executive Director's response to the appeal or the Executive Director does not respond, the Applicant may appeal directly in writing to the Board.

An appeal filed with the Board must be received by Department staff not more than seven (7) days after a response from the Executive Director and at least seven (7) days prior to the applicable Board meeting or if the period for an Executive Director response has elapsed the appeal can be heard by the Board if filed at least three (3) days prior to the applicable meeting.

Board review of an Application related appeal will be based on the original Application. A witness in an appeal may not present or refer to any document, instrument, or writing not already contained within the Application. The decision of the Board regarding an appeal is the final decision of the Department.

**For 4%, Tax-Exempt Bond and Direct Loan only Applications,** an Applicant or Development Owner may appeal decisions made by the Department pursuant to 10 TAC §1.7, as applicable. Matters that can be appealed are described in the Rule.

Applicants must file a written Appeal of a staff decision with the Executive Director not later than the seventh calendar day after notice has been provided to the Appealing Party of the staff decision. Posting of materials or logs on the Department's website is considered "notice". The written appeal must specifically identify the grounds for the Appeal.

The Executive Director will respond in writing not later than the fourteenth day after the date of receipt of the Appeal. If the Applicant is not satisfied with the Executive Director's response, they may appeal in writing directly to the Board within seven days after the date of the Executive Director's response. The Appeal must be received by the Department at least fourteen days prior to the next scheduled Board meeting. Appeals received

after the fourteenth calendar day prior to the Board meeting will generally be scheduled at the next subsequent Board meeting.

If the Applicant receives additional information after the Executive Director has denied the Appeal, but prior to the posting of the Appeal for Board consideration, the new information must be provided to the Executive Director for further consideration or the Board will not consider it. New information will cause the appeal deadlines to begin again.

The Board will hear public comment on the Appeal under its Public Comment Procedures in 10 TAC §1.10. While public comment will be heard, persons making public comment are not parties to the Appeal and no rights accrue to them as a result of the Appeal process.

Applicable appeals not submitted in accordance with 10 TAC §1.7 will not be considered, unless the Executive Director or Board, in the exercise of its discretion, determines there is good cause to consider the appeal.

All written appeals should be submitted to the Multifamily Programs Director and the Administrator of the applicable program. Appeals may be uploaded to the ServU file for the Application, in all instances the Applicant must email notification of the Appeal to staff as follows in order for it to be considered received:

For all Applications, Cody Campbell at <a href="mailto:cody.campbell@tdhca.state.tx.us">cody.campbell@tdhca.state.tx.us</a>

- and -

For Competitive 9% HTC Applications, Colin Nickells at <u>colin.nickells@tdhca.state.tx.us</u>; For 4% HTC/Bond Applications, Teresa Morales at <u>teresa.morales@tdhca.state.tx.us</u>; For Multifamily Direct Loan Applications, Charlotte Flickinger at <u>charlotte.flickinger@tdhca.state.tx.us</u>.

#### **Public Access to Applications**

The Department will allow the public to view any pre-applications or Applications that have been submitted to the Department in an electronic format. These electronic versions should be available within approximately two weeks of the close of the Application Acceptance Period on the Department's website at <a href="http://www.tdhca.state.tx.us/multifamily/housing-tax-credits-9pct/">http://www.tdhca.state.tx.us/multifamily/housing-tax-credits-9pct/</a> for competitive (9%) Applications and at <a href="http://www.tdhca.state.tx.us/multifamily/housing-tax-credits-4pct/index.htm">http://www.tdhca.state.tx.us/multifamily/housing-tax-credits-9pct/</a> for competitive (9%) Applications and at <a href="http://www.tdhca.state.tx.us/multifamily/housing-tax-credits-4pct/index.htm">http://www.tdhca.state.tx.us/multifamily/housing-tax-credits-9pct/</a> for competitive (9%) Applications and at <a href="http://www.tdhca.state.tx.us/multifamily/housing-tax-credits-4pct/index.htm">http://www.tdhca.state.tx.us/multifamily/housing-tax-credits-9pct/</a> for competitive (9%) Applications. An Applicant may request, via an open records request, a paper copy between the hours of 8:00 a.m. and 5:00 p.m. (Austin local time) Monday through Friday. There may be an associated cost with requesting this information.

#### Applicable Rules and Reference Materials

2022 SITE DEMOGRAPHIC CHARACTERISTICS REPORT

2022 Multifamily Housing Revenue Bond Rule (10 TAC Chapter 12)2022 Multifamily Direct Loan Rule (10 TAC Chapter 13)2022 Post Award and Asset Management Requirements (10 TAC Chapter 10 Subchapter E)

2022 QUALIFIED ALLOCATION PLAN (10 TAC Chapter 11)

**TEXAS GOVERNMENT CODE CHAPTER 2306** 

INTERNAL REVENUE CODE SECTION 42

**TEXAS GOVERNMENT CODE CHAPTER 1372** 

NOTICES OF FUNDING AVAILABILITY (NOFA)

## 

# PULLED FROM THE AGENDA

# 

#### **BOARD ACTION REQUEST**

#### TEXAS HOMEOWNERSHIP ASSISTANCE FUND DIVISION

#### **DECEMBER 9, 2021**

Presentation, discussion, and possible action on delegation of authority to the Department's Executive Director or designee to make up to \$8,500,000 in awards to eligible organizations to provide outreach and application intake assistance for the Homeowner Assistance Fund

#### **RECOMMENDED ACTION**

**WHEREAS**, on March 11, 2021, the President of the United States signed the American Rescue Plan Act, which includes the Homeowner Assistance Fund (HAF), into law;

**WHEREAS**, the State of Texas will receive \$842,214,006 from the HAF, and the Texas Department of Housing and Community Affairs (the Department) has been designated as the entity to administer the HAF for the state;

**WHEREAS**, the U.S. Department of the Treasury (Treasury) is administering HAF, and published Homeowner Assistance Fund Guidance on April 14, 2021, and on August 2, 2021 (the HAF Guidance), which required the Department to submit to Treasury a HAF Plan;

WHEREAS, Treasury has stated that the purpose of the HAF is to prevent mortgage delinquencies and defaults, foreclosures, loss of utilities or home energy services, and displacement of homeowners experiencing financial hardship due to COVID-19. Funds from HAF may be used for assistance with mortgage payments, homeowner's insurance, utility payments, and other specified purposes;

WHEREAS, the Department, in accordance with Treasury, will use the funding to address the needs of financially distressed homeowners in the State of Texas. In order to effectively reach and serve eligible homeowners throughout the state, including those in more rural areas and in areas with concentrations of non-traditional mortgage loans, the Department will contract with organizations to serve as intake centers (Eligible Organizations) to provide outreach and application assistance to homeowners for the HAF program; and

WHEREAS, the Board wishes to authorize the Executive Director or designee to make up to \$8,500,000 in awards to Eligible Organizations to provide outreach and application intake assistance for the Homeowner Assistance Fund, subject to a satisfactory Previous Participation Review and conditioned on an acceptable recommendation or a recommendation with conditions by the Executive Award Review and Advisory Committee (EARAC) being confirmed prior to execution, and conditioned on subsequent report of such contracts to the Board;

#### NOW, therefore, it is hereby

**RESOLVED**, that the Executive Director or designee is hereby authorized, empowered, and directed, for and on behalf of this Board, to make up to \$8,500,000 in awards to Eligible Organizations to provide outreach and application intake assistance for the Homeowner Assistance Fund, subject to a satisfactory Previous Participation Review and conditioned on an acceptable recommendation or a recommendation with conditions by the Executive Award Review and Advisory Committee (EARAC) being confirmed prior to execution, and conditioned on subsequent report of such contracts to the Board.

#### BACKGROUND

President Biden signed the American Rescue Plan Act into law on March 11, 2021, which will provide Texas with \$842,214,006 in HAF funds that must be expended by September 30, 2026. On April 14, 2021, and August 2, 2021, Treasury published HAF Guidance, setting forth the purpose of the HAF, defining Qualified Expenses, Eligible Homeowners, and targeting requirements for funds received.

The Department intends to identify potentially Eligible Organizations (Applicants) to conduct direct outreach and provide application intake assistance for the HAF and invite them to submit an Application. The Department will utilize Eligible Organizations with established community ties to provide homeowners with the grant services and must meet the minimum requirements as shown below.

#### Minimum Requirements for Eligible Organizations:

- Nonprofit entities that have a 501c (3) tax exemption notice from the IRS;
- Have relevant experience with Application Intake and Community Outreach services;
- Applicants must demonstrate significant experience providing Application Intake and Community Outreach services to a diverse population, especially low-income households and households with young children;
- If subject to the Federal Single Audit Act, Applicants must have their most recent two years uploaded to the Federal Audit Clearinghouse. If subject only to the State Single Audit Act, the Applicant must submit the two most recent years audit to the Department. If subject to neither the Federal nor the State Single Audit Act, the Applicant must submit audited financials, or financial statements prepared by a CPA;
- Must demonstrate that they have the staffing and resources to provide the required Application Intake and Community Outreach services, or provide a capacity building plan to accommodate the required capacity, as further detailed in the Contract;
- Must have or create a Language Access Plan to assist homeowners in English, Spanish, and any appropriate language, based on the needs of the service area; and
- The facilities used for Application Intake and Community Outreach services must be accessible and usable by individuals with disabilities, and reasonable accommodations must be provided for persons with disabilities.

#### Primary Audience

The applicant will target Homeowners who:

- Own and occupy their home in Texas as their primary residence;
- Meet program requirements around household income;
- Have experienced a Qualified Financial Hardship after January 21, 2020, such as lost income or increased expenses due to the pandemic;
- Have a household income at or below 100% Area Median Income (AMI) or as otherwise identified in the Contract;
- Can submit a copy of a mortgage statement, property tax statement, property insurance statement, and/or HOA/condo fee statement showing that they are behind on their payments; and
- Provide all required information and documents in the household application.

#### Anticipated Contract Type

The Department expects to negotiate, on a contract-by-contract basis, a contract with Eligible Organizations that will include (1) a capacity building budget, (2) a marketing and outreach budget, and (3) a fixed fee for the service of assisting eligible homeowners in completing and submitting their HAF applications through the intake center. Contracts are expected to have an initial term of approximately 18 months, with the ability to extend, based upon performance and need. The maximum total value of Contracts to be awarded is \$8,500,000, which amount is allotted in the HAF Budget.

#### Texas HAF Program Update and Up to Two Pilot Awards

The Texas Homeowner Assistance Fund Program (TXHAF) will assist eligible Texas homeowners who have fallen behind on their mortgage payments due to the pandemic. TXHAF is being funded under the American Rescue Plan Act of 2021.

This program is currently under development and is not yet open to the public for applications. A limited Pilot phase was recently opened for customers of the participating loan servicer, HomeLoanServ, through which delinquent mortgage loans will be reinstated (brought current) or modified to reduce the monthly mortgage loan payments to a more affordable level. An additional pilot will be undertaken in Hidalgo County to assist homeowners with delinquent property charges (property taxes, HOA and condo fees and liens, and insurance). The statewide program is expected to launch in early 2022. The full program will launch once TDHCA receives approval on its proposed plan from the U.S. Treasury Department, and following the Pilot phase.

The draft program summary (below) is under review and subject to approval by U.S. Treasury. The Department expects to make revisions to the proposed plan based on Treasury feedback.

#### Homeowner Eligibility

Once the program launches, Texas homeowners may be eligible for assistance under TXHAF if they meet all of the following:

- Have fallen behind on one or more payments: mortgage, property tax, property insurance;
- Have household income at or below 100% AMI (or as described in the Contract);

- Own and occupy their home in Texas as their primary residence;
- Household experienced a qualified financial hardship after January 21, 2020, such as lost income or increased expenses due to the pandemic; and
- Additional program requirements will apply.

#### Mortgage Reinstatement Program

- Will provide assistance to eligible Texas homeowners with qualified hardships to catch up on mortgage payments, including eligible amounts advanced by the mortgage servicer.
- Maximum assistance of \$40,000 per household.

#### Property Charge Default Program

- Will provide assistance to eligible Texas homeowners with qualified hardships to catch up on property tax, property insurance and HOA or condo association fees and liens for past due fees.
- Maximum assistance of \$25,000 per household.

#### Application Process – What to Expect When the Full Program Launches

- Homeowners will submit applications through an online portal.
- Resources will be available to assist homeowners with completing their applications.
- Once a homeowner's application is approved, payment is sent directly to the mortgage servicer or property charge payee (tax authority, insurance company, or HOA).

#### **TXHAF Pilot Program**

HAF guidance published by Treasury encourages HAF grantees to use initial payments to create or fund pilot programs to serve targeted populations, and to focus on programs that are most likely to deliver resources most quickly to targeted populations, such as mortgage reinstatement programs. In addition, Treasury encourages HAF grantees to prioritize assistance to homeowners who have FHA, VA, or USDA-RD mortgages and homeowners who have mortgages made with the proceeds of MRBs or other mortgage programs that target low- and moderate-income borrowers.

The Department is therefore implementing an initial pilot program, TXHAF, to provide a mortgage workout / reinstatement loan program for borrowers. The Pilot Phase of TXHAF will provide up to \$40,000 per household for eligible homeowners to catch up on late mortgage payments, and in certain cases, to modify loan terms to reduce the homeowner's monthly payment to a more affordable level. The pilot phase of TXHAF is expected to begin taking applications on December 6, 2021. The initial pilot phase of TXHAF is only open to homeowners with loans serviced by HomeLoanServ (a dba of Idaho Housing and Finance Association).

In early 2022, a second Pilot Phase will launch in Hidalgo County to assist homeowners with delinquent property charges (property taxes, HOA and condo fees and liens, and insurance). This pilot phase is expected to include at least one Eligible Organization serving as an intake center to assist homeowners with their applications.

#### Eligibility for the TXHAF Pilot

- Texas homeowners may be eligible for assistance under the TXHAF pilot phase if they meet all of the following criteria:
- Have a mortgage serviced by HomeLoanServe, or reside in Hidalgo County and have delinquent property charges;
- Own and occupy their home in Texas as their primary residence;
- Have fallen behind on their mortgage payments;
- Have a household income at or below 100% AMI or as otherwise identified in the Contract; and
- Have experienced a Qualified Financial Hardship after January 21, 2020, such as lost income or increased expenses due to the pandemic

#### Performance Metrics

Treasury guidance requires HAF grantees to establish goals and benchmarks, by program and by target population. These goals must identify how the state will address homeowner needs identified in their HAF Plan. Performance Goals must be disaggregated by key characteristics such as mortgage type, racial and ethnic demographics, and/or geographic area (including rural communities). Treasury further requires that states include a goal focused on reducing mortgage delinquency among targeted populations. These metrics are being developed and are included in the draft HAF Plan that was submitted to Treasury and is under review.